

OTP's Hinchman: Selling spectrum space means more jobs.

VOL. 30 NO. 11 NOVEMBER 1971


What's new with DVMs?

Data terminals course— CRTs, TTYs & touch-tones

Plus, the regular Data Communications section

Liquid crystal readouts in your DVM? Not yet, but soon.

THE ELECTRONIC ENGINEER



A-B breakthrough will change your thinking about photo resistors.

Allen-Bradley's unique electroding process gives new material and surface topography improvements. And superior photodetector response and speed. It means a whole new generation of miniaturized cadmium sulfide and cadmium sulfoselenide photodetectors for hybrid applications. Custom styles to fit your needs. Chips. Bars. Arrays. And leaded devices for circuit board applications. Temperature limit 85°C. Response as fast as 10 milliseconds at 10 footcandles. Three spectral sensitivities. Standards available as PHOTOCHIPS, multi-cell PHOTO-CHIP ARRAYS or single-channel PHOTOBAR detectors, and PHOTO-


Circle Reader Service #2

CHIPS in TO-18 metal or TO-98 plastic packages. All with traditional A-B quality and service. Large-area custom devices are our specialty. Request Publication 5910. Write: Allen-Bradley Electronics Division, 1201 South Second Street, Milwaukee, WI 53204. Export: Bloomfield, N.J. 07003. Canada: Galt, Ontario.



NEW DIMENSION ELECTRONICS





THEY said we couldn't produce a high quality, low cost switch in Pasadena. But there are ways, gentlemen. There are ways.

We didn't go to some far off land to produce our new Series 29000 thumbwheel switch.We're building them right here in Pasadena. Quality with

a low price tag. And frankly, it took a little clever tooling. But we did it.

The Series 29000 is of modular construction with each switch-group locked together with a snap-on stainless steel strap. Codes available are: BCD. BCO (10 position with stops). BCD plus complement. Single pole decimal. Single pole, double throw, repeating, plus many more.

Each module is only 0.350" wide and 1.21" high, thereby making them miniature enough to save a lot of room when you replace those old rotary switches. You won't have to worry about dust or oil spray

> either. The switching compartment is sufficiently sealed against those things.

If you add up all the features of this new little switch and then compare prices, you'll be pleased and proud of what can be done in little old Pasadena. Write for our data sheet.

THE DIGITRAN COMPANY

A Division of Becton, Dickinson and Co. B-D

855 South Arroyo Parkway, Pasadena, California 91105 Phone: (213) 449-3110, TWX 910-588-3794

Circle Reader Service #1

Can you imagine what the signal source of the future will be like?

Will it have excellent frequency accuracy and stability? Better amplitude characteristics?

Systems capability with inexpensive interfacing and software you can handle yourself?

And how about a reasonable price tag?

Well, the new Hewlett Packard 3320A and 3320B Frequency Synthesizers give you all this-plus a lot more!

Both instruments give you frequency accuracy and stability measured in a few parts per million per year. That's a thousand times better than any RC oscillator.

They both give you the signal purity of a good RC oscillator – a new feature for a frequency synthesizer.

The 3320B offers you amplitude accuracy, resolution and frequency response measured in a few hundredths dB over a 100-dB attenuation range. So it is both a frequency standard and a very precise level generator.

The 3320A and 3320B have optional remote control and the 3320B can even be controlled directly from most tape readers or card readers (like the new HP 3260A Marked Card Programmer).

And to top it off, the 3320 has the widest frequency range of any test oscillator, programmable oscillator or

low cost frequency synthesizer on today's market, 0.01 Hz to 13 MHz.

How about the price tag?

The 3320A, priced at \$1900, and the 3320B at \$2400 give you two great buys in signal sources-both today and in the future.

We call the 3320 "the new price/performance benchmark for precision signal sources." *Electronics* magazine called it a "pacesetter." You'll call it "a steal."


For further information on the 3320A/B, contact your local HP field engineer. Or write Hewlett-Packard, Palo Alto, California 94304. In Europe: 1217 Meyrin-Geneva, Switzerland.



091/18

…at \$1900, It's a Steal!





November 1971 Vol. 30 No. 11

Cover: top left. Has "uncertainty concerning the use of radio spectrum and the possibility of harmful radio interference" been a major cause of the loss of "millions of dollars and untold number of jobs"? The Assistant Director of the White House's Office of Telecommunications Policy, Walter R. Hinchman, thinks so and you can read his provocative guest editorial on p. DC-3.
 Bottom right. One of six types available from RCA on a sampling basis, this reflective liquid crystal readout may eventually show up in your DVM. Both reflective and transmissive readouts, priced now between \$25.00 and \$50.00 for engineering samples, will have to drop, however, to 50¢ a digit (for large quantities) to capture the DVM market. For the story on these readouts, see p. 10; and for our special report (with specifying tables) on DVMs, see p. 31. (Photo courtesy RCA Solid State Div.)

7 Editorial	DC-3 Data Communications	68 Microworld New Products
10 Up to Date	Editorial	70 New Products
25 Welcome	DC-4 Data Communications	80 Literature
26 Preview	News	86 Samples
31 Lab	57 IC Ideas	87 Advertising Index
40 Speak Up	63 New Product Features	88 International Corner
DC-1 Data Communications	66 Lab New Products	
De L Data communications		

28 1971 FJCC

Instead of heading directly for the 'blackjack' tables, some visitors to Las Vegas this month will be looking at the latest in mainframes, peripherals, software, etc. This year's Fall Joint Computer Conference in Nevada presents papers, panels, and "Computers and the Quality of Life."

31 DVMS REVISITED By Stephen A. Thompson

Since we last looked at digital voltmeters in 1969, four more manufacturers and 38% more models have joined the fray. In most cases, this means more DVM for less money. For the complete story on 3, 4, and 5 & 6 digit models as to ranges, features, performance and price, check this.

DC-1 DATA COMMUNICATIONS following page 40

Events in this vital area have been happening so swiftly and are of such importance that we had to make this section a monthly feature. This month, we have Part 4 of the Data Terminals course, W. Hinchman of OTP on spectrum use, and a new area—Data Communications News.

DC-3 A SPECTRUM MARKETPLACE? By Walter R. Hinchman

The Asst. Director of Pres. Nixon's Office of Telecommunications Policy on the spectrum.

DC-7 DATA TERMINALS COURSE—PART 4

Having presented the basics of data transmission, the innards of a terminal, and then the system itself, we now discuss the most common forms of data terminals: teletypewriters, the old reliable; alphanumeric CRTs for sophisticated applications; and touch-tones, familiar to all.

- Introduction By Arthur J. Boyle, The Electronic Engineer
- Teletypewriter terminals By J. Lee Wakefield, Teletype Corp.
- Alphanumeric CRT terminals By Troy S. Adcox, Bunker-Ramo Corp.
- The touch-tone terminal audio response system By Joel Naive, Wavetek Data Communications

57 IC IDEAS

- Multivator covers I Hz to I MHz By R. Scarpulla, Excellon Industries
- Latch circuit provides noise immunity By S. R. Martin, Teletype Corp.
- Polarity inverter uses a dc voltage By Curtis Sewell, Lawrence Livermore Lab.
 - Pulse differentation with DTL By Norton Markin, Elta Electronics Industries, Ltd.

KEPCO TALKS POWER SUPPLY TECHNOLOGY:

How to switch loads on your power supply!

Load switching sounds as if it ought to be elementary, yet it is fraught with opportunities for error.

The problem is, we're very "voltage" oriented.




FIGURE A: THIS IS THE WAY WE EXPECT TO SWITCH-OFF A LOAD FROM AN ELECTRIC SOURCE.




FIGURE B: THIS WAY LOOKS TO BE SOMEHOW "WRONG," YET IT ACCOMPLISHES THE SAME FUNCTION OF REMOVING THE EXCITATION FROM A LOAD.

> When you're dealing with voltage stabilized sources like the Kepco "PAT" voltage modules, Figure A is quite correct, but it's all wrong if your source is a current stabilized model like the Kepco CCP.

> With the PAT voltage stabilizer, a load is manifested as a current drain, and the proper way to switch out the load is to use a series switch to open circuit the current. For the CCP current stabilizer, the load manifests itself as a compliance voltage so by complementary logic the proper way to switch out the load is to use a parallel switch to short circuit the voltage.

> A voltage stabilizer is idle into an open circuit; a current stabilizer idles into a short circuit.


> Get it wrong and you've got problems. If the voltage stabilizer is shorted or the current stabilizer open-circuited-each will rely on a limiting circuit to avoid an unbounded response-but you'll see all sorts of undesirable transient effects as the sources seek to protect themselves. An open-circuited current stabilizer, for example, rises to a high bounding voltage just waiting to zap the next load you connect Use the circuit of Figure B and the switching is clean and transient free.

> Kepco makes many fine voltage and current stabilizers just right to energize your circuits. We've got OEM modules, rack-types and lab/bench styles. For more information, use the reader service number or write:



Dept. EF-19

KEPCO, INC. • 131-38 SANFORD AVENUE • FLUSHING, N.Y. 11352 (212) 461-7000 • TWX #710-582-2631



November 1971 Vol. 30 No. 11

K. Robert Brink Publishing Vice President
Neil RegeimbalWashington News Bureau
George Baker
Phaue FeathersonArtist
Andrew Mittelbrunn Chilton Art Director
Mae Moyer Editorial Reader Service
Lynda Rothstein Editorial Assistant
Shawn L. WaltersEditorial Assistant
Anne Axe Editorial Assistant
Dr. O. M. Salati Consultant
Deborah P. Wilkins Assistant Editor
John McNicholNew Directions Editor
Arthur J. BoyleTechnical Editor
Stephen A. ThompsonWestern Editor L. A.
Sheldon EdelmanWestern Editor S. F.
Smedley B. Ruth Associate Editor
John E. Hickey, Jr Managing Editor
Alberto SocolovskyEditor
Bernard M. GittelmanPublisher

Executive and Editorial Offices Bala-Cynwyd, Pa 19004 One Decker Square, I Tel. (215) SH 8-2000

Address Mail to: 56th & Chestnut Sts., Philadelphia, Pa. 19139

Western Offices: Stephen A. Thompson 3727 W. 6th St., #202, Los Angeles, Calif. 90005 Tel. (213) DU 7-1271

Sheldon Z. Edelman 199 First St. Rm. 335. Los Altos, Calif. 94022 Tel (415) 941-6655

Chilton Officers & Directors: R. E. McKenna, President; J. Kofron, C. W. Hevner, Sr. Vice Presidents: W. A. Barbour, R. H. Groves, K. Robert Brink, Publishing Vice Presidents: James Miades, Treasur-er: R. C. Sorlien, Secretary: T. J. Casper, S. H. Collmann, J. P. Kushnerick, R. O. Nelson, E. C. Beaudet, W. A. Phair, D. Acton, D. P. Jones.

Monthly publication of Chilton Company, Chestnut & 56th Sts., Phila., Pa. 19139. (Area Code 215) SHerwood 8-2000. Controlled circulation postage paid at Philadelphia, Pa. \$1 a copy. Subscrip-tion rates U. S. and U. S. Possessions: 1 yr. \$12.00; 2 yrs. \$20.00. Canada 1 year \$14.00; 2 yrs. \$25.00. All other countries 1 yr. \$20.00; 2 yrs. \$35.00. °C hilton Company 1971. Title Reg. U.S. Patent Office. Reproduction or reprinting prohibited except by written authorization. Microfilm reproductions of **The Electronic Engineer** and its predecessors, **Electronic Industries** and **Tele-Tech**, may be obtained from University Microfilms, 313 N. First St., Ann Arbor, Mich.

The Chilton Electronics and Instrumentation Group The Electronic Engineer Instruments and Control Systems Instrument & Apparatus News Medical Electronic News Electronic Components News Chilton 🚺 🝻 💷 🗛

Low-cost limit control for OEM's. With a circuit breaker.

With a circuit breaker?

A Heinemann relay-trip circuit breaker. With this one economical device, you can take a signal from any low-voltage sensor and, at a preselected level, switch off a massive current load. As much as 100 amp, to be precise.

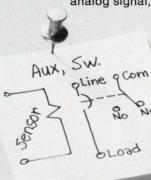
There is no end to the uses you can find for this simple little control device.

It will work with pressure sensors, voltmeters, ammeters, tachometers, pH sensors, what have you.

For alarm or other purposes, we can include auxiliary switch contacts right inside the breaker. When the circuit

changes state, you can turn on a light, ring a bell, or start another operation.

If you want the security of precision fault protection, as well as the relay-trip action, get our Dual-Control breaker (JA or AM Series). It monitors the critical analog signal, or signals, basic



to the operation, and keeps tabs on the electrical integrity of your equipment at the same time. Whichever design you choose,

you can get a lot of functional

value for the price of a circuit breaker. Like to find out more? Send for our

Engineering Guide, and we'll include a copy of Bulletin 3352 on Dual-Control breakers. Free, of course. Heinemann Electric Company, 2806 Brunswick Pike,

Trenton, N.J. 08602. Or Heinemann Electric (Europe) GmbH, 4 Düsseldorf, Jägerhofstrasse 29, Germany.

HEINEMANN

5066

New line of solid-state devices will broaden your choice of microwave sources and amplifiers

Are you ready to make the design jump from tubes to solid-state in your low-power microwave applications? Sperry Electronic Tube Division is ready to help you.

We've recently acquired the microwave solid-state ca-

pability of a sister division, and we're melding that with our own field proved knowledge of microwave systems requirements. Working from that base, company-funded R&D will soon be bringing you a whole generation of solid-state devices.

In the very near future, you can expect both fixed frequency and voltage-controlled transferred electron (Gunn effect) oscillators and a new breed of IMPATT oscillators. A little later, you'll see transferred electron amplifiers, IMPATT amplifiers and a full line of TRAPATT devices. Our R&D efforts will continue in silicon and GaAs technology and other aspects of microwave solid-state.

We'd like to keep you abreast

of what's happening in solid-state at Sperry. How about filling in the coupon above, so that we can add you to our mailing list. We'll update you regularly. While you're at it, jot down the details of your thorniest application problem. Maybe we can aim our R&D efforts directly at you. Sperry Electronic Tube Division, Gainesville, Florida 32601.





		R
Y		
8		
Add my name to ye	our solid-state mailing list. etails of an application problem. Let me kn	ow
I'm attaching the de	our solid-state mailing list. etails of an application problem. Let me kn	ow
 Add my name to ye I'm attaching the dewine the you think about the dewine the second sec	our solid-state mailing list. etails of an application problem. Let me kn out a solution.	ow

A nontechnical development of extraordinary technical significance

Last month, the economic leaders of ten industrial countries* gathered in Washington to discuss, in nonelectronic terms such as liquidity, gold standard, special drawing rights, and Bretton Woods, several economic developments which undoubtedly will have momentous significance for electronic engineers.

Tool and die makers in Cincinnati, airframe builders in Seattle, computer men in Poughkeepsie, even unemployed engineers in California, all held their breath during the talks of the International Monetary Fund (IMF). Is it any wonder, then, that electronic engineers should, too? Not only should they; it's a must. Does it sound unusual for an electronics magazine to advise electronic engineers to be concerned with international economic policy? Far from it. If you value your job, you should be concerned.

If we were able to ignore such developments in the past, it was only because the electronics industry didn't depend on them for its growth. It could barely keep up with the growth of defense spending, its major customer for almost two decades. In those days we could turn inward and pay attention exclusively to technological developments so as to insure ourselves of a job.

For example, how many of us can trace both our jobs and advancement to the discovery of the transistor? The semiconductor industry alone employed roughly 200,000 persons in 1970, of which we estimate about 3,000 to be electronic engineers. What is more important, semiconductor components have *created* jobs, since none of the solid-state equipment that exists today, from transistor radios to minicomputers, would have been possible without transistors and ICs.

Let us estimate what effect the IMF talks now in progress in Washington may have on jobs. The graph on this page shows that American manufacturers sold about \$5 billion worth of hardware for computers and peripherals in 1970. If the talks have the outcome expected by the United States, these sales could increase at close to 13% per year to almost \$9 billion by 1975. Already, the computer industry employs over 20,000 electronic engineers; if this prediction comes true—and its outcome is largely dependent on how the IMF agrees to relate the dollar to other foreign currencies—the increased activity in the computer field could provide additional jobs for 6 to 9 thousand electronic engineers.

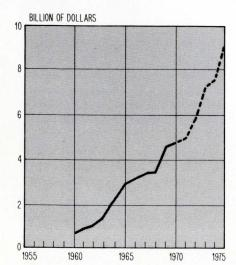
If this argument still isn't enough to interest you in the relationship between international economics and electronics, remember that there actually is no choice. A failure of the IMF talks could mean disaster not only to us in the electronics field, and to the tool and die maker in Cincinnati, but also to copper miners in Chile and to shoe factory workers in Italy.

We are no longer isolated from the economic forces that move the nation, let alone those that influence the whole world. No longer can we continue to be more concerned with computer-aided design, or with semiconductor models, or with bulk semiconductor effects, to the exclusion of the economic factors which shape the future of the industry. To have ignored them in the past was safe, but unnatural. To ignore them in the future will be sheer folly.

Alberto Socolovsky Editor


^aThese countries (Belgium, Canada, France, Holland, Italy, Japan, Switzerland, United Kingdom, United States, and West Germany) were the major economic powers attending the gathering of the 118-nation International Monetary Fund.

Computers & Peripherals



"ISOPLANAR ISHERE, AND IT WORKS"

For openers, a 256-bit TTL RAM that's dense as MOS but fast as bipolar. Debugged and deliverable now.



Comparison of one bit of memory in conventional bi-polar design (top) and new isoplanar technique (bottom).

There Were Times We Had Doubts.

In March, when we announced the isoplanar process, we also announced that we weren't really sure it was commercially feasible.

We had had a lot of experience in production LSI bipolar memory components and systems (last year we shipped more than 8 million bits to Illiac IV alone). So we went ahead-antsy but optimistic.

We selected a fully-decoded 256-bit RAM to prove we could produce a device of that complexity quickly, efficiently, and profitably, using the isoplanar process.

We could. And did.

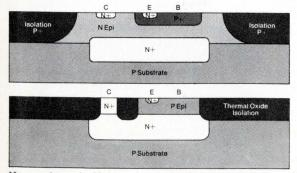
Presenting-debugged and deliverable-our new isoplanar 93410 256-bit RAM. Fast, small, dense.

As Les Hogan, our President, said : "Isoplanar is here, and it works." Beyond our expectations.

And, looking ahead, isoplanar is where it is going to happen.

Isoplanar Technology. Briefly.

The old-fashioned planar process required a large region for p+ isolation and isolation-tobase clearance. The isoplanar process shrinks



No space is required between base and collector regions and isolation in isoplanar bi-polar (bottom) compared to conventional planar bi-polar (top).

this region and fills it with thick insulating silicon oxide that needs no separation from base and collector regions.

Selective etching of silicon nitride, without harming the oxide, provides simpler masking rules and a self-aligning base. Transistor geometries are smaller and parasitic capacitance is reduced. The structures are less sensitive to defects in manufacturing (reduction of the active isolation area, for example, eliminates failures due to oxide pinholes). The surface of the chip is flat, so the traditional metal-over-oxide step problems are eliminated; metallization is simpler and more reliable.

We got smaller, denser, more reliable products with higher yield. At a low cost to our customers. Plus a reasonable profit for us. What we hoped for, we got.

Isoplanar Is Good for You.

What do you get?

- More electronics for your dollar.
- MOS density.
- · Speed of bipolar.
- Higher reliability from an essentially coplanar structure.
- Devices that are compatible with voltage and logic levels of standard ECL and TTL families.
- Wider choice of speed/power trade-offs isoplanar design uses energy more efficiently.
- Smaller chip real estate, which reduces costs no matter how you look at it.
- Low-cost advantages from our higher yields.
- Devices that are available now.

The First Isoplanar Production IC

The 93410 high-speed TTL RAM is designed for scratchpad memory, buffer, and distributed main memory application.

- Operates from 0 to 75°C.
- Three chip select lines.
- Uncommitted collector outputs.
- Chip select access time: 20 Nsec.
- Read access time : 50 Nsec.
- Power dissipation : 2 mW/bit.

The 93410 is built on a 96 x 126 mil chip. It uses conventional, high-volume, reproducible metal widths and clearances. (For comparison, our own 256-bit 93400 bipolar memory for Illiac IV occupies a 110 x 140 mil chip, has only partial decoding, and typical access time of 50 Nsec.) It is available now in sample quantities (100-up) at \$21.50 each in 16-pin ceramic DIP.

The 93410 is a superior product, per se. More important, it proves the economic feasibility

of the isoplanar process. Today, for production of low cost TTL or ECL read/write memories. Soon, hopefully, for a host of other semiconductor devices.

Tomorrow's Memories.

With the 256-bit isoplanar RAM a current reality, let's look at what isoplanar holds for tomorrow's memories.

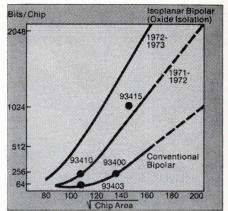
We have in the works a temperature-compensated 9500 Series ECL-compatible 256-bit RAM.

We are in the development cycle of a 1024-bit fully-decoded TTL bipolar memory chip (93415)

that's only slightly larger than our 256-bit isoplanar chip. The great potential in the isoplanar process will begin to be realized in this device. The 93415 is designed for highspeed buffer and main frame applications.

- Address access time : less than 100 Nsec.
- Chip select access time : less than 50 Nsec.
- Uncommitted collector outputs.
- Power dissipation: 0.5 mW/bit.
- 16-pin hermetic ceramic DIP package.

Both the ECL 256-bit RAM and the 1024-bit RAM will be available early in 1972.



The graph gives you some idea of where we've been and where we're going with bipolar memories and isoplanar. It indicates the feasibility of 2048 and 4096-bit read/write memories for 1973. By then we fully expect isoplanar to dominate memories in high-performance and small systems. Memory designers please note that our estimates of packing density and time scale are at least as conservative as our original announcement of the process.

Beyond Memory.

But isoplanar doesn't stop with memories.



The process, we feel, will profoundly effect the architecture of future generations of computers. Ultimately isoplanar technology will be used to fabricate together, on the same chip, combinations of logic and memory of

much greater complexity than have been considered to date. Examples are contentaddressable memories and multi-port registers. What we have learned thus far indicates that, in the long run, isoplanar will prove valuable in all complex bipolar circuits. The process will also bring about significant improvements in high-frequency low-noise transistors, diodes, linear devices, in low-cost realization of monolithic complementary MOS devices, in radiation-resistant circuits -in the universe of semiconductor devices.

For More Information.

We've put together a package of information about the isoplanar process, products and prognosis. It's available for the asking.

Fairchild makes advanced products to uniform standards throughout the world.



in the World.

UP-D-DATE

Liquid crystal displays are beginning to show

The push to get liquid crystal readouts into the market place is on. The three latest contenders for the market are on slightly different time schedules. But never-the-less, they are close to making inroads.

RCA showed liquid crystal displays at WESCON, and have been offering engineering samples. Prices for singledigit, 7-segment, transmissive types is \$25.00. Four-digit, 7-segment reflective types go for \$75.00. We also hear that RCA is willing to license other companies to make liquid crystal displays. Our front cover is an RCA liquid crystal display.

General Electric Co.'s Research and Development Center described liquid crystal display panels under development to the audience at the International Electron Devices meeting in mid-October. Their device consists of eight numerals that require a total of only 16 leads.



This liquid crystal display by G.E. is in the development stages. It requires only 16 leads for all 8 numerals.

A single lead connects all common segments and decimal points. In addition, each of the 8 characters across the display has a separate lead, so that each character can be activated independently or simultaneously. Each character is scanned electronically in sequence to learn which ones are to be activated.

Eight-digit liquid crystal displays are available in engineering quantities from North American Rockwell Microelectronics Co. (NRMEC) for \$40.00 Each digit is a seven-segment numeral with decimal, $\frac{1}{2}$ in. high and $\frac{1}{4}$ in. wide. Displays plug into a strip connector. Reflective or transmissive types both operate at 15 to 20 V.

A decision is expected shortly on marketing the displays in quantity. Quantity prices are expected to be about 50ϕ per digit, decoding extra.

Liquid crystal displays look very promising because of low power requirements and, hopefully low cost. But they, at this time do have some problems. They are slower in operation than other display types, are temperature sensitive, and require a light source of some type to be seen.

Want more information about liquid crystal displays?

For RCA, Circle Reader Service #240

For G.E., Circle Reader Service #241

For NRMEC, Circle Reader Service #242

Carrier injection boosts bipolar density.

Scientists at the Philips Research Laboratories, Eindhoven, The Netherlands, are working on a new design/processing technique for integrated circuits. The technique, called Integrated Injection Logic (I^2L), holds significant advantages for large scale integration of bipolar ICS.

Currently, most ICs include a resistor in the supply lead to the individual transistors in each cell. These resistors serve to protect the transistors from overloading. Naturally enough, the resistors eat up valuable real estate and also create heat dissipation problems.

With the Philips approach, the resistors are replaced with a diode. These diodes, when forward biased, inject charge carriers into the transistor and provide the energy for the circuit to switch. While a conventional TTL gate requires about 20 picojoules to change states, an equivalent I^2L gate switches on 1 picojoule. This reduction in energy consumption also makes the approach attractive for battery-powered circuits.

Ma Bell sounds off

Bell Labs engineers are working on a device that dials a telephone number when given spoken commands. The dialer device has integrated circuitry that converts sound waves into electrical pulses. These open and close the switches to obtain a dial tone, execute a phone number, and terminate a call.

A circular display of ten lamps, labeled with the numerals zero through nine, is used with the voice control device. The lamps light continuously in numerical order. Any voice utterance or sound that coincides with a lighted numeral activates that number. Speaking the numbers "one," "three," and "five" (or any other sound) as the corresponding numerals light up enables the device to store all of the digits in a telephone number in its memory.



Handicapped people will now be able to use the telephone thanks to a new phone that may be dialed by sound.

As a sound is made, the corresponding lamps remain lighted slightly longer in the display. This indicates registration of the numbers in the device's memory. The memory transmits stored digits to telephone dialing circuitry on special command.

After it is dialed, a telephone number remains in the memory and may be reused any time the dialing command is given. But, dialing a new number erases the old one. This technology should find many future uses in control-type applications.

Whiskers are out.

The new military standard for 1.5 watt power zeners is Unitrode's double pin bonded design.

The 1N4461-89 series from Unitrode is available off-the-shelf as JAN and JANTX zeners to MIL-S-19500/406 in most voltages from 6.8V to 100V. They offer greater reliability and improved electrical characteristics

at no more cost than conventional 1watt whisker-type metal can zeners. The reliability of the double pin design is

further increased by bonding the silicon chip TERMINAL PINS directly between terminal pins and then DIRECTLY TO SILICON fusing a hard glass sleeve to the exposed silicon surface and pins.

This results in a voidless, monolithic structure with exceptional zener stability. Surge capabilities are 5 times greater than the 1N3016B

series. Zener impedances are improved and reverse currents are two orders of magnitude lower. The point is, now you can switch from whisker-

type to double slug design without shaving your standards. For fast action, call Sales Engineering collect at (617) 926-0404, Unitrode Corporation, Dept.**11D**, 580 Pleasant Street, Watertown, Mass. 02172.



UP-TO-DATE

Solid state sales way off . . . According to recent Electronic Industries Association data, U.S. factory sales of solid state industry products during the first six months of 1971 totaled 1.4 billion units valued at \$557.4 million, off 21.4% and 16.2%, respectively, from unit and dollar sales during the same period last year.

Running to stay even... Semiconductors claimed only a small share of the 19 billion non-IBM bits sold in 1970. Intel's marketing manager, Mike Markkula, contrasts this with the 5-10% share of a 25 billion-bit market semis will capture in 1971, at about 1¢/bit. Semiconductor memory manufacturers will divide about \$12-25 million, but since 1971 prices are only half of 1970 prices, constant cash flow will require doubling sales.

Put something back . . . Xerox Corp. has a program whereby employees take time off to individually contribute to social welfare projects. Under set guidelines it's possible for company employees in the U.S. to take up to a year's leave with full pay to pursue a self-selected project that may "put something back into society." Applicants may be any one who has worked for Xerox for a least three years. A seven-member employee evaluation committee will select those to be granted leaves.

Computer, catch that crook!...Collins Radio Co. was awarded a contract by the state of Iowa to supply a communications oriented computer system for use in a statewide data network. The system, known as TRACIS (Traffic Records And Criminal justice Information System) will integrate vital information in a single data bank.

Another one bites the dust ... General Electric recently became the fourth large company in 2 years to drop its integrated circuit operation. Following the precedent set by Sylvania, Philco-Ford and United Aircraft (Unisem), GE announced it does not see sufficient returns to justify the large investments required to become a force in the IC business. GE officials stressed that the decision concerns the Integrated Circuit Products Department only and will not affect the other GE semiconductor and component departments. About 520 employees are expected to be affected by the shut-down.

Filling the printer gap . . . Printer Technology, of Woburn, Mass., has been founded on the conviction that there is a definite gap in the computer printer field. Their Printec-100 uses a helical print wheel with three complete character sets instead of the conventional single set. The result is a \$1700 (in OEM quantities) printer that gives you full characters (not a dot matrix pattern) and a 100 character/ second print rate.

Circle Reader Service #243

Japanese exports to triple . . . Japanese electronic exports will increase from \$2 billion in 1970 to \$6 billion in 1980, according to a recent SRI report. Industrial and telecommunications exports will replace consumer electronics products in the number one spot. Likewise, opportunities for outside suppliers will mushroom because the internal market growth of the Japanese economy will create an import market growing by more than 15% annually.

A cadet network ... Cadets at the U.S. Military Academy are now learning computer fundamentals, thanks to a data communications network with 65 General Electric "Terminet" teleprinters. After first-year students complete a 45-hour course, they can use the system to solve problems they encounter in advanced engineering and sciences classes.

Bits of information ... Zenith Radio Corp. was presented the 1971 IR-100 award for its M-40R laser light modulator ... Avco Electronics Div. has received a USAF Aeronautical Systems Division contract by which a downed airman can communicate his position to search and rescue teams, from any point on the globe.

Du Pont's "Freon" 116 is finding applications in high and low voltage gas filled power transformers, as a dielectric in radar transmitters and antennas, high energy particle counters, and in underground high voltage power cables

... Union Carbide has grown a sapphire which weighs 28,000 carats ... Our friends at Integrated Circuit Engineering Corp. report that they are still alive and well with business prospects increasing.

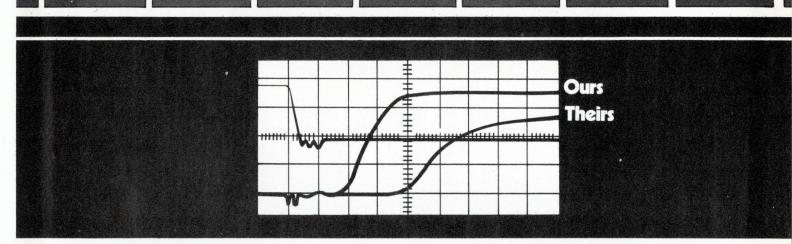
Epoxy Technology, Inc. have completed a test and evaluation program which is said to show that electrically-conductive epoxies are superior as a low-cost method for mounting semiconductor chips ... **Dumont Electron Tubes Div.** of Fairchild Camera and Instrument Corp. has produced substantial improvement in the luminous and infrared sensitivities of the S-1 photoemissive cathode.

Metrologic Instruments, Inc. warned that the construction of a 10-W CO₂ laser described in a *Scientific Ameri*can article could create extreme physical health hazards

... Cambridge Research and Development Corp. Group has applied for patent protection for a new electronic method to speed up or slow down recorded speech without distorting tone and pitch ... Corning's glass memory modules are being used in photocomposition typesetting machine made by Star Parts Co.

Codex Corp. recently announced a major contract for high-speed modems. Expected to approach \$500,000, the contract is with Forsvarets Matierverk, the material administration of the Swedish government.

If you build displays, here's a quick message from Solitron.



About 200 nanoseconds guicker than our competition, in fact

The Solitron UC 7541 character generator has been designed to give the ultimate in performance. Each generator provides 2240 bits of programmable storage available as either 64 words of 35 bits (5 columns, 7 outputs), or 32 words (5 columns, 8 thru 14 outputs)

The Solitron UC 7541 features static operation, no clocks required, and operates over a large voltage supply range - i.e. $\pm 12V$ to $\pm 15V$. At nominal supply voltages +14V, 0V, -14V) access time is 600 nsec max

Standard patterns include USASCII (UC 7541/03) and EBCDIC (UC 7541/79).

SAN DIEGO, CALIF. 8808 Balboa Ave. C-MOS, P-MOS Circuits Diodes, Rectifiers, & Zeners FET & Dual FET Transistors High Voltage Assemblies Linear & Monolithic IC's

TAPPAN, N.Y. 256 Oak Tree Road Diodes & Rectifiers Ferrite & Ferrite Devices High Voltage Assemblies Power Rectifiers Thick Film Hybrid Circuits

RIVERA BEACH, FLA. 1177 Blue Heron Blvd. Hi-Rel Power Hybrids Hi-Rel Power Transistors PNP - NPN Ind. Transistors Si & Ge Power Transistors

for

deliver

Telephone 714/278-8780 TWX 910-335-1221

JUPITER, FLA. 1440 W. Indiantown Rd. Microwave IC's Microwave Semiconductor Microwave Stripline Components RF Semiconductor

Available in either 28 or 24 pin dual in line,

the Solitron UC 7541 is probably just

the character generator you've been waiting

PORT SOLERNO, FLA. Cove Road Microwave Connectors Plaxial (R) Cable Precision RF Coaxial BEN BAROO ISRAEL AEL Israel, Ltd. Full line of Solitron devices

KENT, ENGLAND London Road, Sevenoaks Full line of Solitron devices

DEVICES, INC

TOKYO 105, JAPAN No. 5 S-Chrome Shibahamamatsu-cho Minato-ku Full line of Solitron devices

Solitron Devices, Inc., P.O. Box 1416

Give us a quick call

San Diego, California 92112

today, and we'll show

you how fast we can

Solitron

THE ELECTRONIC ENGINEER . Nov. 1971

Transparent photo mask blank features better resolution and sharper prints on your wafers Buckbee-Mears has a great new product. It's the DN Color Mask Blank, and it's good. So good, in fact, that it offers both higher resolution and sharper prints on silicon wafers than chrome or glass emulsion plates. If you manufacture integrated circuits, you know the demand for greater complexity and better device yields is growing. The DN Color Mask Blank has just what you want. It's transparent for easy alignment. It allows high resolution and better prints because of its low surface reflectance. It can be processed into photomasks at lower cost with readily available resists and developers. The DN Color Mask has been tested and proven in Japan for a year by Dai Nippon Printing, Limited. And it's available in the popular sizes right now from Buckbee-Mears.

Want to learn more about this excellent product? Call or write our marketing department. Better still, see your local BMC sales consultant. He'll fill you in on all the details of the DN Color Mask Blank. Buckbee-Mears is the world's largest volume producer of precision etched, stamped and electroformed parts. You can expect us to deliver, on time, what we say we can deliver. You'll save money with BMC, too, because we can choose from a wide range of capabilities to solve your particular needs.

Fast delivery, reasonable prices, in-depth capability, well trained sales force. Shouldn't you talk to us first? Buckbee-Mears Company, 245 East 6th St., St. Paul, Mn 55101, Telephone (612) 228-6371, Telex 297080.



The transparent DN Color Mask Blank is manufactured by Dai Nippon Printing Co., Ltd. and distributed in the U.S. and Canada by Buckbee-Mears. It offers better yields and lower processing costs.

THE ELECTRONIC ENGINEER . Nov. 1971

REFERENCE DATA FOR RADIO FIFTH EDITION ENGINEERS IMPROVED AND EXPANDED 50% MORE INFORMATION

Can you think of a better gift for electronics engineers (namely you and your customers)?

The world-famous Reference Data for Radio Engineers is so highly regarded that well over 400,000 copies are in use.

If your wife is puzzled over a practical gift for you this Christmas—show her this ad.

If you or your company are looking for an ideal business gift at Christmas for electronics engineer friends, this is it.

This new and completely revised 5th Edition contains 50% new material and 50% more data than previous editions. Its 1196 pages and 1350 illustrations fully cover a great number of subjects, with every subject

> cross indexed for ready reference. Over 100 practicing engineers, professors, and industry and government experts had a hand in revising and expanding it. In fact, they added seven chapters that don't even appear in the 4th Edition! "Reference Data" gives you the latest on transistors, electroacoustics, microminiature electronics. space

communication, navigation aids, quantum electronics, reliability and life testing, etc. . . . information you need in your work.

No wife? Then give it to yourself. You deserve it. Just use the order blank.

Reference Data for Radio Engineers No. 20678 \$20.00

HOWARD W. SAMS & CO., INC.

HOWARD W. SAMS & CO., INC. 4300 West 62nd St. • Indianapolis, Ind. 46268

Name..... Address City

A subsidiary of ITT

Department EG 111 4300 West 62nd Street, Indianapolis, Indiana 46268 Please send Reference Data for Radio Engineers. Check/money order for \$20 enclosed. (Include sales tax where applicable.)


State

Zin

A SUBSIDIARY OF

HOWARD W. SAMS & CO., INC.

THE ELECTRONIC ENGINEER . Nov. 1971



Talk to Gudebrod about your tying operation this month...

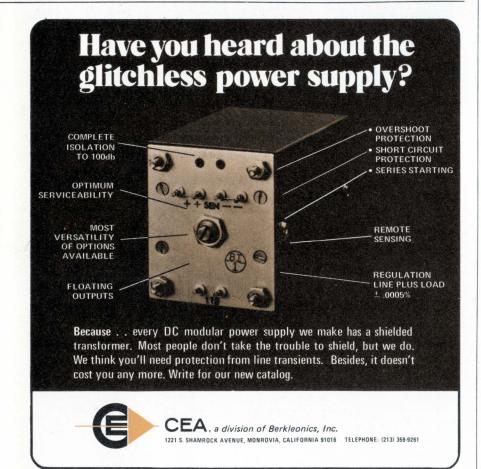
And about Lacing Tapes, harness rooms and systems. About temperature and vibration . . . speed and rejects! About Nylon, Dacron, Teflon, Nomex, Glass tapes and cords-treated and untreated . . . that meet or exceed military and industrial specifications, about cost comparisons with other methods . . . and all backed up with one hundred years of manufacturing knowledge. Dacron, Teflon, Nomex-Du Pont Registered Trade Marks

Talk to Gudebrod this month!

Write to this address for prompt return of our Product Data Catalog.

Electronics Division Dept. 5311 Dudebrod Bros. Silk Co., Inc. 12 South 12th Street, Philadelphia, Pa. 19107

Circle Reader Service #12



copy of a brand new reference chart sponsored by VARIAN

Here is your

MICROWAVE SEMICONDUCTOR POWER GENERATORS

Tear it out,

NOW

. . . and

mount it on

your wall

If the chart has been removed, Circle Number 41 on the Inquiry Card for a copy.

Circle Reader Service #13

WELCOVE

Custom-designed rectifiers

AFI, designer and manufacturer of bridge rectifiers, diodes, hybrid microcircuits, and custom assemblies, was started in 1970 by former managers of Atlantic and Bendix Semiconductor Companies. They're now designing fullwave bridges for various electronic circuitry applications whose mechanical configurations suit them for PC board mounting or direct wiring. AFI's diodes and rectifiers include submini and micromini types. And thick-film resistive and conductive ICS are recent additions to the line.

Circle Reader Service #245

A new OEM power supplier

Former managers of Raytheon's Sorenson operation, left in the dust as a result of the New Hampshire move, have banded together to form Power Pac Inc., in Stamford, Conn. Plans to concentrate on three major product lines include a series of power supply cards offering a variety of power and voltage choices. The cards can be installed close to the designer's circuitry, minimizing wiring and noise pick-up problems. A power module, available in dual and triple output models, offers increased power output and more selective wattage ranges. And a third product, System Pac, gives the designer a range of rack adapters; IC cards; and metered, unmetered, and control options.

Circle Reader Service #246

Sorbus Inc.-service with a smile

From unit record equipment, to computers, to peripheral accessories, Sorbus can handle your service requirements. With some 1100 service personnel in service in 90-100 cities all over the country, think of the costs you'll save using this "as near as your phone" third party maintenance. This new company, now independent of MAI Equipment Corp., offers experience in emergency repair, preventive maintenance, and equipment modification. Plus, there's a replacement parts center in each district, assuring you of the availability of parts. The largest independent service corporation makes servicing your core memories, tape drives, disk drives, minicomputers, and all computer-related equipment economically practical. Call this complete service utility at 875 First Ave., King of Prussia, Pa. They're ready now.

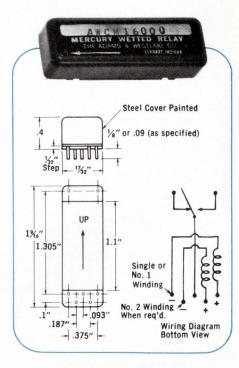
Circle Reader Service #247

SENSITIVE MERCURY WETTED CONTACT RELAYS

Ultra-reliable, highest quality Sensitive Relays with mercury wetted contacts are ideal for critical applications, such as digital and analog computers, telecommunication systems, multiplex, industrial control equipment and power control devices. New type MWK (center off— SPST) is ideal for multiple channel switching.

ELECTRICAL (Type AWCM):

Contact Arrangements: Form C and D Insulation Resistance : 1000 Megohms minimum **Current Rating:** Up to 2 amps or 500 VDC Contact Resistance: 50 milliohms maximum Life : 1 billion operations Contact Bounce: NONE Contact Rise Time : 10 nano seconds or less Operating Speed : To 200 operations/second



PACKAGING (Type AWCM):

Environmental Protection : Hermetically sealed contacts, potted metal case Shielding : Internal shielding available

Shock and Vibration : Withstands all normal handling/transportation effects Mounting : Printed Circuit

> Advanced manufacturing methods and stringent quality control procedures assure highest quality. Many types available directly from stock. Engineering and applications assistance available. Surprisingly short delivery schedules.

MERCURY DISPLACEMENT RELAYS

Time delay and load relays meet the toughest, most demanding switching applications. Non-adjustable time delay relays offer contact forms A and B with delays up to ½ hour, current ratings to 15 amps. Load relays switch from 30 to 100 amps with contact forms A and B.


DRY REED RELAYS

Miniature, intermediate, and standard sizes offer A and B contact forms with from 1 to 4 poles of switching. Typical life is 20×10^6 operations (rated load) or 500×10^6 operations (dry circuit).

USE READER-SERVICE NUMBER FOR COMPLETE INFORMATION

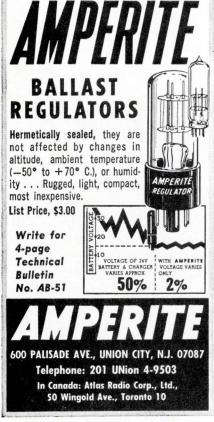


Circle Reader Service #14



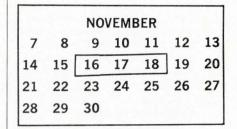
Delays: 2 to 180 seconds Actuated by a heater, they operate on A.C., D.C., or Pulsating Current... Being hermetically sealed, they are not affected by altitude, moisture, or climate changes ... SPST only — normally open or normally closed ... Compensated for ambient temperature changes from -55° to +80°C.... Heaters consume approximately 2 W. and may be operated continuously. The units are rugged, explosion-proof, long-lived, and inexpensive! TYPES: Standard Radio Octal

and 9-Pin Miniature....List Price, \$4.00 PROBLEM? Send for Bulletin No. TR-81.



Circle Reader Service #15





Nov. 12: Society for Information Display (SID) 4th Annual One Day Technical Conference, Statler-Hilton Hotel, Dallas Texas, Addtl. Info.—W. H. Rodden, President, Box 6015, MS 983 Dallas, Texas 75222

Nov. 16-18: 1971 Fall Joint Computer Conference, Las Vegas Convention Center. Las Vegas. Nev. Addtl. Info.—Frederick M. Hoar, Fairchild Camera & Instrument Corp., 646 Ellis St., Mountain View, Calif. 94040.

	DE	CEME	BER		
		1	2	3	4
13	14	15	16	17	18
20	21	22	23	24	25
27	28	29	30	31	
	13 20	6 7 13 14 20 21	$ \begin{array}{c ccccccccccccccccccccccccccccccccccc$	6 7 8 9 13 14 15 16 20 21 22 23	1 2 3

Dec. 6-7: Chicago Fall Conference on Broadcast and Television Receivers, Sheraton O'Hare Motel, Rosemont, III. Addtl. Info.—Robert Ashley, Conference Chairman, Warwick Electronics Inc., 7300 N. Lehigh, Chicago, III. 60648.

Dec. 6-9: Ultrasonics Symposium, Carillon Hotel, Miami Beach, Fla. Addtl. Info.—Herbert Matthews, Sperry Rand Res. Ctr., Sudbury, Mass. 01776.

Dec. 7-8: 1971 IEEE (22nd) Vehicular Technology Conference, Sheraton-Cadillac Hotel, Detroit, Mich. Addtl. Info.— Marty Barnes, Allen Bradley Co., 6750 E. Davison Ave., Detroit, Mich. 43212.

'71 and '72 Conference Highlights

1972 IEEE International Solid-State Circuits Conference, Feb. 16-18: Philadelphia, Pa.

INTERCON '72—IEEE International Convention and Exposition, March 20-23; New York, N.Y.

PARIS ELECTRONIC COMPONENTS SHOW, April 6-11; Paris, France.

		JAI	NUAF	YS		
						1
2	3	4	5	6	7	8
9	10	11	12	13	14	15
16	17	18	19	20	21	22
23	24	11 18 25	26	27	28	29
30	31					

Jan. 25-27: Annual Reliability and Maintainability Symposium, Sheraton-Palace Hotel, San Francisco, Calif. Addtl. Info.— C. M. Bird, Dept. 942, IBM Corp. 8600 N. Astronaut Blvd., Cape Canaveral, Fla. 32920.

Jan. 31-Feb. 4: 1972 International Symposium on Information Theory, Asilomar Conference Grounds, Pacific Grove, Calif. Addtl. Info.—Donald L. Schilling, Dept. of Electrical Engineering, City University of N.Y., N.Y. 10031.

Jan. '72: U.S. Solo Exhibition, Computer Graphics & Computer Aid Design, London, England. Addtl. Info.—Eugene Shaw, Dept. of Commerce, Washington, D.C. 20230.

Call for Papers

May 15-17: 1972 Electronic Components Conference, Washington, D.C. Submit 4 copies of a 300-500 word abstract by Nov. 15, to: Harold Sobol, Program Chairman ECC, RCA Corp., David Sarnoff Research Center, Princeton, N.J. 08540.

May 22-24: 1972 IEEE G-MTT International Microwave Symposium, Chicago, III. Submit a 35-word abstract and 500-100 word summary by Jan. 7. to: Dr. Peter P. Toulios, Co-Chairman, Technical Program Committee, ITT Research Institute, 10 West 35th St., Chicago, III. 60616.

May 23-25: 1972 Society for Information Display (SID) International Symposium, San Francisco. Calif. Submit both a 35word abstract and a 500-word draft of your paper by Jan 17. to: John L. Simonds. Eastman Kodak Co., Research Labs. 1B-81. Kodak Park. Rochester, N.Y. 14650.

INTERMAG—International Conference on Magnetics, April 10-13, 1972. Summaries of papers must be submitted by Nov. 20, 1971, to: Professor Eiichi Goto, c/o IN-TERMAG 72 Secretariat, KDD Research & Development Laboratory, 1-23 Nakameguro 2-chome, Meguro-ku, Tokyo, Japan.

THE ELECTRONIC ENGINEER • Nov. 1971 Circle Reader Service #16----->

HOW TO READ A CONNECTOR

Specifically, Elco's brand new, Series 8219 two-piece miniature connector. A stateof-the-art, high contact density connector for your printed circuit and input/output rack and panel applications. Sophisticated. Highly reliable

The new Varicon[™] low withdrawal force contact (1-6 ounces per contact pair) that makes it easy to assemble the connector into your board. And provides MIL-SPEC reliability as well (MIL-C-55302 Type)

Variations are provided for single-sided and double-sided p.c. cards, and for parallel or perpendicular p.c. card mounting



Contacts on .050" staggered spacing to help you cope with the packaging squeeze imposed by MSI and LSI circuitry

> Coming soon! Matable connectors with crimp-type contacts for a variety of wire sizes for your total system requirements.

Color-coded, rugged metal guides to help you properly orient mating connectors

Series 8219 connectors are available right off the shelf in six discrete, most popular sizes: 18, 30, 36, 42, 54 and 72 contacts. Also immediately available: the Series 8129 two-piece connector on .100" centers in four sizes— 6, 9, 12 and 15 contacts. And the Series 8300 subminiature connector with the Bi/Con[™] contact, miniature version of the high reliability Varicon contact

High dielectric strength, glass-filled diallyl phthalate insulators, ideal for critical electronic applications under the most severe environmental conditions

If these, or any others of our thousands of standard connectors don't fit your circuit, we can tool up for your special in a wink. Another service in keeping with CONNECTRONICS, Elco's Total Connector Capability

For full details on Elco's two-piece connectors, contact:

Elco, Willow Grove Division, Willow Grove, Pa. 19090 (215) 659-7000

Elco, Pacific Division, 2200 Park Place, El Segundo, Calif. 90245 (213) 675-3311

Operations in USA, Australia, Belgium, Canada, Denmark, England, France, Germany, Israel and Japan. Sales offices throughout the world. In Europe, Elco Belge, 77 Blancefloerlaan, Antwerp, Belgium, Tel. 03-190064. In the Far East, Elco International, TBR Building, 2-10-2 Nagata-cho, Chiyoda-ku, Tokyo 100, Japan, Tel. 580-2711/5.

1971 FJCC

November 16th to 18th is the date, and the Convention Center in Las Vegas, Nev. is the place where it's happening—the Fall Joint Computer Conference, that is. It's there that you'll see the world's largest and most diverse exhibit of computer hardware, software, systems and services; and it's there that you'll hear about the latest developments, applications, and impact of computer technology.

A maximum of 768 booths, located in the combined North and South exhibit Halls of the Convention Center, will house products and services of over 200 exhibitors from the U.S., Canada, and abroad. So here's your chance to evaluate and compare the latest that is available in the computer field.

Areas covered in the exhibits will include computer mainframes; 1/0 devices; peripheral equipment; time sharing, software, and consulting services, digital and analog computer systems; hybrid and special purpose systems; technical trade publications; data communications and conversion equipment; test equipment; microfilm/microfiche equipment and services; and source data collection devices.

And don't forget the technical program. It will include the presentation of 69 formal papers, supplemented by 16 panel discussions. In keeping with the conference theme, "Computers and the Quality of Life," there will be sessions on the use of computers in emerging nations, in law enforcement and criminal justice, in urban planning, and in forecasting. The life and earth sciences will be represented by sessions relating to computer techniques in simulation of environmental dynamics, medicine, biology, and laboratory automation.

In addition to applications oriented sessions, a major portion of the technical program will be devoted to new developments in hardware and software technology. Also, of particular interest are sessions covering data communications, terminals, and large-scale integration.

Registration at the conference will cost you \$30 if you are a member of ACM, IEEE, SCI, ACL, AIAA, ASIS, SIAM, AICPA, SID, SLA, ASA or ISA. For non-members it's \$60 (\$15 of this may be applied to membership in any of the societies listed above). If you are only interested in the exhibits you can purchase an "exhibits only" registration for \$10.

You can register at the Convention Center on Monday, Nov. 15th, from 4 pm to 10 pm; Tuesday, Nov. 16th, from 8 am to 6 pm; Wednesday, Nov. 17th, from 8 am to 6 pm; and Thursday, Nov. 18th, from 8 am to 5 pm.

uesday		1 Data Communications		4 Terminals	7 Large Scale Integration (LSI)	Science Theatre	
ovember 16	Keynote	2 Applications of Computers in Emerging Nations	92	5 Simulation of Environmental Dynamics	8 Computers in Medicine—Problems & Perspectives	Conference	7
xhibit hours :30 - 6	Address Dr. Arthur G. Anderson	3 Operating Systems: Some Models and Measures	Science Theatre	6 Images and Patterns	9 The User Interface for Interactive Search	Reception International Hotel Convention Area	
/ednesday	10 State of the Computer Art in Biology	10 State of the Computer Art in Biology		14 Experiments in On-Line Delphi Research	17 Computers in Sports		
November 17	11 Simulation of Aerospace Systems	13 Applications of Computers to Law Enforcement and Criminal Justice		15 Interactive Continuous-System Simulation in Research and Education	15 Interactive Continuous-System Simulation in Research and Education		
Exhibit hours 8 - 6	12 Programming Languages and Language Processors	12 Programming Languages and Language Processors	Science Theatre	16 Computer Structures: Past, Present and Future	18 Twenty Years in Passing	Science Theatre	
	19 Numerical Methods	22 Interactive Text Editing Systems		24 Data 1 in Data B Systems			
F hursday November 18	20 Laboratory Automation	20 Laboratory Automation	Conference	25 The A of Compu Urban Pla and Devel	inning		
xhibit hours	21 Data Base Systems Design	23 Planning and Designing of High Performance Systems	Dr. Frank B. Main Showr Internationa	oom Papers in	Digital		

MULTI-TURN SETABILITY... ...AT SINGLE-TURN PRICES! ...IN A SQUARE PACKAGE!

MODEL 3299 \$1,200* Source And Source Potention Source Pot

THAT MAKES IT THE LOWEST-PRICED SQUARE MULTI-TURN ON THE MARKET.

In addition to low-cost, Bourns Model 3299 incorporates a number of features usually found only in higher-priced units.

PRECISE SETABILITY

... multi-turn adjustment provides quick, precise setability with infinite resolution.

POPULAR 3/8" SQUARE PACKAGE ... it occupies less space on the circuit board.

HIGH POWER RATING: 1/2 watt at 70°C.

CHOICE OF 3 PIN STYLES

... provides designers with the most popular pin styles for greater design flexibility.

MOLDED-IN TERMINALS

... enhance ruggedness of construction. Of course the unit is sealed to withstand printed circuit board cleaning processes.



	-			
Dimensions		375″	x .395" x .250	״כ
Standard Resistance	Range	100 to 7	1,000,000 ohn	ns

J
Resistance Tolerance $\pm 10\%$ Standard
Power Rating0.5 Watts at 70°C
Operating Temperature Range55 to +125°C
Temperature Coefficient ±150 ppm/°C


Delivery is off-the-shelf. Get full details on this new Cermet unit today by contacting your local Bourns Field Office, Representative, or the Factory direct.



BOURNS, INC., TRIMPOT PRODUCTS DIVISION . 1200 COLUMBIA AVE., RIVERSIDE, CALIF. 92507

Circle Reader Service #17

only a BUSS fuseholder could have so many quality features squeezed into such a small package



DVMs revisited

More DVMs within a narrower price range mean a better buy for you.

Stephen A. Thompson, Western Editor-Los Angeles

Fierce competition and tighter markets have not halted the swell of companies making digital voltmeters or the proliferation of different models. Since our last survey,* there are four more manufacturers and 38% more models to choose from. The table shows the changes.

Class of full digits

	3	4	5 & 6	Total
DVM manufacturers, 1969	14	25	11	32
DVM manufacturers, 1971	20	28	12	36
Models available, 1969	21	51	22	94
Models retired	7	22	6	35
Models introduced	25	30	16	71
Models available, 1971	39	59	32	130

When you compare surveys, you will notice the general improvement in specs. Our list includes base prices and prices with options of 130 DVMs. The option that offers the widest price fluctuation is ac voltage. Also, there are wide variations in measurement methods and cost, from simply scaling the peak voltage value, to sophisticated, accurate determination of rms values of complex waveforms. Any prospective buyer should be familiar with these various methods, and evaluate their merits against his needs before making a decision. Most manufacturers can supply excellent literature on this subject.

Three's a crowd

Any feeling that 3-digit DVMs are getting cheaper is pure illusion. On average, models introduced since 1969 have a \$90 higher base price and a \$79 higher all-option price than the 1969 survey. Unretired 1969 models tend to be the higher-priced ones, and they actually push the price averages of all 1971 models up an additional \$2 (base price) and \$40 (all options price) over the new model averages.

Averages for the 1969 listings and the new listings are shown at the bottom of each chart. The 3-digit DVMs with all the options are better than 1969 models by about two and one-half ranges, one-half a feature, and 50c less per range. Three of them have frequency ranges, which could be the next major evolutionary step for DVMs.

Performance specifications are almost ignored in this classification, because 3-digit DVMs are bought to replace analog multimeters. When I asked one representative for CMR (common mode rejection) and NMR (normal mode rejection) data, he replied, "They drilled those numbers into me over and over when we first got this meter, and said everyone would ask for them. You are the first, and now it's been so long that I forgot them."

Four's too many

The 4-digit class is still the numerical king with 59 models. Since multimeters are invading this domain, prices are dropping. Almost every spec improved since 1969, and the base price dropped an average of \$255. The average new listing, with all the options, gives you six more ranges and an extra system feature for \$110 less. The cost per range dropped \$50, or about 40%. Three models have frequency ranges too, and that number should rise rapidly.

Great bargains, if you have the money

The 5 & 6-digit class saw the average base price cut by \$980, and the all-option price by a whopping \$1,430. In the performance specs, which is what this class is all about, it was a mixed bag. Common mode noise rejection deteriorated by 14 dB, and ac measuring speed lost one quarter of a second. Combined 90-day accuracy specs improved about 13%. The significant performance improvement came in the temperature specs. They improved by about 64%, largely through improvements in 1C technology.

[&]quot;DVM specs compared," Stephen A. Thompson, The Electronic Engineer, Nov. 1969, pp. 69-73.



Bus•con is a new multi-layer power distribution system for high speed logic systems. The first threelevel bussing system on the market, it provides an alternative to custom and costly plates, voltage planes and back panels. Bus•con is versatile, easy to install, economical and available from distributor stock.

Basically, bus•con consists of 3-layer bus bars for high capacity distribution of Vcc, ground and signal and multi-layer bus strips designed to make connection on the first wire wrap level of .125" x .250" PC connectors. With bus•con you get maximum power distribution density, separation of analog and digital inputs and closed loop bussing capabilities. But bus•con is only the new part of the SAE story. The addition of bus•con completes our product capability as the only single source of connectors, mounting frames, mounting hardware and bussing system ... everything you need to package your logic. Of course, if you'd like us to deliver a completed system, just send us your wire lists. We'll even assemble and wrap it for you.

For a copy of our simple, four step description of how bus-con works, and how to order, write for our new brochure.

bus·con...the added dimension in power distribution systems.



ADVANCED PACKAGING, INC.

THE NEW CONNECTOR PEOPLE Subsidiary of STANFORD APPLIED ENGINEERING, INC. 2165 S. Grand Ave. • Santa Ana, California 92705 • (714) 540-9256 • TWX: 910-595-1122

For more information on DVMs, check the Reader Service Numbers of the following companies:

tee Numbers of the following companies.	Reader Service	DataTechnology Corp.	Number 208
	Number	Denelcor Inc.	209
Anaconic, Inc.	201	Digilin Inc.	210
Ballantine Labs	202	Disa Electronics	211
Boonton Electronics Corp.	203	Dixson Inc.	212
California Instruments Co.	204	Doric Scientific Corp.	213
Cimron Div. of Lear Siegler Inc.	205	Dynasciences Corp.	214
Dana Labs	206	Eldorado Electrodata Corp.	215
Data Precision Co.	207	John Fluke Mfg. Co. Inc.	216

						3	8-d	igit	DV	Ms										
				N	0. OF	RANG	ES			FE/	ATURE	6			Ρ	ERFORM	ANCE		PRI	ICE
MANUFACTURER	MODEL NUMBER	Overrange (%)	DC Volts & mV	AC Volts	Ohms	Hatio DC	AC	TOTAL	Autorange	Programmable	Recorder output	Guarded input	Battery operated	CMR near 60 Hz (dB)	NMR near 60 Hz (dB)	DC measuring ¹ speed (seconds)	AC measuring ² speed (seconds)	Sensitivity (µV)	Basic price (\$)	With options (\$)
1 Dixson 2 Honeywell 3 United Systems 4 Eldorado 5 Systron-Donner 6 Data Technology 7 Dixson 8 Dana 9 Eldorado 10 Digilin 11 United Systems 12 Hickok 13 Data Technology 14 Hickok 15 Simpson 16 Systron-Donner 17 Weston 18 Dynasciences 19 Dana 20 Hickok 21 Dana 22 Dixson 23 Systron-Donner 24 Systron-Donner 25 Practical Automation ³ 26 Kiethley 27 Hewlett-Packard 28 Non-Linear Systems 30 Hewlett-Packard 26 Oinear 27 Hewlett-Packard <td>Digitest 500 Digitest 500 DigiTec 261 1800 7050 3861/361B Digitest 750 3860A 1810A 340A DigiTec 262A DMS 3202 360/360B 3301 460 9000 1240 330 3800A 3300A 30</td> <td>100 100 100 50 0 100 100 100 100 100 1300 13</td> <td>5 5 5 5 5 5 5 5 5 5 5 5 5 5 5 5 5 5 5</td> <td>5 5 5 5 5 5 5 5 5 5 5 5 5 5 5 5 5 5 5</td> <td></td> <td>1/4 1/4 1 5 5 5 5 5 5 5 5 5 5 5 5 5 5 5 5 5 5</td> <td>1/4 1/4 1 5 5 5 5 5/1 5 5 5/1 1</td> <td>25 10 17 14 15 25 11 16 23 25 585 5685 26 26 21 21 21 21 17 15 18 10 23 26 21 21 21 21 21 27 10</td> <td>×</td> <td></td> <td>× × × × × × × × × × × × ×</td> <td>x x x x x x x x x x x x</td> <td>× × × × × × × × × × × × × × × × × × ×</td> <td>100 100 90 60 90 100 100 100 100 100 80 80 80 100 100 1</td> <td>30 30 35 40 40 50 60 60 35 35 60 60 60 60 60 35 35 60 60 60 30 35 5 60 60 60 60 60 60 60 60 60 60 60 60 60</td> <td>2.0 2.0 0.7 0.2 0.3 1.0 0.2 0.7 1.0 0.2 0.7 1.0 4.0 0.15 0.1 2.0 0.1 1.0 1.0 1.0 1.0 1.0 0.4 0.15 0.3 2 0.3 0.3 0.3 0.5</td> <td>5.0 5.0 N/A 3.0 N/A 3.0 N/A 1.5 1 2.0 1.0 4.0 1.0 4.0 1.0 2.0 2.0 2.0 2.0 2.0 2.0 2.0 1.0 X/A 5.0 2.0 1.0 X/A N/A N/A N/A N/A N/A N/A N/A N/A N/A N</td> <td>100 100 100 100 100 100 100 100 100 100</td> <td>250 250 279 295 349 345 350 350 375 375 375 375 385 395 395 395 395 399 425 435 495 495 495 495 495 500 545 595</td> <td>320 320 354 440 369 410 395 N/A 450 2715 450 2715 450 835 N/A 445 525 444 N/A 835 525 444 N/A 885 545 545 545 545 545 545 545 545 545</td>	Digitest 500 Digitest 500 DigiTec 261 1800 7050 3861/361B Digitest 750 3860A 1810A 340A DigiTec 262A DMS 3202 360/360B 3301 460 9000 1240 330 3800A 3300A 30	100 100 100 50 0 100 100 100 100 100 1300 13	5 5 5 5 5 5 5 5 5 5 5 5 5 5 5 5 5 5 5	5 5 5 5 5 5 5 5 5 5 5 5 5 5 5 5 5 5 5		1/4 1/4 1 5 5 5 5 5 5 5 5 5 5 5 5 5 5 5 5 5 5	1/4 1/4 1 5 5 5 5 5/1 5 5 5/1 1	25 10 17 14 15 25 11 16 23 25 585 5685 26 26 21 21 21 21 17 15 18 10 23 26 21 21 21 21 21 27 10	×		× × × × × × × × × × × × ×	x x x x x x x x x x x x	× × × × × × × × × × × × × × × × × × ×	100 100 90 60 90 100 100 100 100 100 80 80 80 100 100 1	30 30 35 40 40 50 60 60 35 35 60 60 60 60 60 35 35 60 60 60 30 35 5 60 60 60 60 60 60 60 60 60 60 60 60 60	2.0 2.0 0.7 0.2 0.3 1.0 0.2 0.7 1.0 0.2 0.7 1.0 4.0 0.15 0.1 2.0 0.1 1.0 1.0 1.0 1.0 1.0 0.4 0.15 0.3 2 0.3 0.3 0.3 0.5	5.0 5.0 N/A 3.0 N/A 3.0 N/A 1.5 1 2.0 1.0 4.0 1.0 4.0 1.0 2.0 2.0 2.0 2.0 2.0 2.0 2.0 1.0 X/A 5.0 2.0 1.0 X/A N/A N/A N/A N/A N/A N/A N/A N/A N/A N	100 100 100 100 100 100 100 100 100 100	250 250 279 295 349 345 350 350 375 375 375 375 385 395 395 395 395 399 425 435 495 495 495 495 495 500 545 595	320 320 354 440 369 410 395 N/A 450 2715 450 2715 450 835 N/A 445 525 444 N/A 835 525 444 N/A 885 545 545 545 545 545 545 545 545 545
31 Simpson 32 Hickok 33 Disa 34 Boonton 35 Boonton 36 Kiethley 37 Hewlett-Packard 38 Pacific Measurements ⁴ 39 Health Kit Triplett	2701 3310 55D31 92AD 93AD 615 3403A 1010 IM-102 8035	0 100 5 5 100 90 100 20 100	6 5/1 3 4 5 5 5	6 5/1 8 12 6 4 5 5	7 7 11 6 5	9 5/1 12 1 5 4	9 5/1 5 4	37 417 3 8 12 34 ⁸ 17 ⁹ 5 26 23	× × ×	× × ×	× × × × × × × ×	x x x x	X	120 120 80 N/A N/A 120 N/A 80 80	ND 60 N/A N/A 50 60 N/A 35 30	1.0 1.0 0.2 N/A 2 1.0 N/A 2 1.0	4.0 1.0 N/A 1.0 1.0 N/A 1.0 1.0 2.0 3.0	10 100 300 300 100 10 300 100 100	835 845 927 995 1100 1295 1400 1900 to be an 385	1295 1220 ND 1395 2100
1969 Avg. (*Denotes Mean Avg. of New Listings. Improvement or (Loss) (1) Includes amplifier settl		100* 100* _			ange	= \$32.2 = \$31.7 50/rang	0)	19.2 21.5 +2.3	5% 16% +11%	0 12% +12%	26% 48% +22%	10% 36% 26%	38% 32% (6%)	94.5 96.0 +1.5	43.3 49.5 +6.2	1.035 1.048 (+0.013)	2.43 2.18 0.25	100* 100* _	492 582 ⟨+90⟩	618 697 (+79)

(3) A printer is included as part of the instrument.

(8) Includes seven coulomb ranges.

(9) Includes six decibel ranges.

(4) Display is in linear, dBm, or dB units.
(5) Includes, seven frequency, six period, six time interval, and 10 capacity ranges.

ND indicates No Data is available. N/A indicates Not Applicable.

Color in Manufacturer and Model Number columns indicates new listing since November, 1969. Color elsewhere indicates options.

Reader

Coming

MANUFECTURE MODEL NUMBER Partance No No No No <th< th=""><th></th><th></th><th></th><th></th><th>NO.</th><th>OF</th><th>RA</th><th>NGE</th><th>S</th><th></th><th>FI</th><th>EATUR</th><th>ES</th><th></th><th></th><th>Ρ</th><th>ERFORM</th><th>ANCE</th><th></th><th>PR</th><th>ICE</th></th<>					NO.	OF	RA	NGE	S		FI	EATUR	ES			Ρ	ERFORM	ANCE		PR	ICE
MANUFECTURE MODEL NUMBER Presson Presson No	4-digit D	VMs	verrange (%)	Volts & mV	C Volts	smi	tio		JTAL	utorange	ogrammable	scorder output	larded input	ttery operated	AR near 60 Hz (dB)	MR near 60 Hz (dB)	C measuring ¹ eed (seconds)	C measuring ² sed (seconds)	nsitivity (μV)	sic price (\$)	With options (\$)
2 Disc 3	MANUFACTURER	MODEL NUMBER	õ	DQ	AC	ę	Ra	AC	10	Au	Pro	Re	Gu	Bat	CN	Z	2 č	AC	Sei	Ba	W
57 Systron-Donner 9340 20 5 4 5 5 24 X X X 100 120 0.2 0.5 10 2395 31 58 Systron-Donner 7100A 60 5 4 4 1 5 19 X X X X 120 0.0 0.05 10 2395 31 58 Systron-Donner 7100A 60 5 4 4 1 5 19 X X X 120 0.05 0.5 10 2175 28	2 Disa Electronics 3 Preston 4 Denelcor 5 United Systems 6 Data Precision 7 Tyco 8 Weston 9 Simpson 10 United Systems 11 Data Precision 12 Data Precision 13 Eldorado 14 Preston 15 Ballantine Labs 17 Ballantine Labs 18 Systron-Donner 19 Data Precision 20 Calif, Instruments 21 United Systems 22 Fluke 23 Data Technology 24 Greibach 25 Data Technology 26 Fluke 27 Doric 28 Monsanto 29 United Systems 30 Non-Linear Systems 31 Dynasciences 32 Rohde & Schwarz 33 Fluke 34 Philips Elect. Inst. 35 Doric 36 Doric 37 Hewlett-Packard 38 Doric 39 Doric 40 Dana 41 Dixson 42 Cimron 43 Fluke 44 Doric 45 Doric 40 Dana 41 Dixson 42 Cimron 43 Fluke 44 Doric 45 Doric 46 Northwest Electronics 47 Systron-Donner 48 Non-Linear Systems 49 Calif, Instruments 50 Dynasciences 51 Dana 52 Hewlett-Packard 53 Doric 54 Calif, Inst. 55 Kiethley	55D30 723A DV101 DigiTec 266 2420 404 1242 2700 DigiTec 267 2430 2435 1820A 723 3600/3571A 3600/3571A 3600/3571A 3600/3573 7004 2440 8420 DigiTec 269 8100A 350 620B 351 8120A 723 3600/3571A 3600/3573 7004 2440 8420 DigiTec 269 8100A 350 620B 351 8120A DS-100-K4 200A DigiTec 268 LX-2 414 UGWD 8110A PM2421 DS-100-K4 200A DigiTec 268 LX-2 414 UGWD 8110A PM2421 DS-100-K4 200A DS-100-K4 200A DS-100-K5 DS-10-	0 1000 200 <	$\begin{array}{c} 3\\ 4\\ 4\\ 4\\ 4\\ 4\\ 4\\ 4\\ 4\\ 4\\ 4\\ 5\\ 5\\ 5\\ 5\\ 5\\ 5\\ 5\\ 5\\ 5\\ 5\\ 5\\ 5\\ 5\\$	5 4 4 4 4 4 6 6 5 4 4 4 4 4 4 5 5 4 6 10 4 4 4 5 3 5 3	54 5 5 5 5 5 5 5 5 5 5 5 5 5 5 5 5 5 5	4 4 4 4 1 2 1 1 4 4 4 6 3 5 1	5 5 6 6 5 5 5 6 6 5 5 1 4 6 6 9 9 9 1 1 1 4 4 6 6	3 4 4 9 4 25 16 4 25 16 4 25 16 4 25 16 6 6 25 18 174 23 25 16 25 17 16 25 174 6 25 16 25 174 6 21 174 6 23 3 3 26 3 3 26 13 32 15 13 326 12 15 15 15 12 12 12 12 12 12 12 12 12 12 12 12 12 12 12 12 13 326 3 3 26 12 12 12 12 12 13 3 26 12 12 12 13 3 3 26 12 12 13 3 3 3 26 5 14 20 12 18 5 14 20 12 18 5 14 20 12 18 5 14 20 12 18 5 14 20 12 18 5 14 20 12 18 5 18 24 36 6 36 36 36 5 5 14 20 12 18 5 18 24 36 6 36 36 5 5 18 24 36 6 36 36 5 5 18 26 5 5 18 18 15 18 15 15 18 15 15 15 18 15 15 15 18 26 15 15 15 15 18 15 15 15 18 15 15 15 18 15 15 15 18 15 15 15 15 18 15	x xxx xxx x xx x x x x x x x x x x x x	x xxxx x x x x x x x x x x x x x x x x	× × × × × × × × × × × × × × × × × × ×	** * *** ******************************	x x x x x x x x x	ND 120 120 120 120 120 120 120 120 120 120	ND 45 ND 56 60 50 40 56 60 56 60 56 60 40 45 100 56 60 60 56 60 50 60 56 60 50 60 56 60 50 60 56 60 50 60 56 60 60 56 60 80 60 56 60 80 80 80 80 80 80 80 80 80 80 80 80 80	4.0 0.1 1.0 0.45 0.33 0.5 0.2 0.45 0.33 0.3 0.3 0.3 0.1 0.1 0.7 0.7 0.7 0.3 0.3 0.3 0.3 0.3 0.3 0.45 0.5 0.25 0.1 0.25 0.25 0.25 0.25 0.25 0.25 0.25 0.25	N/A N/A N/A N/A N/A N/A N/A N/A N/A N/A	1000 100 100 100 100 10 10 10 10 10 10 1	470 485 495 595 595 595 615 625 645 645 645 645 645 645 645 645 695 695 695 745 790 790 790 795 795 795 795 795 795 795 795 795 795	566 566 577 877 877 822 1011 91 92 89 90 00 144 1777 216 74 79 96 74 74 79 96 74 74 79 96 74 74 79 96 74 74 79 96 74 74 79 96 74 74 79 96 74 79 96 74 79 96 74 79 96 74 79 96 74 79 96 74 79 96 74 79 75 71 55 75 71 55 75 71 57 75 75 71 55 75 71 55 75 75 75 75 75 75 75 75 75 75 75 75
	57 Systron-Donner 58 Systron-Donner	9340 7100A	20 60	5	4 4	5	5		24 19	x x	× ×	× ×	×		100 120	120 20	0.2 0.05	0.5 0.5	10 10	2395 2175	31- 28 27

Includes amplifier settling time.
 Includes amplifier settling time and full filtering, where applicable.
 Includes four frequency, four time interval, and six capacity ranges.

(4) Includes four frequency ranges.(5) Includes five frequency and one decibel ranges. (6) Includes two thermocouple ranges.

ND indicates No Data available. N/A indicates Not Applicable.

Color in Manufacturer and Model Number columns indicates new listing since November, 1969. Color elsewhere indicates options.

Ampeconomation

Round-wire to-cable


Here's enough to put you onto flat flexible cable.

Now you can have all the benefits of flat cable—weight, density and flexibility to use it, everywhere. Our full line of connectors, specifically designed to take advantage of what flat flexible cable offers, will take you wherever you want to go—cable-to-cable. cable-to-wire, cable-to-post and cable-to-printed-circuit board. Now with the addition of our newest one-piece connector, we can also offer cable-to-printed-circuit board with a card-edge connector.

Once you decide on how to go, AMPECONOMATION, our unique automated termination technique, makes getting there fast, reliable and easy. No need to prepare the cable. Just cut to length and the machine terminates up to 3400 connections per hour... automatically. Four areas of contact, made with our exclusive insulation displacement crimp technique, assures the utmost in reliability.

We can supply connectors and application machine for flat cable assembly production in your plant, or provide finished assemblies to your specifications, ready for your equipment. For complete information write:

AMP Incorporated, Industrial Division, Harrisburg, Pa. 17105.





Look deep into my circuit.

You see an operational amplifier, very operational. You see a minimum gain of 10^6 . You see an offset voltage drift of less than 1μ V/°C. You see CMRR and PSRR errors of less than one part in a million. You are not sleepy.

In fact you are wide awake and asking yourself what we compro-

mised to give you those remarkable specs.

Look deeper. Single capacitor compensation, eliminating stabilizing networks. 1000pF capacitive drive capability, eliminating series output resistors and loss of dc accuracy. Fully protected inputs and output, eliminating outboard components. AC performance comparable to general purpose I.C. op amps, eliminating extra circuitry to achieve moderate speeds.

The AD504 is honest all the way – as are all of the linear IC's in our growing family. Get our new 20-page brochure: "The New Linear Integrated Circuits." Therein lies the proof. Analog Devices, Norwood, Mass. 02062





Circle Reader Service #20

	Reader Service Number
Greibach Inst. Div. of Solitron Devices	217
Heath Co.	218
Hewlett-Packard	219
Hickok Instrumentation Group	220
Honeywell Inc.	221
Keithley Instruments	222
Monsanto Co.	223
Non-Linear Systems, Inc.	224
Northeast Electronics Corp.	225
Pacific Measurements Inc.	226
Philips Electronics Industries	227
Practical Automation Inc.	228

Preston Scientific	229
Rohde & Schwarz Inc.	230
Simpson Electric Co.	231
Systron-Donner Corp.	232
Triplett Corp.	233
Tyco Inst. Division	234
United Systems Corp.	235
Vidar Corp.	236
Weston Instruments, Inc.	237

INFORMATION RETRIEVAL

Instruments and measurements, Data acquisition and processing

MANUFACTURER MODEL NUMBER			NO. OF RANGES							PERFORMANCE									PRICE	
	MODEL NUMBER	#of full digits	Overrange (%)	DC Volts & mV	AC Volts	Ohms	Ratio	DC AC	TOTAL	90 day accuracy (% of range)	90 day accuracy (% of full scale)	90 day accuracy conditions $(^{\circ}C \pm ^{\circ}C)$	Tempco (%/ [°] C) ¹	CMR near 60 Hz (dB)	NMR near 60 Hz (dB)	DC measuring ² speed (seconds)	AC measuring ³ speed (seconds)	Sensitivity (µV)	Base price (\$)	With options (\$)
Data Precision	2520	5	20	4/1			4		9	0.0075	0.0015	23±5	0.0012	120	60	0.33	N/A	1	995	123
Non-Linear Systems	MX-1	5	20	3	3		3		9	0.01	0.01	(?)	0.0003	120	60	0.250	0.6	100	1000	170
Data Precision	2530	5	20	4/1		5	4		14	0.007	0.001	23±5	0.0012	120	60 60	0.33	N/A	1	1070	132
Data Precision	2535	5 5	20 20	4/1 4/1	4	5	4		13 18	0.007	0.001	23±5 23±5	0.0012	120 120	60	0.33	2.5 2.5	1	1125 1195	137
Data Precision	2540 DS-100-K5-R3	5	20	4/1	4	5	4	4	12	0.007	0.001	23±5 23±1	0.0012	148	60	0.5	2.5 N/A	1	1240	149
7 Heath	EU-805A	6	12	4			*	*	4	ND	ND	ND	0.05	ND	ND	0.1	N/A	10	1250	14.
B Dana	5300/600	5	20	4/1	4	5	5		19	0.008	0.002	25±5	0.001	120	74	0.22	2.0	1	1275	24
Doric	DS-100-K6-R3	5	0	6			6	6	18	0.01	0.01	23±1	0.001	148	60	0.5	N/A	1	1285	16
Systron-Donner	7005A	5	20	4/1	4	5		5	19	0.01	0.004	23±1	0.0005	100	80	0.2	1.0	±1	1295	23
Fluke	8300A	5	20	3/2	4	5	5	6 6	31	0.01	0.003	25±5	0.001	140	60	0.025	0.5	1	1295	29
2 Dana	5300/700	5	20	4/1	4	6	5		20	0.008	0.002	25±5	0.001	120	74	0.22	0.5	1	1375	27
3 Data Technology	370	5	20	5	4	6	1		16	0.006	0.002	25±5	0.001	140	ND	0.2	ND	1	1450	24
1 Doric	DS-100-T2	5	0	1			2		3	0.005	0.005	23±1	0.005	160	100	1.0	N/A	1	1470	_
Systron-Donner	7110	5	30	5	4	6	5	5	25	0.008	0.003	23±1	0.0003	120	80	0.03	0.5	±1	1695	27
Dana	5333/603	5	20	4/1	4	5	5		19	0.008	0.002	25±5	0.001	120	74	0.22	2.0	1	1995	28
Dana Fluke	5333/703	5 5	20 20	4/1 5	4	6 7	5 4		20 20	0.008	0.002	25±5 23±5	0.001	120 140	74 65	0.22 0.033	0.5 0.08	1	2095 2450	31 43
Fluke Vidar	8400A 502B	5	160	6	4	7	4		13	ND	0.005	25±1	0.007	90	10	0.035	N/A	1	2450	43
Non-Linear Systems	X-1	5	20	3/2	4	5	3		17	0.006	0.0008		0.0003	140	76	0.016	0.6	1	2785	50
Cimron	6753	5	10	4/2	4	5	4		19	0.015	0.0025		0.0003	120	90	0.05	0.7	0.1	2990	40
Dana	5800	5	10	4/2	4	9	6		25	0.006	0.001	25±5	0.0003	140	100	0.013	0.118	10	3150	45
Hewlett-Packard	3450A	5	20	5	4	6	4		19	0.008	0.004	25±5	0.0007	130	26	0.065	2.7	10	3300	47
Greibach	85	5	0	4/1	4	5	3		17	0.0085	0.0095		ND	130	60	0.01	0.5	1	3500	60
Cimron	6853	5	10	4/2	4	9	4		23	0.005	0.001	25±5	0.0001	140	100	0.035	0.6	0.1	3700	57
Hewlett-Packard	3460B/3461A	5	20	4/1	4	5			14	0.004	0.002	25±5	0.0003	145	26	0.066	0.55	1	3850	68
Hewlett-Packard Dana	2401C 5700	6 5	300 10	5 4/3	4	5	4		5 20	0.015	0.0055	25±1 23±5	0.001	160 140	20 80	0.1 0.012	N/A 0.123	1	4300 4500	52
Dana Vidar	521C	6	300	6	4		1		204	0.004	0.001	25±5	0.0005	>126	>40	0.012	0.123 N/A	10	4850	66
Hewlett-Packard	3462A	6	20	4					4	0.004	0.0005		0.00022		40	1.1	N/A	1	4900	-
Dana	5740	5	10	4/3	4	5	4		20	0.004	0.001	23±5	0.0005	140	80	0.012	0.123	10	5300	84
2 Hewlett-Packard	2402A	5	30	5	4	5			14	0.015	0.0035		0.0021	168	48	0.023	0.52	1	5950	74

(2) Includes amplifier settling time.

(3) Includes amplifier settling time and full filtering, where applicable.

ND indicates No Data available. N/A indicates Not Applicable. Color in Manufacturer and Model Number columns indicates new listing since November 1969. Color elsewhere indicates options.

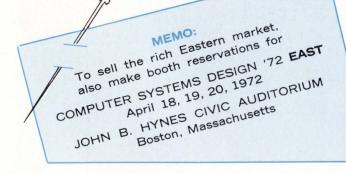
⁽⁵⁾ Six month spec.

YOUR SALESMEN can't "have a ball" at this show...

They'll be too busy selling the hundreds of qualified prospects visiting your booth at... COMPUTER

FOR THE SAME PAY... Your salesmen can meet several hundred good prospects in 3 days instead of the handful of calls you usually get!

> YES, YOU CAN MEET REAL PROSPECTS AT COMPUTER SYSTEMS DESIGN '72 WEST



FEBRUARY 22, 23, 24, 1972 Anaheim Convention Center Anaheim, California

SYSTEMS

WEST

DESIGN

... where ALL your visitors are computer designers and engineers because we make sure they are!

... where an amazing amount of business is done or initiated "on the floor" because these attendees are qualified, serious and anxious to talk business!

... where all the exhibitors are suppliers, like yourself, of computer components, hardware, peripherals, subsystems and instrumentation, because this show is only for the men who design, construct and test computers, systems and auxiliary equipment.

This show is an efficient sales tool you cannot afford to ignore if you seek sales efficiency from your salesmen and reps. Reserve your booth space now. For full information, write or call

> BILL PAAR INDUSTRIAL & SCIENTIFIC CONFERENCE MANAGEMENT, INC. 222 West Adams Street Chicago, Illinois 60606 Telephone (312) 263-4866



About a year ago, we introduced our new OEM power supply, a low-cost, off-the-shelf, 4-32 volt, 0.9-36 amp series. We sold a lot of them, especially for computer applications: 5v supplies for IC logic and $\pm 12v$ and $\pm 15v$ dual supplies for associated op amp circuitry. The price was right — starting at \$57 — and they had the features the industry needed: remote sensing, 0.1% regulation, overcurrent and overvoltage protection, remote programmability, UL approval, 50-60 Hz inputs, modular or rack-mounting capability, and ACDC's "guaranteed forever" performance. Of course, there were some applications that the OEM series just couldn't handle. But it did open the doors for our specials. Specials with overtemperature or undervoltage protection; with locking fault indicators and interface logic signals for absolute protection of stored data; with dc energy storage for memory retention, on-off sequencing, etc. The point? ... We make a quality line of standard power supplies — and specials too. So, if you're big in computers, why not talk to the company that's big in computer power supplies?



Best way to get rid of unwanted signals

K-H multifunction filter.

Model 3202 all solid state filter with two independent channels gives you continuously adjustable high-pass, low-pass, bandpass or band reject functions over a 20 Hz to 2 MHz frequency range; provides the flexibility essential for complex frequency or time domain measurements.

Check these exclusive features. See for yourself why the Krohn-Hite Model 3202 is such an exceptional value at \$795.

- FUNCTIONS: Low-pass direct coupled with low drift. High-pass — upper 3 db at 10 MHz. Bandpass continuously variable. Band rejection — variable broad band or sharp null.
- TWO RESPONSE CHARACTERISTICS: (1) Fourth-order Butterworth or (2) simple R-C (transient free).
- ZERO-db INSERTION LOSS: All-silicon amplifiers provide unity gain passband response. 24 db per octave slopes per channel extend to at least 80 db.
- 90-db DYNAMIC RANGE: Low hum and noise (100 micro-volts) eliminate costly preamplifiers.

There's more. Write for complete data. Contact your Krohn-Hite Representative for an eye-opening demonstration.

OVERSEAS SALES OFFICES: BELGIUM, C. N. Rood s. a.; DENMARK, SC Metric A/S; FRANCE, Antares; GERMANY, Nucletron Vertriebs-GMBH; HOLLAND, C. N. Rood n. v.; ITALY, Dott. Ing. Mario Vianello; SWEDEN, Teleinstrument; ISRAEL, R.D.T. Elect. Eng. Ltd.; JAPAN, Shoshin Shoji Kaisha, Ltd.;



580 Massachusetts Ave., Cambridge, Mass. 02139, U.S.A. Phone: (617) 491-3211 TWX: 710-320-6583

Oscillators / Filters / AC Power Sources / DC Power Supplies / Amplifiers

SPEAK UP

Analog measurements Sir:

A brief comment on the "IC Idea" on the measurement of offset and bias currents by Jack Goldberg, [The Electronic Engineer, July, 1971, p. 56.]

The engineer should be certain that his circuit is as pictured and does not contain sneak paths to ground or to either supply (i.e., leads should be wellshielded and guarded). For example, if the leakage resistance to V_s were 10⁷ $M\Omega$, the resulting current could be 1.5 pA. If the leakage resistance to ground were 10⁴ $M\Omega$, the voltage at the + input would seek to settle out at 10 mV (with 1 pA bias current), and would be only 63% of the way after 10 s. Switch leakages (and of course, capacitor leakage) should also be low. Watch out for leaks across dirty IC headers!

One cannot stress too strongly the need for capacitors having low dielectric absorption (such as polystyrene, mentioned by Mr. Goldberg). For example, if one were so unwise as to use ceramic (typically 2%), and the switch was closed after the capacitor had been charged to 1 V, and immediately opened, the capacitor would tend to drift toward 20 mV (200 mV at the output), even if the amplifier's bias current was zero, while the charges within it returned to equilibrium.

> Dan Sheingold Analog Devices, Inc. Norwood, Mass. 02062

Medicine and profit Sir:

An associate and I have recently founded a company in Santa Clara, Calif., to serve the medical community in the San Francisco Bay area. We believe that though a substantial amount of equipment is being produced by various companies, there exists a lack in the more mundane, yet very important aspects of hospital/user staff training, safety inspection, maintenance, repair and coordination of user groups requirements.

Though as a company, we are, of course, profit oriented; as individual engineers, we have a keen interest in helping to develop any worthwhile idea with physicians, hospitals, or even other engineers.

Walt E. Feuss Pioneer Electronics 2366A Pruneridge Ave. Santa Clara, Ca. 95050

White House telecomm expert W. Hinchmann: 'Spectrum for sale?'

Data Terminals, Part 4— The most popular: CRT's, teletypewriters, & touch-tones.

> Data communications products

TEKTRONIX® GRAPHING TERMINAL shatters

SHARING

360 370'5

RONIX

excellence in information display

the price barrier

53950 01 1055

NEW 4010—The new Tektronix 4010 Terminal is an engineering and business oriented computer display terminal with interactive graphing and alphanumeric capabilities. It is hardware and software operational with a host of popular mini-computers, with IBM 360/370 systems and presently with over 20 timesharing systems.

NEW LOW-COST—Scientific, engineering and business managers will find the TEKTRONIX 4010 Terminal the best price/performance answer for single and multiple interactive graphing terminal needs. The price of a 4010 is only \$3950, or it may be leased for \$190/month including maintenance. Quantity discounts tumble costs to as LOW as \$3358 each for 20 or more.

NEW PLOT-10 This new package provides extensive software capabilities in graphing and application interface routines. It provides you with a series of modules from which you can select elements best suited to your particular operating environment and application. New PLOT-10 lets your computer display more information in less time at much lower cost than ever before.

NEW 4610—The new 4610 Hard Copy Unit produces fast, inexpensive, high-resolution, high-contrast, permanent copies of the graphic and alphanumeric information displayed on the 4010-1. The easy-to-handle 8½ x 11-inch DRY copies are most convenient for documentation, communication, recording and filing uses.

U.S. Sales Prices FOB Beaverton, Oregon

on Tektronix, Inc., P.O. Box 500, Beaverton, Oregon 97005 Circle Reader Service #25

MINIS



A spectrum marketplace?

Extensive study and debate about use of the radio spectrum has led to many new concepts, including spectrum pollution, waste, engineering, and monitoring, during the last decade. One particular concept which enjoys a widespread consensus is that there exists a "spectrum resource," whose allocation and use must be "optimized." However, there are widely divergent views on the exact nature of this resource, what constitutes its "optimum" allocation and use, and how that goal can best be achieved.

Some people view the spectrum resource as unidimensional, i.e., possessing only the frequency domain. Others attribute to it varying degress of multi-dimensionality. I have advanced the concept of the spectrum resource as a multi-dimensional "space" (electrospace) whose dimensions correspond to the several characteristics by which electromagnetic radiation from one source can be distinguished from that of any other.

Equally divergent views on what constitute "optimum" allocation and use of the spectrum resource are held by those concerned with spectrum use. The defense communicator considers the allocation and use which provide complete flexibility in meeting operational and contingency requirements to be the optimum. To the typical business user, it is the arrangement which allows him to maximize profits or minimize costs. The allocator sees optimum allocation as the one which lightens his work load or the pressures placed on him by existing and prospective users. And the communication engineer generally seeks the allocation and use which will maximize the information transfer capacity per unit of bandwidth or cost.

Because each of these optimization concepts reflects a particular value system, it is difficult to challenge any one of them. However, the economist has challenged their collective use, claiming it results in a series of sub-optimizations and inefficiencies rather than in overall optimization. Instead he suggests that the "optimum" is the allocation which maximizes the net benefit society realizes from the spectrum resource—a concept quite different from any of the others.

Introducing Walter R. Hinchman

On returning from the World Administrative Radio Conference held in Geneva, Switzerland, this summer, Walter Hinchman commented, "You lose in some areas, while you gain in others." A pragmatic approach on a meeting that set international boundaries for space communications for the next 10 years, and one reflected in this editorial on spectrum economics. At present, Hinchman, Assistant Director in the White House's Office of Telecommunications Policy, holds program management responsibility for broadband communications services, domestic satellites, communications carriers, and spectrum plans and policies. Previously, he assisted in the development of White House recommendations on domestic satellite systems, served on the President's Task Force on Communications Policy (radio spectrum management and domestic satellite communications), and worked as an engineer in government and private industry

Under existing mechanisms, spectrum resource use is allocated by Federal administrators operating under the vague objectives of serving the public interest, convenience, and necessity; supporting the national security; or protecting life and property. The economist contends that this approach does not facilitate the maximization of net benefits to society because it does not take into account the value the spectrum resource has for individual users or potential users. He also maintains that spectrum value can only be measured in economic terms, for only in that context can the user evaluate the comparative value of other resources or of non-radiating communications alternatives. Finally, the economist holds that no centralized system of value analysis is likely to serve as well as the marketplace in achieving the most efficient allocation of scarce resources.

These are powerful arguments which cannot be substantiated or refuted within the confines of this editorial, but it can be demonstrated that they are neither superficial nor of purely academic interest. For example, the introduction of domestic satellite systems and specialized communications common carriers, and the expanded use of mobile communications systems have been delayed for years in the regulatory process. These delays have cost the U.S. economy millions of dollars and an untold number of jobs by foreclosing investments which would have been made. While many factors have contributed to these delays, a major cause has been the uncertainty concerning the use of the radio spectrum and the possibility of harmful radio interference.

Simply stated, the way in which the radio spectrum is allocated has a major impact on economic growth and employment patterns in the communications industry. But unlike the other resources which this industry consumes, there is no mechanism in the spectrum allocation process whereby economic value can be taken into account.

The FCC has recently taken an important step toward incorporating economic values in the spectrum allocation process by establishing a sliding scale of license fees. This step is in many ways incomplete and imperfect, lacking as it does an exact measure of the amount of spectrum resource used or a measure of the actual value derived from that resource use. In addition to this step, others are needed, including the elimination of regulatory barriers to the entry of new radio services and to the direct transfers of spectrum rights among individual users and between government and non-government use. In the extreme, these mechanisms could take the form of a "free market" in spectrum resource rights, although it would be difficult to define clearly such rights in order to avoid centralized coordination. But the most important step will occur when the communications/electronics industry and its customers realize that the way to greater growth in radio services lies in some form of spectrum marketplace and that this is a necessary prerequisite to many of the sophisticated spectrum engineering approaches which have been suggested.

Watter Hinchman



Circuit quality... The Defense Communication Agency suggested to the FCC that leased circuit tariffs should contain "a clear indication as to what action the carrier will take to insure the circuit quality as ordered is actually provided on a continuing basis." DCA continued, "the advent of our sophisticated voice and data networks and associated switching and terminal equipment has tended to mask the degradation of individual circuits."

Government think tank... A mixed bag of electronic engineers, physicists, social scientists and others have quietly slid over from the Department of Commerce's Office of Telecommunications to the White House's Office of Telecommunications Policy. Given a far-reaching charter, these think-tankers, some 50 in number, will try to understand the needs of our society and how communications can help solve them. Top priority item: CATV.

Digital modulation inquiry... Reacting to the data comm explosion, the FCC has called for an inquiry into the use of digital modulation techniques in microwave radio operations. The agency stated that PCM systems might cause destructive interference to FDM systems, such as those used in private and common carrier setups now. Comments were requested by Nov. 15 and replies by Dec. 16.

Overseas data . . . The *Conference Europeane Des Postes* et *Telecommunications* (CEPT), the European telecomm group, recently commissioned a \$1 million market study on the future of data communications in Europe. The two firms jointly handling the study will be England's PA International Management Consultants Ltd., and Quantum Science Corp., Palo Alto, Calif.

Baby, it's cold out here... The Federal Communications Commission has instituted a telephone answering service for questions on the price freeze. For problems related to the communications industry and the price freeze, call area code 202, 632-7052 or 632-7030.

Doctor, **I've got a sick terminal**... A new service, called "Termicare," has been offered to Western Union Data Services Co. customers with ailing terminals. These customers may call Mahwah, N.J., without toll charge, to test and diagnose the patient.

The sky's the limit ... Beginning what has been estimated as a \$257 million system, the Board of Directors of Aeronautical Radio, Inc. gave the go-ahead for planning of two initial microwave segments. Speaking of the recent FCC decision and the planned air transport industry system, the ARINC chairman, John S. Anderson said, "The recent FCC action ... may open new opportunities in providing the most cost-effective systems. **Change of heart**...Just one year and two days after RCA's Robert W. Sarnoff pledged that, "We are determined to attain an industry rank second only to IBM in this country....RCA is prepared to commit whatever resources are necessary," the giant electronics firm left the general-purpose computer business. In addition to absorbing an estimated \$250 million loss, RCA will now channel its computer efforts into "the development, manufacture and marketing of specialized data communications systems... and specially designed business systems."

A challenge ... In asking for a modification of the FCC's new rules on microwave radio facilities, Western Union stated that industry could not supply either an i-f combiner or a hitless switch. Western Union elaborated, "To date, no equipment manufacturer has demonstrated the ability to supply... a switch or combiner, and ... no such component will be operational ... within at least the next three years."

Improved cable... Bell Telephone Laboratories reported a new low capacitance cable that permits signal regenerators to be spaced at $2\frac{1}{2}$ -mile intervals, instead of 1-mile distances. The cable, which is undergoing field-testing before implementation in the T-2 system next year, is said to offer lower crosstalk and lower signal loss.

Electronic mail... New York and Washington businessmen, tired of waiting days for important papers, can rely now on prompt electronic service, according to the U.S. Postal Service. Costing \$4.25 for the first page ($8\frac{1}{2} \times 11$ in.) and \$3.00 for each succeeding page, the new facsimile service will transmit mail "in hours rather than days," says a postal official.

Two digital communication test systems will be built by Tau-Tron, Inc. of Lowell, Mass., for ComSat, under a \$35,000 contract. They will test ComSat's global satellite communications system (now under development) under simulated noise, to measure errors at data rates from 1 to 120 Mb/s.

Bits and bytes...GTE International was awarded a \$6,500,000 contract for the first microwave communications system in the Republic of Central Africa.

Statistics of Communications Common Carriers for 1969 is available from the Superintendent of Documents, U.S. Government Printing Office, Wash., D.C., 20402 at \$1 a copy.

Nippon Electric Co. has been awarded a \$48,763 Intelsat contract to fabricate, test and deliver two FDM/PCM Codecs, to be used with experimental digital satellite communications equipment employing time division multiple access techniques.



HOW TO SAVE MONEY ON KEYBOARDS:

UNLOCK REALLY BIG SAVINGS WITH THIS NEW.



.. GOLD "CROSSPOINT" CONTACT KEY

ACTUAL SIZE

Gold "Crosspoint" Contacts plus simplified electronics enhance reliability and provide long life, low profile, low power consumption and low, low cost.

HOW TO DESIGN YOUR OWN KEYBOARD: Call or write

for the new six-page Cherry Keyboard Designer's Specification Sheet and the full-color Cherry Keyboard Brochure describing the reliable new Gold "Crosspoint" Key Module and Keyboards.



CHERRY ELECTRICAL PRODUCTS CORP.

3612 Sunset Avenue, Waukegan, Illinois 60085 • (312) 689-7600 Makers of patented Leverwheel/Thumbwheel Switches, Matrix Selector Switches, Snap-Action Switches and Keyboards.



If your 200-400 V requirement in 8-Amp Triacs includes **availability** Specify RCA-40668 and 40669

Right now, in whatever quantity satisfies your need, RCA 8-amp silicon triacs are in stock. These 200-V and 400-V units, employing a glass-passivated chip, have proved themselves in circuits throughout the world.

Gate controlled in all four modes, RCA-40668 and 40669 are packaged in plastic – RCA's own VERSAWATT configuration (TO-220AB). You select your choice in regular or formed leads for small size, light weight, and high efficiency in a broad range of applications – from dc-to-dc converters to circuitry for aircraft. Today's emphasis is fast delivery at common sense prices. Call RCA. While you are at it, ask about RCA-40868 and 40869, new 8-amp SCR's also available in VERSAWATT packaging.

For more information on RCA Triacs and SCR's, consult your local RCA Representative or your RCA Distributor. For technical data, write: RCA Solid State Division, Section 59K /UR13, Box 3200, Somerville, N. J. 08876. International: RCA, Sunbury-on-Thames, U. K., or P. O. Box 112, Hong Kong. In Canada: RCA Limited, Ste. Anne de Bellevue, 810 Quebec.



DC-6

DATA TERMINALS COURSE



DATA TERMINALS: Part 4

Arthur J. Boyle, Technical Editor

Up to now, our course has not been concerned with specific types of data terminals. This installment is going to remedy that situation. It is devoted to data terminals in their three most common forms.

Teletypewriters

The teletypewriter is a rare breed of cat. Basically an electromechanical device, it has been successfully adapted to the electronic world. Conceived and developed before World War I, the teletypewriter has a history of yeoman service in message communication systems spanning more than four decades before the modern computer even came on the scene. Finding widespread application as both an 1/0 device and a remote terminal, the teletypewriter has moved from the message environment to the data environment with scarcely a noticeable loss in stride.

Alphanumeric CRTs

If the teletypewriter is the workhorse among terminals, then the alphanumeric CRT terminal is the thoroughbred. Utilizing technologies far more suitable than teletypewriters for interfacing with high-speed computers, the CRT gives the user quick and convenient access to very large amounts of data. Its impact on industries, such as the airlines and brokerage houses, has been nothing short of phenomenal.

One of the biggest pluses the CRT offers is its ease of operation. Operators entering data can edit and correct before this data is ever transmitted. Preprinted formats can be displayed to guide the operator as to where and when each bit of information is entered. In addition, as an output device, the CRT can give you relatively large amounts of data at electronic speeds. Since the CRT does not give you hard copy directly, most systems use a combination of CRTS and some type of hard copy terminals.

Touch-tone terminals

We are all familiar with the most common example of touch-tone terminals, the Touch-Tone® telephones of the Bell System. Combining tone generating keyboards with an audio response capability gives you a computer communications system which is close to being the ultimate in human compatibility. The last article in this installment is based on just such a system designed by Wavetek Data Communications and installed at the Rohr Corp. plant in Chula Vista, Calif. The system includes over 400 touchtone terminals plus 70 CRT displays.

In the next installment, our course is going to look at some of the more advanced forms of terminal equipment. Among the topics we will cover are two of the hottest areas in data communications today, the non-impact printer and facsimile transmission equipment.

TELETYPEWRITER terminals

J.-Lee Wakefield, Teletype Corp., Skokie, III.

Among the definitions you will find for communication in Webster's Collegiate Dictionary is "a process by which meanings are exchanged between individuals through a common system of symbols." This must have been the definition which a certain young engineer, Frank Pearne, had in mind in 1902 when he conceived the first practical teletypewriter. Although Pearne himself lost interest in the project, his concepts were developed by the founders of Teletype Corp. and in 1912 Western Union and five railroads were using the teletypewriter to "exchange meanings through a common system of symbols." You will find further acceptance of his ideas in the records of the Chicago Police Force, which mentions the installation in 1922 of 37 Model 12 teletypewriters. As the story goes, all 37 were kept extremely busy trying to keep up with a number of well-known, not-to-mention infamous, citizens who populated the Chicago area during the 1920's.

Of course at that time teletypewriters were just that, typewriters with an ability to communicate over distance. Since then, however, they have grown in both complexity and flexibility, until today when they are probably the most widely used terminal in the data communications industry. No longer just a keyboard and a printer, most teletypewriters now include punched or magnetic tape recording, sophisticated control logic, and newer faster printers that bear little resemblance to the original typing mechanisms.

Regardless of sophistication, today's "teletypewriter" terminals include at most five main components that directly contribute to its communications capability. These are printer, keyboard, tape recorder, tape reader, and terminal logic. The proliferation of terminals available to the systems designer is mostly a result of combining these basic building block components into a variety of configurations, and offering them in a variety of speeds, codes, and flexibilities.

Choosing a terminal

When selecting a terminal, the first consideration is that of speed. Data terminals, in general, are divided into three speed classifications: standard, medium, and high speed. Teletypewriter type of equipment fit into the standard and medium speed ranges. Standard speed terminals operate in the range from 0 to 30 character/s; medium speed terminals from 30 to 480 char/s; and high speed terminals operate above 480 char/s.

To arrive at the optimum speed (or possibly speeds) for the system, you must know the volume of data going to and from each terminal location in the system; and the urgency associated with the data communicated to each location.

Another basic consideration is the choice of a communications language or code. There are two universally accepted communications codes, Baudot and ASCII, plus other codes which are either primarily data processing codes or are special communications codes for special interest groups.

The choice between one or the other code is basically a choice between a small and a large vocabulary. With the Baudot code, 58 characters and machine controls can be communicated. With ASCII, 128 characters and controls can be communicated. If the data is largely of the message variety, Baudot code is probably sufficient. But if the data is more complex, either as to the number of symbols or as to the number of machine controls required to format the data or control the communications procedure, ASCII may be the better choice.

Receive capability

A very important constraint on the system is the receive capability, if any, required for each location. You must decide whether a man-readable or a machine-readable output is required, or possibly both are needed at certain locations.

For a man-readable output, the choice is between a printout or a volatile display. With a printout output, there are page-width printouts and tape-width printouts. Tapewidth printout can be used, however, at a savings in paper costs, where the data is in a highly redundant format, such as stock quotations.

If your system calls for the page-width printout, the next choice is between impact and non-impact methods of printing. Non-impact printers are faster than impact printers, but cannot produce copies of the printout. Consequently there will be a tradeoff between the need for speed and the need for copies, if both are required.

For the machine-readable option, you have a choice of media to consider: punched paper tape, punched card, or magnetic tape. Magnetic recording is more expensive, both the tape itself and the recording terminal. But magnetic recordings are reusable; and they are also much more compact, since the recording density is much greater. The other side of the coin is with punched cards or tape, short recordings can be economically recorded on separate cards or lengths of tape. Short recordings, however, cannot be economically recorded on separate magnetic tape cartridges. The investment in cartridges would be too great. In choosing between punched cards and punched tape, remember that cards provide the room to hand-write additional unrecorded information, and lend themselves more readily to hand sorting, than do lengths of punched tape. Also, if the data is printed as well as punched, the printing on tape is harder to read since it must be squeezed between the holes on punched tape but is alloted an area of its own on punched cards. On the other hand, recording data on punched cards can be wasteful. Seldom do recordings come out to be card length, so either the remainder of the card is wasted if the recording is less than card length, or the remainder of the next card is wasted if the recording runs longer than card length. With punched tape recording, each recording is exactly as long as it needs to be.

Send capability

The fundamental decision regarding the send capability of a terminal is whether manual or record entry is required. Manual entry is a direct way to communicate. Record entry is indirect in that manual entry must precede it. But record entry is more efficient in that errors can be seen and removed prior to transmission, without wasting valuable transmission time.

Record entry terminals are also efficient in that the transmission takes place at maximum terminal speed instead of maximum typing speed. Also, with recording capability, data can be recorded and batched during business hours and transmitted after business hours to take advantage of the lower after hours transmission charges.

For manual data entry, there are several types of keyboards from which you may choose. These are alphanumeric keyboards, numeric-only keyboards, and alphanumeric with numeric cluster keyboards. If the terminal uses the Baudot code, the choice is restricted to an alphanumeric keyboard, whose format operation will be familiar only to a trained teletypewriter operator. With ASCII code, the choice is between alphanumeric, of a format familiar to any typist; numeric-only, familiar to an adding machine operator; and alphanumeric with numeric cluster, familiar to a typist with a keypad telephone dial. The decision is based on the type of data to be entered and the operator's training.

Error control

In trying to control errors, here are some figures you must consider. Operators cause one error per every 1000 characters that they keyboard. The transmission facilities add to this one error per every 10,000 characters, and the terminals add to these one error per every 100,000 characters. Obviously, the largest source of errors is the terminal operator. Operator errors can be reduced with training, and experience, and in some cases with equipment. Terminals are available with optional operator control features which alert the operator to block out improper format or erroneous character sequence. Still other schemes involve record verification via double entry of the data, by the same or different operators.

In order to catch transmission errors, many terminals are available with optional error detection devices. Such devices include error flagging data with the data being communicated. The vertical parity scheme, for example, adds a parity bit to the bits that represent a character during its transmission. Should an odd number of bits change states during the transmission, the parity bit will indicate character errors due to transmission distortions.

Other, more effective, error check schemes are available. Horizontal and spiral parity schemes, for example, check for probable errors by adding an entire check character for a certain number of characters in the transmitted data. The receiving terminal, equipped for the scheme, compares this check character against its own computation of what the check character should be. If the computed check character does not agree with the received check character, the entire block of characters sent since the last check character is declared erroneous and is re-sent. Still other schemes are available, at the price of increasing sophistication, and accuracy. How powerful an error checking scheme you should choose depends on how devastating an error in your data will be. Costly errors dictate sophisticated error control hardware; inexpensive errors do not warrant the expense.

Alphanumeric CRT terminals

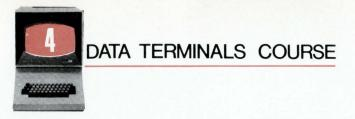
Troy S. Adcox, Bunker-Ramo Corp., Trumbull, Conn.

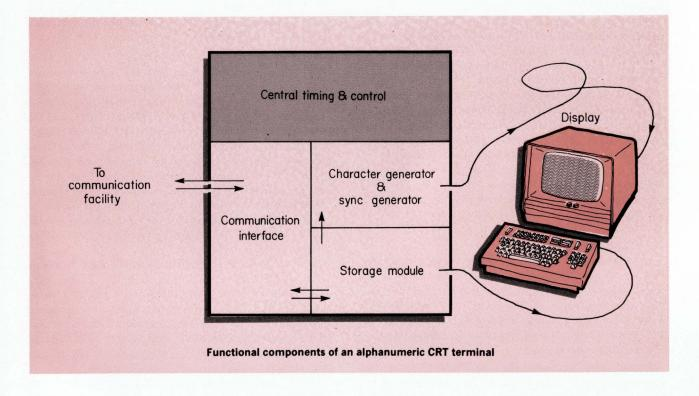
Since CRT terminals were introduced to the commercial user several years ago, their growth has been explosive. Almost all phases of teleprocessing use one or more of the many available models.

The early pioneers in the CRT field were the commercial airlines. Reservation and other similar inventory functions were being served by CRT terminals as early as 1963. Other industries soon discovered the versatility of these terminals and thus began the phenomenal population growth of the alphanumeric CRT terminal. Now it is common to see CRT

terminals in banks and brokerage houses, on factory floors, in warehouses, at nursing or laboratory stations in hospitals, on executive's desk or anywhere that requires speedy access to a data base.

The A/N CRT terminal is a normal evolutionary step up from mechanical devices such as the teletypewriters. It has the basic elements of a teletypewriter: an alphanumeric keyboard for data entry and a display area for output. The other elements that make up an A/N CRT terminal are a character generator, communication adapter, storage modules, and video/sync drivers. Hard-copy printers can





be slaved to the terminal, if permanent copy is required.

The advantages over the electromechanical devices are numerous. The sending and receiving of data can be accomplished at computer speeds in local environments and at full line speeds for remote locations. Most commonly used communication facilities are 1200 baud asynchronous and 2400 baud synchronous, although 4800 baud is gaining in popularity as the quality of modems and lines improve. Some 9600-baud systems exist today and will undoubtedly be common in the near future.

The keyboard functions are simple and lend themselves to the operator's needs. The ease of editing and making corrections simply by overtyping, erasing, or just moving data from one field to another, makes the job of reducing errors an easy task. Local buffering of the messages in the terminal allows the operator to perform the necessary verification and corrections off-line without taking computer or communication time. Only after the message has been composed and verified, does the operator depress the SEND or TRANSMIT key and cause the data to be sent to the computer at high speeds. Costly errors are eliminated before they reach the system.

The CPU can pre-format the screen with fixed headings such as name, customer number, etc., with tab points, leaving spaces to be filled in by the operator. The cursor or entry marker is automatically repositioned to the next field after the proper number of characters have been entered. Individual characters or entire fields may blink to alert operator to errors or other critical conditions. The speed and ease of operation permits order entry clerks, customer service representatives, etc. to create, retrieve and update records of a central data base while the client is still on the phone.

Of the several types available, your keyboard should be selected with your application in mind. The typewriter-oriented keyboard is required for extensive data entry and text composing applications. Other keyboards have the keys arranged in a block formation, i.e., from A through Z. Non-typist personnel such as nurses, doctors, clerks, and executives adapt better to these simple layouts. Keyboards with numeric clusters are useful for applications requiring numeric input. System application and editing keys are integral parts of the keyboards and should be conveniently located. Sending commands to the program by depressing one function key eliminates the thought and time required for a multiple keystroke instruction.

The display area uses a phosphor-coated cathode ray tube. Some of the available displays use commercial television tubes, but others use specially designed displays. The latter are usually of a better quality because environmental factors such as lighting and contrast are taken into consideration in the design.

Local storage can be core, delay lines, or Mos chips. The early units used magnetostrictive delay lines, which at that time were the most economical. Dynamic MOS RAMS have recently become inexpensive enough to be used. Data is recirculated in storage synchronized with the refresh rate of the CRT. The modular storage units can be expanded to meet the display requirements.

Communication adapters are of two basic types. Serial

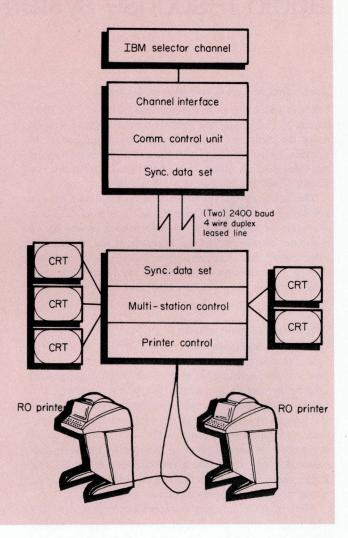
How many yen to the dollar?

The CRT terminal has found its way into a wide variety of data communications systems. A typical example (although the application may be somewhat atypical) is the CATS (Computer Assisted Trading System) installed at American Express International Banking Corp.

The system supports the American Express traders who deal in the buying and selling of foreign currencies. It is not at all unusual for these traders to turn over up to a million dollars of foreign currency during one transaction. In so volatile a business, up-to-the-second information is an absolute necessity.

The system itself consists of four CRT terminals operating on-line with an IBM 360/65 located two blocks away. Traffic between the two locations is carried by a 2400-baud synchronous line which is duplexed to provide backup. Through the terminal keyboard, each trader can call up the latest information to establish his position in any currency by reviewing the screen. A fifth CRT terminal is used to verify all trades and a

A fifth CRT terminal is used to verify all trades and a pair of receive only printers complete the system. The printers provide contracts on-line and are used to prepare various checks, ledgers and positions off-line.



adapters that interface to modems use standard (EIA RS-232-C) signals. Modem controls and delays must be handled by the adapter. Parallel adapters can connect directly to the computer input/output channels such as the selector or multiplexer of the IBM 360/370. Operating in bit-parallel mode in a local environment allows high-speed transfer of data between the terminal and computer.

Selecting a terminal is a logical process. First, you should analyze the job that the CRT will serve and itemize the required and desirable features. Simple, uncluttered keyboards and crisp, stable displays are absolutely necessary for the operators. Standard and reliable communication disciplines are required by the system network. Flexibility and optional features should be analyzed closely by the system programmers. The supplier must be reliable and capable of servicing the product he sells. After analyzed closely and compared the sells.

ing your requirements and the capabilities of the terminal, only then can a cost justification program begin.

The system can make use of both single station and multi-station units in the same network. The single station can serve locations requiring no more than one CRT and one hard-copy device. A multi-station configuration can cluster as many as 36 terminals and several hard-copy printers to one control unit. The CPU can send a general poll to the control unit instead of individually polling the terminals. This technique eliminates unnecessary traffic on the communication lines.

The alphanumeric terminal will very soon relinquish the spotlight to the more glamorous and intelligent terminals on the horizon. However, it will remain a very vital part of the teleprocessing industry for many years to come, much as the teletypewriter has survived the electronic revolution.



The touch-tone terminal audio response system

Joel Naive, Wavetek Data Communications, San Diego, Calif.

There is a sleeping giant among data terminals. We're referring to the touch-tone* terminal, and it could well become the most used terminal of all before the end of this decade. Touch-tone terminals have two very important advantages over all other types of terminal equipment: simplicity of use and substantially lower cost.

The advantages of the touch-tone terminal as a data entry device are obvious. However, in the typical data communications environment, we also need a means for the computer to respond to the operator at the terminal. In most cases, this is accomplished visually by means of a printer of some kind, or a cathode ray tube. With touchtone terminals, however, the computer can "talk" to the operator.

The audio response system

A typical audio response system consists of the terminals, the communications equipment, the audio response unit and the central computer. Tone-coded data is generated by the user on an ordinary touch-tone telephone or on special touch-tone terminals. This data is sent to the central computer over voice-grade switched lines or over a dedicated communications network. The computer returns the answer in digital form to the Audio Response Unit where it is converted into a spoken message by automatically assembling words, numerals, letters and phrases which have been pre-recorded on an audio drum.

Modern audio response systems have large vocabularies and offer a great number of computer access channels, making it possible for many users to simultaneously communicate with the central computer. As an example, the Rohr Corp. has an audio response system with over 400 touch-tone terminals. At 3:30 each afternoon, in less than 3 minutes, over 1,000 Rohr employees sign out using touch-tone terminals. Each receives back a cheery "OK" from the central computer with the average transaction taking less than 5 seconds.

Touch-tone terminals

Just about everyone is familiar with the pushbutton telephone offered by the Bell System under the name of Touch-Tone[®]. One of its most important features is that it can be used for entering data as well as voice messages which gives every home, office, hotel room, gas station, etc., the potential of becoming an on-line computer data entry/retrieval station.

 $^\circ$ Touch-tone is a registered trademark of the American Telephone and Telegraph Co.

In addition to the telephone, a number of companies are offering special touch-tone pads to input data for computer-controlled audio response systems. These compact terminals, designed for desk-top operation, are small and light enough to be carried in a briefcase.

Touch-tone terminals generate audio frequencies each time a key is depressed. A typical example is the numeric terminals which use a multi-frequency coding system consisting of two groups of four frequencies each, permitting up to 16 separate button combinations. Numeric characters require the depressing of only one button, while alphabetic characters require two or three depressions. Wavetek recently developed the industry's first alphanumeric touchtone terminal. It has 49 keys and contains all the letters of the alphabet, numerals 0 through 9, punctuation marks and special characters for inputting data to the computer via an audio response system. This simplifies the use of such response systems in areas where quantities of alphanumeric input data must be generated.

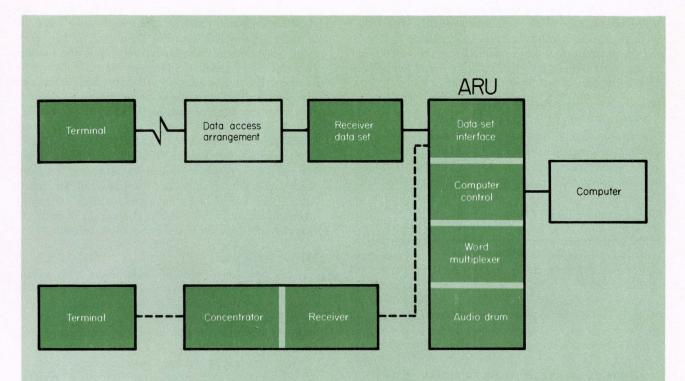
The Audio Response Unit

The general-purpose controller for a voice-response computer/communications system is the Audio Response Unit (ARU). Linking the computer multiplex channel and the receiver data sets, it provides voice response (and in some instances, ASCII code) to the remote terminals.

Various methods are used to generate the voice response. Some ARUS employ photographic film strip techniques, a few use digital-to-analog conversion schemes, and others utilize magnetic audio drums. In Wavetek systems, the ARU is a fixed head-per-track magnetic audio drum with individual words pre-recorded on separate tracks. A single ARU handles up to 64 input/output lines and has a vocabulary of up to 256 words.

The Audio Response Unit accepts inquiries or data from the remote terminals and transmits it to the central computer under control of a teleprocessing monitor program. After the required processing, the computer constructs a response message which is transmitted to the ARU where it is interpreted one character at a time. Each character identifies a unique word pre-recorded on the analog drum. The associated word is extracted from the drum and transmitted to the terminal originating the transaction. The sequence in which words are transmitted to a terminal is controlled by the computer application program which constructs the response message. The vocabulary (either male or female voice) is chosen by the user from words associated with the planned applications.

Our experience with Rohr Corp. on their audio response system points out that relatively few words are required to



This block diagram shows a typical audio response system. The solid portion is the equipment complement for operation over the switched telephone network. The dashed path is a typical system for private line operation. The color boxes represent the equipment nor-

mally supplied by Wavetek. We have included the terminal in this category, although this is not necessarily the case. The system can also accommodate Touch-Tone® phones, CRTs or teletypewriters.



This touch-tone terminal includes a full alphanumeric keyboard. The built-in speaker for the audio response system can be seen on the upper left portion of the unit.



handle many transactions. Each day over 3,000 people use this system for labor and attendance records. The system is also used to keep track of thousands of parts being built, work-in-process inventory control, tool tracking and engineering change orders, just to name a few. Over 50,000 individual transactions are made daily on the system with a total vocabulary of just 96 words.

Receivers for the switched network

There are a number of communications equipment configurations available depending on such factors as the size and application of the system and whether it is to operate over private lines or over the public switched telephone network. When the system operates over the switched telephone network, the receiver contains multiple data sets, each independently controlled by the computer transmission control program. Each receiver data set is linked to the telephone network through a Data Access Arrangement (DAA), providing tone detection and demodulation of signals received from the remote terminal over common telephone lines.

When a terminal initiates a call to a receiver data set, a transmission circuit is established between the terminal, DAA, receiver, ARU and computer. Each character is transmitted to the data set as the user enters information. As the characters are detected, they are demodulated and transmitted to the ARU. Response words are received from the ARU following an instruction from the control program, which places the data set in a transmit mode. As each word is accepted, it is transmitted to the terminal. As instructed by the control program, the receiver continues to switch between receive and transmit modes until the terminal is disconnected.

Concentrator receiver for private lines

This type of unit concentrates or switches incoming calls to idle receiver data sets in addition to performing all the functions of the receiver described above. When a terminal initiates a call, the concentrator detects an off-the-hook signal as a request for service. It makes the connection between the terminal and the first available receiver data set, signals that the connection is made, automatically generates terminal identification, and proceeds to the next available receiver, data set and requesting terminal.

The concentrator/receiver can also operate as a remote unit, concentrating or switching incoming calls from a remote facility to idle receiver data sets located at the central computer site. Each concentrator line and receiver data set is linked to leased telephone lines through a Data Access Arrangement.

Receiver/controller

This unit performs all of the functions of the receiver data set. However, in addition, it can switch an Audio Response Unit line from a calling terminal to a supervisor control station and make a voice connection between the terminal and the supervisor. When the computer transmission program issues an attendant instruction, the calling terminal is disconnected from the ARU line and the supervisor control stations are signaled. When a supervisor control station responds, the ARU line is connected to the responding supervisor for visual display and the supervisor is connected to the calling terminal for voice communication. This type of receiver/controller is very useful in applications such as banking or credit verification when the computer answer is a "maybe," requiring further interaction between the clerk at the remote station and a supervisor at a central location. Supervisor control stations may be equipped with a CRT display and a switchboard, making it possible for the supervisor to answer requests for assistance from the computer and at the same time, converse with the audio terminal user. In operation, the receiver/ controller signals the supervisor control stations that assistance is required. The first available supervisor to answer this request takes the call by operating a lighted patch board. When a supervisor answers a call, all request lights go out and an in-use light goes on at the answering station. If two supervisors answer at once, the switchboard automatically gives one of them control of the call.

Mixing terminals

As we mentioned previously, one of the main advantages of an audio response system is the low cost of remote touch-tone terminals. This, of course, means that for a given price an audio response system can have far more remote stations than systems using CRT displays or teleprinters.

Audio response is flexible, however, since more expensive terminals such as CRTS, teleprinters or alphanumeric pads can be integrated into the total system in areas where more detailed information is required or a permanent record is needed. An example is a bank system where low-cost numeric touch-tone pads are located at every desk, counter and teller station, with a smaller number of CRT displays or teleprinters strategically placed. A person wishing to make an inquiry dials the computer as though making a common telephone call. Once this is done, the caller receives a ready tone indicating connection with the computer. The caller now enters inquiry information through the touch-tone keypad. The application program analyzes this information and constructs the appropriate output message which is transmitted as voice to the telephone terminal originating the inquiry. A typical response message might say "Account balance overdrawn." In cases where a complete account profile is desired, the response can be on the CRT displays or teleprinters.

Summary

On-line computer audio response systems have a lot going for them. They offer simplicity and economy and the spoken word is fast and to the point. The touch-tone telephone is the simplest, most economical remote terminal of them all.

All of this means that audio response makes it feasible for a company's computer communications network to be within arm's reach of hundreds, or even thousands, of people who need to input data regularly and receive answers back immediately, regardless of where they are physically located with respect to the central EDP center. In fact, the on-line audio response system utilizing large numbers of touch-tone terminals and a fewer number of CRT displays, might well be the beginning of a true paperless society.



VOICE AND DATA MODEM

You can use the Model DVM 1300 to simultaneously transmit data and a quality voice channel over the same single telephone channel. It has a data capacity of 1300 b/s in addition to the voice channel. Phonplex Corp., subs. of Instrument Systems Corp., 410 Jericho Tpke, Jericho, N.Y. 11753.

Circle Reader Service #250

PORTABLE FAULT ISOLATOR

The Model 220 has an audible line



monitor which allows you to hear normal and changing line or data conditions. It also displays bit or block error counts to eliminate the need for "clock watching" and calculations to determine error rate. You can use it at rates up to 330,000 b/s with either synchronous or asynchronous modems. International Communications Corp., 7620 N.W. 36th Ave., Miami, Fla. 33147.

Circle Reader Service #251

103-COMPATIBLE UNITS

This line of 103-compatible, plug-in modems and acoustical couplers is designed specifically for OEM built-in applications. The single circuit-board assemblies provide any combination of acoustic or direct access interface in originate only, answer only or answeroriginate modes. Novation, Inc., 18664 Topham St., Tarzana, Calif. 91356.

Circle Reader Service #252

DATA MODEM

Because it makes extensive use of LSI, the 1200/5-150 modem can offer you a direct replacement for the Bell 202-C in one 4 in. square PC card. The modem is primarily intended for half-duplex operation at 1200 b/s with a supervisory channel of 5 b/s. Penril Data Communications, Inc., 960 Thompson Ave., Rockville, Md. 20852.

Circle Reader Service #253

CRT TERMINAL



The Model 440 Data-Screen features a 72 character line—24 line screen with a display capacity of 1728 characters (or switch selectable 80 character/line— 1920 character display). The unit is a direct plug-for-plug Teletype replacement. TEC, Inc., 9800 N. Oracle Rd., Tucson, Ariz. 85704.

Circle Reader Service #254

TWO COLOR VIDEO MONITOR

This 14-in. monitor, the SDM5305-C14, uses a new two-color, shadow



mask CRT. The CRT features electronic driving circuits, finer electron beams, and a high-density shadow mask containing almost double the number of holes in previous masks. The monitor can display 80 alphanumeric characters/line and over 3000 characters in a single frame of data. GTE Sylvania, Electronic Tube Div., Johnston St., Seneca Falls, N.Y. 13148.

Circle Reader Service #255

DATA REPEATERS

The PULSECOM series of interfacing and hubbing modules interface circuits and terminal equipment of the same or different operating characteristics. Four basic models provide for hubbing, for interfacing lines and/or equipment at interface locations or at any interconnecting point, and for extension of capability of a dc operated facility. Pulse Communications, Inc., 5714 Columbus Pike, Falls Church, Va.

Circle Reader Service #256

MOS KEYBOARDS This line of rigidly constructed mos



keyboards uses a metal mounting panel to support "Snap-Lock" data keys. Offering flexibility of key layout, the new MOS keyboards can be designed to exact requirements using MOS or TTL logic circuitry, with double shot legend buttons available in a variety of sizes, colors and legends. Electrol, Inc., 26477 N. Golden Valley Rd., Saugus, Calif. *Circle Reader Service #257*

MOS/LSI RCVR/XMTR

The UART (Universal Asynchronous Receiver/Transmitter) features full duplex asynchronous operation for digital data, TTL compatibility and a dc to 10,000 baud rate. The receiver section will process an asynchronous serial data stream, check for parity and frame timing, and convert the data bits to a parallel format. The transmitter section is constructed to convert parallel input data into serial asynchronous communication format, adding start, stop and parity bits. American Micro-Systems, Inc., 3800 Homestead Rd., Santa Clara, Calif. 95051.

Circle Reader Service #258

PORTABLE A/N TERMINAL

The Source 2002 is a complete battery powered, portable data recording



and transmission terminal in a briefcase. The unit has full alphanumeric capability, a strip printer, and a special option which provides two way communication with an EDP center. MSI Data Corp., 1381 Fischer Ave., Costa Mesa, Calif. 92627.

The RAM built by hindsight.

Being the first 1024-bit MOS RAM, the 1103 was quickly designed into many systems. (A big reason we wasted little time second sourcing it.)

At the same time, we (along with many others) felt that there was plenty of room for improvement in terms of cost and performance on an overall system level.

Hence, we're now building our very own 1024-bit MOS RAM, the vastly superior MM 5260.

Like the 1103, our MM 5260 comes with chip-select.

Unlike the 1103, the thoughtfully designed MM5260 features a Tri-State logic common data I/O structure with TTL-compatible on-chip decoding and an internal sense amplifier. Plus precharge decoding to reduce system power dissipation significantly.

On a *system* level, the results speak for themselves: A power dissipation savings of almost 66% (two standard supplies versus three supplies); a 100% reduction in the number of overhead circuits; and a 200% savings in overhead costs. All without sacrificing system speed or performance.

Finally, the new MM 5260 comes in a 16-pin dual in-line package and is available for immediate delivery.

(Realizing the hard-core realities of phasing out an existing format, we will also continue to act as a volume supplier of the MM1103.)

All of which means that there's now only one place you need to write, phone, TWX or cable when it comes to 1024-bit MOS RAMs:

National Semiconductor Corp., 2900 Semiconductor Dr., Santa Clara, California 95051. Phone (408) 732-5000. TWX: (910) 339-9240. Cable: NATSEMICON.

(Hot-off-the-drawingboard Dept.: In a blatant attempt to become the most respected name in RAMs, we will soon announce a couple of highly interesting 2048-bit MOS RAMs.)



DC-16

THIS MONTH'S IDEAS	PAGE
Multivibrator covers 1 Hz to 1 MHz	. 58
Latch circuit provides noise immunity	58
Polarity inverter uses a dc voltage	60
Pulse differentiation with DTL gates	60

VOTE for the one you like best Write the number of the Idea you like best in the box on the inquiry card and send it to us.

SEND us practical, reproducible ideas that are original with you and which have been implemented with linear or digital integrated circuits. If we publish your idea, you win a check for \$25.00. If our readers vote your idea the best of the issue in which it appears you will receive a check for \$50.00.

Submit your IC Ideas to: Alberto Socolovsky, Editor THE ELECTRONIC ENGINEER Chestnut & 56th Sts. Philadelphia, Pa. 19139

HOW YOU VOTED

Receiving the largest number of your votes as the outstanding Idea of our June 1971 is-sue is "Sinusodial frequency halving." The winning Idea was authored by Mr. Marvin K. Vander Kooi. Mr. Vander Kooi has an exten-sive background in applications engineer-ing, particularly in the operational amplifier area. At the time he submitted this IC Idea to us, he was employed by Fairchild Semi-conductor, in Mountain View, Calif. Since that time he has made a change and is now at National Semiconductor. at National Semiconductor.



CIDEAS

Multivibrator covers 1 Hz to 1 MHz

Richard T. Scarpulla, Excellon Industries, Torrance, Calif.

This circuit is a relatively standard multivibrator, with one addition. The 100 pF capacitor across the feedback resistors extends the control range of the relatively small RC network.

The circuit shown operated up to 4 MHz, but is sensitive to stray capacitance above 1 MHz. Adding a 3 pF compensation capacitor reduced the maximum frequency to 1.5 MHz.

You will find the circuit an excellent testing device where a wide frequency control range is needed. The low end is limited by the practical size of C_2 . The high end is a function of the frequency response of the device you use.

To vote for this IC Idea, circle 907 on the Reader Service Card.

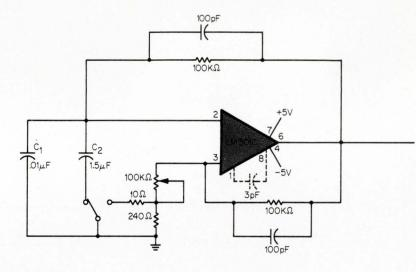
Latch circuit provides noise immunity

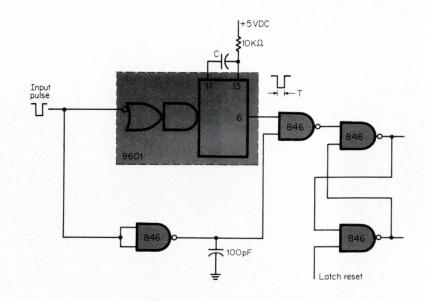
S. R. Martin, Teletype Corp., Skokie, III.

This circuit needs a pulse of predetermined minimum length to set the latch. You will find it useful in rejecting noise, since any pulse less than time T will not activate the circuit.

The minimum length pulse which will set the circuit is determined by the *RC* combination. For $\mathbf{R} = 10 \text{ k}\Omega$, the value of C is determined by C = T/3.424, where C is in pF, is > 10³ pF and is non-polarized. The time *T*, is the desired minimum length pulse and is in ns.

A high to low transition at pin 1 of the 9601 gives you a high to low pulse of length T at the output. If the input pulse is longer than T, two highs are seen at pins 4 and 5 of the 846, causing its output to go low and





setting the latch. If the input pulse is shorter than T, pin 5 of the 846 goes

low before pin 4 goes high and the circuit will not activate.

To vote for this IC Idea, circle 908 on the Reader Service Card.

HEIPOT BREAKS THE HALF BEALS BUILDER THE HALF BALL BUILDER BARBAGER

1155

But there's also that dependable Helipot quality and performance, plus things you don't get elsewhere. Like our resistance and slider stability ... change is less than 0.5% in the first 1,000 operation hours, progressively less thereafter. Impressive, when the life expectancy exceeds five years' continuous duty under full-rated power. And the Series 72 sealing – compatible with wave soldering, low-viscosity potting, and board washing even with chlorinated solvents.

Add the wide range of values, $\pm 100 \text{ ppm/}^{\circ}\text{C}$ tempco, and off-the-shelf availability from 17 nationwide stocking points and what have you got? The best reasons in the world for requesting complete specs and data on this breakthrough line of Helipot cermet trimmers. Do it now — it won't cost you a cent.

INSTRUMENTS, INC. HELIPOT DIVISION FULLERTON, CALIFORNIA HELPING SCIENCE AND INDUSTRY IMPROVE THE QUALITY OF LIFE.

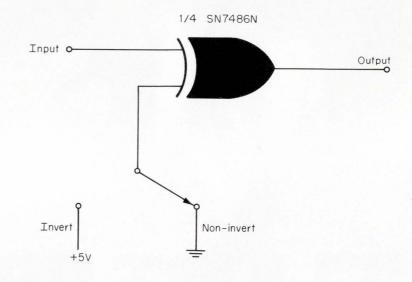
Beckman[®]

Polarity inverter uses a dc voltage

Curtis Sewell, Lawrence Livermore Laboratory, Livermore, Calif.

You may find this simple circuit a handy addition, especially when building test equipment. In this type of application, it is often desirable to include a pulse polarity inverting switch that allows you to select positive or negative pulses. If you use the most obvious method and switch an inverter in and out of the circuit, the switch is included in the signal path. The resulting stray capacitances can cause degradation of the pulse.

This circuit uses a single exclusive-OR gate and changes the dc voltage at one input so the gate either inverts or does not invert. The result is a switchable inverter with no pulse degradation.



To vote for this IC Idea, circle 909 on the Reader Service Card.

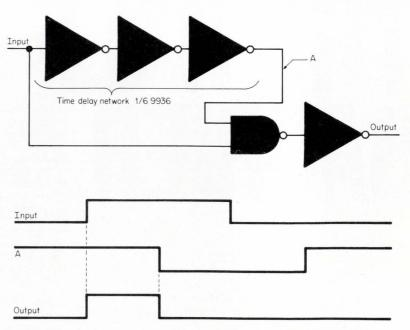
Pulse differentiation with DTL gates

Norton Markin, Elta Electronics Industries Ltd., Ashdod. Israel

Many applications require differentiated pulses to clock flip-flops, reset logic or initiate a sequence of action. The conventional approach is to use an RC circuit to do this differentiation. With this scheme, you use only DTL circuits and eliminate the need for discrete components.

The input pulse is first sent through a time delay network consisting of a number of inverter stages. The resulting pulse, which is the delayed complement of the input, is then ANDEd with the input. The output from the circuit is therefore a positive pulse which occurs at the leading edge of the input. The pulse width in the circuit shown can vary from 45 to 140 ns, as calculated from the min. and max, propagation delays of the 9936 inverter.





A screwdriver is all you need to hook up to most P&B relays

The new Potter & Brumfield socket system with screw terminals gives you a whole new world of relays to choose from.

How?

By converting octal and quickdisconnect tab termination relays to screw terminals.

Quickly. Simply. Our system comes complete with mounting channel. Brackets. Retainers. Spacers. And sockets made of virtually indestructible Lexan.

Think of it!

Now you can use newer, more sophisticated relays.

Just as compatible as the ones you've been using. And every bit as reliable.

But they cost less. And take up less space.

(You probably can save as much as 75 percent of the space you're now using.)


This is just part of what's possible with P&B's new socket system.

To find out more, write or call Potter & Brumfield Division,

AMF Incorporated. Princeton, Indiana 47670, (812) 385-5251.

Or talk to your local P&B distributor or representative.

POTTER & BRUMFIELD



Dynatech Panel A*ss*emblies Are ready when you are

There's a simple story about why Dynatech delivers your custom back panel assemblies when you need them ■ For the past several years, we've been solving connector and interconnection problems on a custom basis. That in itself is not so unique ■ However, there was one thing we had that put us ahead. Our capabilities permitted the production of precision interconnection devices in any quantity on short notice. Part of this accomplishment came from building one of the most completely automated connector manufacturing facilities in the industry ■ Today, our flexibility encompasses all sizes, shapes and degrees of panel complexity with the common need for trouble-free operations. Working to your specifications or designed for you by our engineering department, we can consistently shave weeks off what many consider normal delivery times. And at no premium in cost ■ Time is only one advantage Dynatech offers. There are many others ■ For complete information,

contact your local Dynatech engineering representative or call: (714) 547-6559. Dynatech Corp., 1225 E. Wakeham Avenue, Santa Ana, California 92702

Dynatech Custom Panel Assemblies

Mounting planes: PC board, aluminum and laminated aluminum Connectors: card edge, DIP socket and custom Terminations: wrap tail and dip solder Options: hand, semiautomatic and automatic wiring; bussing systems, input-output cabling, polarizing keys, card guides, ground and voltage connections, selectively gold plated contacts, and more.



NEW PRODUCTS

New mini has ROM microprocessor

Though the 2100A may look simply like a more powerful 2116 to the outside world, this new general-purpose minicomputer from Hewlett-Packard has innards vastly different than those of its predecessors.

In fact, it is different than any of its mini competitors in that the 2100A has a microprocessor in the heart of its control section; and this microprocessor which gives the machine its power and unique features—is built with ROMS, not with hardwired diode matrices.

The computer within

The microprocessor controls the communications between the input storage, arithmetic and logic unit output, and control portions of the machine. Thus, it is an inner computer that implements the operation of program instructions, and retains full systems compatibility (including software and interfacing) with HP's previous machines—the 2114, 2115, and 2116.

The inner computer is a 196-ns, microprogrammed processor that uses a 24-bit microinstruction. Microcoding is in a three-operand format and stored in 1024 words of non-destructive read-only memory. (These ROMS are bipolar ICS with a 75-ns access time.)

The 2100A's processor uses 256 words of read-only memory; but the ROM storage has 1024 words available. So you can use three-quarters of the ROM storage for future needs: you can incorporate special instructions, add macro instructions, hardware functions, and so on. In short, you can expand the 2100A to meet your future needs and

you can tailor it, should you like, to facilitate a particular class of applications.

Cores still here

The 2100A's mainframe memory is an HP-designed three-wire, folded-planar core structure that includes parity generation and checking. The microprocessor provides page-oriented addressing (1024 words/pg.), with two pages of direct addressing and indirect addressing to all pages.

Memory modules provide 4k, 8k, 12k, 16k, 24k, and 32k-word configurations without additional power supply or cabinetry. Cycle time is 980 ns, and word length is 16 bits, with a 17th parity bit.

Input/output

The 2100A can use all of HP's 49 (so far) interface cards. Equipment interfaces to the computer via plug-in cards in the machine's mainframe.

There are 14 I/O channels, and an extender increases this to 45 channels. An optional multiplexed I/O lets you connect 56 devices to a 2100A I/O channel through your own controller.

Normally, data moves over an 1/0 bus between the peripheral gear and the 2100A's memory via two working registers (A and B, 16 bits each). As an option, should you need higher speed or program-independent transfers, direct memory access (DMA) is available.

With DMA, two channels are dynamically assignable to any of the 45 $_{L/O}$ channels. Operating in a cycle-stealing mode, DMA provides a maximum datatransfer rate of 1 MHz Maximum blocks of 32k words can be transferred.

Interrupts are multilevel priority based, and the location of the interupt processing subroutine may be anywhere in memory. Within three machine cycles after an interrupt, transfer may be made to an interrupt processing subroutine, and the return linkage stored in memory.

Getting it all together

The 2100A inherits a wide range of software packages, including assemblers, compilers, operating systems, and subroutines. Plus, of course, all of HP's peripherals and 1/0 interface kits.

In short, the 2100A is a powerful mini; its microprocessor provides, as standard features, such things as extended arithmetic instructions, powerfail interrupt with automatic restart, memory parity check with interrupt, and memory check.

The cost? It's all yours for \$3750, without memory. A 4096-word memory—Model 12884A-001—adds \$3500. For more information, contact Inquiries Manager, Hewlett-Packard Co., 1601 California Ave., Palo Alto, Calif. 94304. (415) 493-1501.

Circle Reader Service #275

IC SOCKET ADAPTERS

These adapters are used for mating discrete components with dual-in-line sockets. The family includes 2 8-pin, 1 12-pin, 2 14-pin, 2 16-pin, and 1 18-pin adapter. Cambridge Thermionic Corp., 445 Concord Ave., Cambridge, Mass.

Circle Reader Service #276

MODULAR POWER SUPPLIES

Series B supplies come in five case sizes with dc outputs from 1 to 200 V and from 50 mA to 10 A. Line and load reg. are 0.1% and ripple 1 mV rms for most models. From \$60.00 to \$190.00 ea. Acopian Corp., Easton, Pa. 18042.

Circle Reader Service #277

SS TIME DELAY MODULES

These relays operate from 10 to 250 Vac or Vdc with factory preset delays from 1-300 s. Packages include axial lead, plug-in, and PC mounting. As low as \$6.25 ea. in small quan. TDR Electronics, 19 Burnside St., Bristol, R.I.

NEW PRODUCTS

One package for the basic measurements


A new class of digital instrument, the Multimeter-Counter, is in production at California Instruments Co. in San Diego. The CALICO Model 8420 is the first to have pushbutton selection of voltage, resistance, and frequency in one instrument. It is designed for general purpose field service or laboratory use and costs \$695 each.

The 8420 is a 4½ digit multimeter with 50% overrange. It has four ac and dc voltage ranges from 1-1,000 V full scale, five ohms ranges from 1k-10M Ω , and four frequency ranges from 10 kHz to 10 MHz. All ranges are protected to 200 V, minimum. You can connect the inputs to a wall socket and select ranges without damaging anything.

Frequency is automatically counted at voltages from 0.1-250 V rms. There is a sensitivity control for measuring noisy signals. Voltage and resistance integration times are 100 ms, and frequency takes one second. Accuracy is 0.01% for 30 days at 25° C ± 10 C, or for 90 days at $\pm 5^{\circ}$ C.

The three-step integration and ratiometric measurement techniques are used in all ranges, i.e., the external (unknown) resistance, voltage, or frequency is compared to an internal reference. This maximizes common circuitry and

DIP READOUTS



"Dynamic Duo" matching readout consists of the Dip 1050-Digital (a 7segment device which can be mounted into a std. 0.300 in., 14-pin dual-in-line socket) and the Dip 1050A-Alphanumeric (a full 16-segment device which can be mounted in a std. 0.600 in., 24pin dual-in-line socket). Both units operate on 1C compatible 5 V providing 7000 ftL brightness. Pinlight Div., Refac Technology Development Corp., 1275 Bloomfield Ave., Fairfield, N.J. 07006.

Circle Reader Service #280

64

The circuit commonality for voltage and frequency measurements is best understood by looking at the three-step timing diagrams. Zero adjustment is automatic during to. When voltage is measured, the unknown voltage charges a capacitor during t1, which is the time it takes the reference clock to fill an internal counter. The unknown voltage is disconnected from the integrator input and a reference voltage of opposite polarity discharges the capacitor. The counter counts reference clock pulses until 0 V is reached. The reference voltage is chosen such that when the unknown voltage is equal to full scale, $t_1 = t_2$. A lesser unknown voltage causes t2 to be some fraction of t1 proportional to full scale. The count stored during t2 is read directly as voltage by adjusting the decimal point.

Voltage was read, but time was measured. To measure frequency, the clock is switched in and out instead of the voltage, and the reference voltage used above charges and discharges the capacitor so that $t_1 = t_2$. The time it takes the clock to fill the counter is still t_1 . The known frequency is counted during t_2 ; as

minimizes redundant components. One A/D converter and amplifier are common to many circuits. A 1 MHz crystal oscillator clocks all functions. The precision resistors used in the ohms circuits are also used in the voltage circuits.

The high circuit commonality simplifies servicing. All four measurement functions are packaged on one PC board, which can be removed from the

HIGH SPEED RELAY

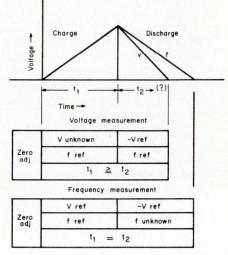
The HGQ is an ultra-high speed mercury wetted relay with low noise and bounce free operating characteristics. Response time at nom. coil power is <950 μ s. It can be driven to 500 Hz with a minimum of jitter. Contact noise settles to <5 μ V in 2 ms. C. P. Clare & Co., 3101 Pratt Ave., Chicago, Ill. 60645.

Circle Reader Service #281

SCRs

IR140 and IR141 scrs feature fast switching with unusually low losses. They also have fast turn-on time, and high re-applied dv/dt capability. Minimum critical dv/dt is 200 V/ μ s. International Rectifier Corp., Semiconductor Div., 233 Kansas St., El Segundo, Calif. 90245.

Circle Reader Service #282




long as it is less than the full scale frequency, its count is proportional to full scale and is read out directly as frequency.

housing by loosening two screws. Normally, at least 17 calibration points are needed for a 17 scale meter. The 8420 has only 12.

Price is \$695 each. Add \$50 for rack mounting. Delivery is from stock to 30 days ARO. California Instruments Co., 5150 Convoy Ct. San Diego, Calif. 92111.


Circle Reader Service #279

METAL CORE CIRCUIT BOARD



This PC board accomplishes heat dissipation and conduction functions plus all the normal PCB functions in one integral component. Called Metal Core Circuit Board, (MCCB), it lets you operate circuitry at power dissipation levels several times that possible with common epoxy boards while maintaining the same rise above ambient without having to use heat sink/dissipators. International Electronic Research Corp., 135 West Magnolia Blvd., Burbank, Calif. 91504.

Circle Reader Service #283 THE ELECTRONIC ENGINEER • Nov. 1971



It's as versatile as a PDP-8.

As far as we can tell, there's a PDP-8 computer doing every job that's ever been done by a mini-computer.

We have them in steel mills. Nuclear reactors. Automotive plants. Hospitals. Laboratories. Newspapers. Businesses. All over the place. All over the world.

So it should come as no surprise to learn that the PDP-8 is the most

popular minicomputer ever made. In fact, more PDP-8's are installed every month than all the other minis put together.

Of course, it takes more than versatility to make the PDP-8 so popular. Having more than sixty peripherals to pick and choose from helps, too. As does PDP-8's library of software. It's the biggest collection of minicomputer software in the world. And all the big computer company backup we offer doesn't hurt either. Over fourteen hundred sales / service engineers, for example.

But a lot of it must go back to what you learned as a kid: That there's nothing like something that'll do almost anything.

Digital Equipment Corporation, Maynard, Massachusetts 01754. (617) 897-5111.



DIGITAL VOLTMETERS by the originator...



Circle Reader Service #35

LAB NOTRIVENTO

PROGRAMMABLE WORD GENERATOR

The Model 1602 is intended for variable word length applications such as memory core testing, memory exercising, and logic stimulation. It has 16 independent channels, each with a basic 16-bit word capability. Each bit or series of bits can be repeated independently, from 1 to 99 x 10° times. Bit start and stop points are both manually controllable and remotely programmable to allow variable word length for complex pattern generation. E-H Research Laboratories, Inc., Box 1289, Oakland, Calif. 94604.

Circle Reader Service #284

COMPUTER INTERFACE

The Model 67 interface package includes an interface card that fits any 1/0 slot of Hewlett-Packard and other compatible computers. Also included are cable, connectors and softwear (paper tape), required to operate the system. The interface was designed primarily to provide "plug-in-and-operate" capability to the Model 605 and 606 programmable waveform generators, but can be adapted for use with other programmable instruments simply by using different software. Exact Electronics Inc., 455 S.W. 2nd Ave., Hillsboro, Ore. 97123.

Circle Reader Service #285

TRANSIVERTER

The LAB 210 Transiverter combines the ac measuring characteristics of an oscilloscope with the reading simplicity



of a DVM. The unit will operate on either external signals or an internal clock as a 10-bit A/D with word rates from dc through 2 MHz. One available option makes it a combination A/D and 100-word memory, while another option makes it an A/D and transient detector capable of displaying the maximum or minimum of a transient pulse. Still another option makes it a combination A/D and D/A. Computer Labs, 1109 S. Chapman St., Greensboro, N.C. 27403.

Circle Reader Service #286

PLUG-IN CURVE TRACERS

The 5CTIN curve tracer is a plug-in unit for the 5100-Series oscilloscope systems that displays characteristic curves of small-signal semiconductor devices with power levels up to 0.5 W. A variable collector/drain sweep produces a maximum peak voltage of at least 250 V, and a base/gate step generator produces up to 10 calibrated current or voltage steps. \$350.00 Tektronix, Inc., Box 500, Beaverton, Ore. *Circle Reader Service #287*

THE ELECTRONIC ENGINEER . Nov. 1971

Heath/Schlumberger?

That's right ... Heath/Schlumberger. A new name in design-quality, factory assembled and calibrated instruments.

The "Heath" part of our name comes from being a division of that well known manufacturer of kits. But we don't make kits. In fact, Heath/Schlumberger is an entirely separate operation.

The "Schlumberger" (pronounced Shlum-bear-zhay) part of our name comes from being a member of that world-wide corporation devoted to measurements of many kinds. Schlumberger is one of the leading European manufacturers of electronic instrumentation.

With that background, you can see why we are producing stateof-the-art, ready-to-use, instrumentation ... comparable to some of the best in performance ... but with better performance/price ratios.

So when you are ready to buy electronic instruments, check the growing Heath/Schlumberger line.

We're the group to watch.

To order or receive additional information, write Dept. 520-25.



Heath/Schlumberger Scientific Instruments Benton Harbor, Michigan 49022

A. SM-104A 80 MHz counter. BCD output. 1 MHz TCXO with 1 ppm/yr. stability. \$500.

B. EU-205B solid-state strip chart recorder. 23 speeds, 30 in/min. to 0.2 in/hr.; 18 calibrated ranges, 1 mV to 500 V full scale. 0.5 sec. pen response. 0.1% tracking accuracy and linearity. Completely programmable. \$675.

C. EU-70A solid-state dual trace scope. DC-15 MHz. Complete dual trace capability. Triggered sweep. 18 calibrated time bases. X-Y capability. \$595.

D. SM-105A 80 MHz counter. Same as SM-104A above but without BCD output and uses a 1 MHz crystal with ± 10 ppm/yr. stability. \$350.

E. EU-81A function generator. Sine, square and triangle wave output. 0.1 Hz to 1 MHz. Linear dial. External voltage control. \$245. EK-308



MCRONORLD

AUDIO POWER AMP ICS

These two audio power amplifier ICs are aimed at the consumer products market. The MFC9020 is rated at 2 W output



and is housed in an 8-pin stagger-lead plastic package with two heat dissipating tabs. The MFC6070 is the 1 W version and is supplied in a smaller 6-pin stagger-lead case. Input impedance is in the order of a megohm, and only 200 mV input is required for full output. Total harmonic distortion averages about 1% at rated output. Prices, in quan. of 100-up, are MFC9020, \$1.56; MFC6070, \$0.95. Technical Information Ctr., Motorola Inc., Semiconductor Div., Box 20924, Phoenix, Ariz. 85036.

Circle Reader Service #288




DUAL N-CHANNEL FETS

The SMF3954, SMF3955, SMF3956, and SMF3958 are the first in a family of dual monolithic, N-channel, field effect transistors. The series is a direct replacement for the 2N3954 and the 2N5452 series but have much better thermal tracking characteristics over a broad range of operating currents and temperatures. Some of the applications for the series include video amplifiers, ultra low drift amplifiers, low noise differential amplifiers, and very high input impedance differential amplifiers. Solitron Devices, Inc., Box 1416, San Diego, Calif. 92123.

Circle Reader Service #289

73,728-BIT MEMORY CARD

The SF418 is a 72-chip MOS-RAM memory card, containing



a random access memory of 73,728 bits plus all electronics for address and data registers, and refresh and timing controls. It is available in bit/word configurations of 4,096 x 18, 4,096 x 16, 8,192 x 9 and 8,192 x 8, and carries a single unit price of \$1,859 or approx. 2.5c/bit, with OEM quantity discounts. When a customer takes delivery of his 200th SG418 card, he will also receive at no extra charge, complete art work, manufacturing drawings, test procedures and vendor parts lists. Signal Galaxies, Inc., 6955 Hayvenhurst, Van Nuys, Calif, 91406.

Circle Reader Service #290

MONOLITHIC MOS DRIVERS

The MH0026/MH0026C are two-phase drivers designed to drive the big, new MOS random-access memories and shift registers at maximum speed. Six of these devices can run all the precharge and input address lines of a 100,000-bit RAM memory array. Pulse rate is typically 5 MHz with rise and fall times < 20 ns when the driver is pushing a 1200 pF load. Loads near 2000 pF can be driven 2 MHz with rise and fall time < 25 ms. With light loading, the rate climbs to 10 MHz and the rise and fall times drop to 10 ns. National Semiconductor Corp., 2900 Semiconductor Dr., Santa Clara, Calif. 95051.

Circle Reader Service #291

POWER DRIVER IC

You can use this device, the 540, in applications such as driving complementary output transistors in audio power amplifiers, positive and negative voltage-regulator solenoids, relays, controlled current sources, and ultrasonic equipment. Featuring a 13 mA typical standby current, the driver can provide typically more than 120 mA output. It will drive any type of load, whether resistive, inductive, capacitive, or a combination. Signetics Corp., 811 E. Arques Ave., Sunnyvale, Calif. 94086.

LOW-POWER 64-BIT MEMORY

The Am31L01 has a power dissipation of 35 mA and has an access time of 70 ns typical. The Schottkydiode memory is organized 16 words by 4 bits, and is suited for scratch pad and high-speed buffer memory applications. Advanced Micro Devices Inc., 901 Thompson Place, Sunnyvale, Calif.

Circle Reader Service #293


CMOS COUNTER

The SCL54004 is functionally interchangeable with the CD4004 and equivalent types but features an accessible eighth stage, higher speed and synchronous rather than ripple-carry counting. The price is \$5.75 in quan. of 100. Solid State Scientific Inc., Montgomery, Pa. 18936.

Circle Reader Service #294

BEAM-LEAD LINEAR ICS

These eight new linear devices feature



beam leads and sealed junctions. Included are an op amp, a general purpose transistor array, a differential cascade amp, a diode array of six matched diodes, a general purpose transistor array, a dual independent differential amp, a general purpose pnp transistor array and an op amp (internally compensated). RCA Solid State Div., Somerville, N.J. 08876.

Circle Reader Service #295

FET FOLLOWER OP AMP

This differential FET input op amp, the FST-160 A/B, settles to 0.01% of full scale (± 10 V) within 0.6 μ s max., when used as a follower amplifier. A min. CMRR of 20,000 and 100 V/us slew rate make it a logical choice for a wide band differential amplifier, a programmable buffer or many high speed noninverting applications. Dynamic Measurement Corp., 6 Lowell Ave., Winchester, Mass. 01890.

Circle Reader Service #296

256-BIT RAM

IM5523 and IM5533 are fully decoded, bipolar RAMS in a 256 x 1 organization. They feature on-chip address decoding, chip select and a 60 ns access time. The IM5533 has an uncommitted collector output, while the IM5523 provides a three-state output. Intersil, 10900 N. Tantau Ave., Cupertino, Calif. 95014.

Circle Reader Service #297

INSTRUMENTATION AMPS



Designed to provide precision amplification of low-level signals in the presence of high common mode noise, Models 4251 and 4252 have a CMRR of 80 dB min. (A = 100, balanced source). Other features include a 30 M_Ω common mode input impedance, 2 µV/°C offset drift and a bias current drift of <1 nA/°C. Teledyne Philbrick, Allied Dr. at Rte 128, Dedham, Mass. 02026.

Circle Reader Service #298

CALCULATOR ON A CHIP

The TMS1802C is a standard onechip calculator logic circuit. The basic calculator logic unit consists of a 3520bit read only program memory; a 182bit RAM; a decimal arithmetic logic unit and control, timing, and output decoders. The package is a 28-pin plastic DIP. Texas Instruments Incorporated, Inquiry Answering Service, Box 5012, MS/308, Dallas, Tex. 75222.

Circle Reader Service #299

PRECISION COMPARATORS

The HA-2111 Series of voltage comparators operates at current levels of 50 mA with voltages as high as 50 V. You can use them with supply voltages ranging from ± 15 V to a single +5 V power supply, with an input bias current of 60 nA. Harris Semiconductor, div. of Harris-Intertype Corp., Melbourne, Fla. Circle Reader Service #300

The 'Answer Manual' for those who apply, specify or purchase **Crystal Filters**



Table of Contents includes: materials on Filter Theory; Parametric Inter-dependence; Practical Considerations of Packaging vs. Performance; Specifying for Optimum Design; & Design Trade-offs for Maximum Performance/Minimum Cost.

Prepared by network designers who have pioneered the evolution of the modern crystal filter, this Bulova 'Answer Manual' contains all you need to know to Select, Specify and Optimize Modern Crystal Filters. Details the procedures to follow to get ... • best performance per dollar • best performance per unit/weight . lowest cost for given requirement • highest quality, regardless of design. If your business is circuit designing, you need the Bulova Answer Manual "Selecting, Spec-ifying, Optimizing Modern Crystal Filters." The cost to you of only \$3.00 will more than be made up by the man-hours and materials saved. Just fill out the request form below so that you can start saving immediately.

	FREQUENCY
ŬТ	
	s Division of Bulova Watch Co., Inc.
-20 Woo	dside Ave., Woodside, N. Y. 11377
	NER MAR BER HER KER HER HER HER HER SE SE SE
	A WATCH COMPANY, INC. DNICS DIVISION
61-20 W	oodside Avenue, Woodside, N. Y. 11377
Gentlen	nen:
	like to order a copy of your 'Answer
	'entitled ''Selecting, Specifying, Op- g Modern Crystal Filters.''
Check	
	D0 is enclosed.
101 40.0	
Name	
Firm	
Street	
City, Sta	ate. Zip

NEW PRODUCTS

PUSHBUTTON SWITCHES



New P3 series miniature moistureproof snap-action switches have < 10 m Ω contact resistance and over 1 million cycle mechanical life. Rated 10 A, res.: 5 A, ind. Higher than normal (120 g) contact pressure. Otto Controls Div., Otto Engineering, Inc., 36 Main St., Carpenterville, Ill. 60110.

Circle Reader Service #302

COMPACT TCXO

New compact JKTCXO-7 is a low cost, low power TCXO providing excellent characteristics for time base applications. Three series offer a stability selection of $\pm 5 \times 10^{-7}$ (-15° to +70°C); $\pm 1 \times 10^{-6}$ (0° to +70°C); and $\pm 5 \times 10^{-6}$ (-40° to +70°C). As low as \$42.50 ea. (1000 pc quan.). CTS Knights, Inc., Sandwich, Ill. 60548.

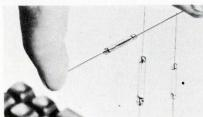
Circle Reader Service #303

PHOTOBAR DETECTOR

New photoconductor called, a PB photobar detector, is for use on hybrid networks or PC board applications where you must monitor wideband or long length. Three basic materials are offered, with peak spectral responses at 515, 575, and 625 nm. \$9.20 ea. (500 quan.). Allen-Bradley Co., 1201 S. 2nd St., Milwaukee, Wis. 53204.

Circle Reader Service #304

KEYBOARD REED SWITCH



The low-profile, Mark 6 is a Form A, spst switch, that can reduce the overall height of the key assembly. Glass enclosure length is only 0.560 in., and glass diameter 0.105 in. \$0.69 ea. (1000 quan.). Hamlin, Inc., Lake Mills, Wisc. 53551.

Circle Reader Service #305

LIQUID CRYSTAL READOUTS

Six new developmental reflective- and transmissive-type liquid crystal readouts are for numeric display applications. They can be interfaced easily with cos/ MOS ICS, feature low power drain, high readability under amb. light conditions (including direct sunlight), and a special plug-in type design without external leads. \$25.00 for TA8032 and TA8034; \$75.00 for TA8040 through TA8043. **RCA Solid State Div.**, Somerville, N.J. 08876.

Circle Reader Service #306

PRESET SWITCH



This Johnson Coded ½ in. dia. rotary switch is for use with cos/Mos divide by "N" IC counters. It is available in a 1pole or a 2-pole version of the Series 50. Grayhill, Inc., 543 Hillgrove Ave., La Grange, Ill. 60525.

Circle Reader Service #307

HEAT SHRINKABLE TUBING

Type ST100 is a thin-walled flexible tubing made from high temp. PVC, with a continuous duty rating of 105°C. It meets MIL-I-23053B/2 as well as the applicable portion of Mil-I-0310. Cole-Flex Corp., 91 Cabot St., West Babylon, N.Y. 11704.

Circle Reader Service #308

BI-DIRECTIONAL COUNTER

Series 800 counter provides an accurate digital display of shaft position of incremental shaft encoders. It has a LED display for long operating life and TTL ICS for high noise immunity. Encoder Products Co., 1240 Logan Ave., Costa Mesa, Calif. 92626.


Circle Reader Service #309

POWER SUPPLY FOR IC'S

Model 50A, a miniature (3 x 4 x $6\frac{3}{4}$ in.) dc supply is for 1c's, logic circuits, and test equipment. Eleven models are available 3 to 30 V, 2 to 5 A. Electrostatics Inc., 7718 Clairemont Mesa Blvd., San Diego, Calif. 92111.

Circle Reader Service #310

7 AND 13 BAR DISPLAYS



These numeric and alphanumeric displays feature 6, 12, and 24 in. character heights in either 7 or 13 bar configuration. They are well suited for information displays, and system status boards. Inputs are TTL compatible. Power Technology, Inc., Box 4403, Little Rock, Ark. 72204.

Circle Reader Service #311

DUAL-OUTPUT CONVERTERS

WW4.0 series units convert 115 Vac, 400 Hz power to any desired dual output voltage between ± 3 and ± 30 Vdc at full load current of 4.00 A/output. Abbott Transistor Laboratories, Inc., 5200 W. Jefferson Blvd., Los Angeles, Calif. 90016.

Circle Reader Service #312

SOUND-LEVEL METER

Model SPL-103 is a completely selfcontained sound-level meter that is useful for rapid surveys and checks on noisy environments. It can be used either directly on the site or remotely with its detachable microphone placed in areas where the danger sound-level is exceeded. Columbia Research Labs, Inc., McDade Blvd. & Bullens Lane, Woodlyn, Pa. 19094.

Circle Reader Service #313

INSTRUMENT ENCLOSURE



"Flip Top" cabinet has a retractable viewing surface that provides additional "read-off" space. The "Flip Top" section is activated by slight pressure applied to the front edge of the hood. Normal pressure on the unit will return it to its closed position and secure it in place. Bud Radio, Inc., 4605 East 355th St., Willoughby, Ohio 44094.


Circle Reader Service #314 THE ELECTRONIC ENGINEER • Nov. 1971 For quick information use the reader service card inside the back cover.

INDUSTRIAL REED RELAY

Offered in both latching and nonlatching versions, the Series R relay has a mechanical life of more than 1 billion operations, bifurcated contacts for increased reliability, high sensitivity, and fast response for operation to 500 Hz. Babcock Electronics Corp., 3501 N. Harbor Blvd., Costa Mesa, Calif. 92626.

Circle Reader Service #315

MOS/LSI PACKAGE



This 40-lead Cer-Dip MOS/LSI edge mount package is for quick plug-in and interchangeability in high-density circuit applications. It has a thick film die attach area, which eliminates the need for the costly gold perform. Owens-Illinois Electronic Materials Group, Box 1035, Toledo, Ohio 43601.

Circle Reader Service #316

IC BOARDS

Boards come in any shape, size, or configuration. V_{cc} and ground planes are plated on opposite sides of the boards with optional or committed V_{cc} /ground pins. Scanbe Mfg. Corp., 3445 Fletcher Ave., El Monte, Calif. 91731.

Circle Reader Service #317

SPRAYABLE DIELECTRIC

Castall 343 is a conformal spray coating for use between semiconductors and heat sinks. It has a low thermal resistance of 0.2° C/W, and a high dielectric strength of 1000 V/mil. About \$15.00 a qt. Castall, Inc., Weymouth Ind. Park, East Weymouth, Mass. 02189.


Circle Reader Service #318

FLUX FOR MICROELECTRONICS

Here is a non-spattering, low fuming, mildly activated flux, especially designed for micro-electronic uses. Microflux No. 5004 is applied by brushing, dipping, spraying and other normal methods. Alpha Metals, Inc., 56 Water St., Jersey City, N.J. 07304.

Circle Reader Service #319

SOLID-STATE LAMP



Solid-Lite[®] red light emitting lamps use the high efficiency electroluminescence from gallium phosphide diodes to obtain bright, wideviewing-angle properties. Type OSL-3 lamp has an optical power output of 225 μ W, equivalent to 4.5 millilumens, at 15 mA. OPCOA, Inc., 330 Talmadge Rd., Edison, N.J. 08817.

Circle Reader Service #320

SS RELAY

Model 640-1 Seren DIPTM is a fully isolated, bipolar output, totally ss relay in a TO-116 dual-in-line package. The spst, four terminal device is capable of bounceless switching up to 0.1 A @ 50 Vac or dc, and at switching rates up to 100 kHz. \$4.45 ea. (1000 pc quan.). Teledyne Relays, 3155 W. El Segundo Blvd., Hawthorne, Calif. 90250.

Circle Reader Service #321

DIP HEAT SINKS



These heat sinks are for 14- and 16pin DIPS. The 6007A is a two-piece unit that provides for heat removal from both top and bottom surfaces of the DIP. The one-piece 6010, 6011, and 6012 sinks can be bonded to the top of the DIP with thermally conductive epoxy after assembly. Thermalloy Co., 8717 Diplomacy Row, Dallas, Tex. 75247.

Circle Reader Service #322

LOW PROFILE KEYSWITCH

MOD 220 has both audio and tactile feedback along with the ability to accomplish up to 10-level diode encoding and rollover within the keyswitch. Average bounce is $<25 \ \mu s$. Universal Technology, Inc., 29 Commerce Ct., Verona, N.J. 07044.

Circle Reader Service #323





Solitron's MSD-8256

A tiny all solid state high output noise module offering grassy, gaussian noise of unusually uniform spectral density, with an output of 1 to 1.5 vac into 200 ohms. Operates from 10 KHz to 200 KHz within ± 3 db, and from 50 KHz to 150 KHz within $\pm 1/_2$ db. Maximum current flow only 75 milliamp. Functions from -30° C to 100°C with a maximum ± 3 db output variation.

Other units with differing package designs, dimensions and inputs available, from 10 Hz to more than 8 GHz, operating over narrower and broader bandwidths. Modules with peak to rms ratios of 5:1 — or higher on special order. Write for additional information.

Solitron Devices, Inc.



NEW PRODUCTS

WIREWOUND TRIMMER



TPW and TPS series OhmitrimTM trimmers have a nominal 1 W rating and are offered in values ranging from 10 to 20 k Ω . Model TPW is lead-screw operated and Model TPS is slide operated. Ohmite Mfg. Co., 3601 W. Howard St., Skokie, Ill. 60076.

Circle Reader Service #324

FLEXIBLE CABLE SYSTEM

Here's a lightweight, flexible cable system that minimizes emi/rfi/emp by effectively reflecting or attenuating radiation of electromagnetic and electric (E&H) fields. The system is easily modified and field repairable. Amphenol SAMS Div., Bunker Ramo Corp., 9201 Independence Ave., Chatsworth, Calif. 91311.

Circle Reader Service #325

HYBRID TRANSISTOR

The J01001 provides 70 W of CW power in a broadband fixed tuned circuit over any 70 MHz increment from 30 to 200 MHz. Guaranteed specs are 70 W at 180 MHz, 28 Vdc; 6 dB gain; 70% eff.; 146 W diss.; and infinite vswr at 60 W, 28 V. \$67.50 ea. (100 pc. Quan.). TRW Semiconductor Div., 14520 Aviation Blvd., Lawndale, Calif. 90260.

Circle Reader Service #326

NEEDLE RELAYS



Series 372 glass reed relays occupy only 0.02 in.³, measure 0.19 in. in dia. and weigh only 1.1 g. Contact rating: 7 Wdc @ 150 V or 250 mA; contact resistance: 100 m Ω ; release time: 0.06 ms @ rated voltage. Wheelock Signals, Inc., 273 Branchport Ave., Long Branch, N.J. 07740.


Circle Reader Service #327

CONTROL KNOBS

Designed for multiple-turn controls, these two new spinner-type knobs are available in diameters of either 1.764 or 2.262 in. The RB-67-4-CT- M and RB-67-5-CT-M knobs may be ordered for either ¹/₄ or ³/₈ in. shaft sizes. Rogan Brothers, Inc., 8025 N. Monticello Ave., Skokie, Ill. 60076.

Circle Reader Service #328

PRINTED CIRCUIT CONNECTOR



Most important feature of this twopiece metal-to-metal connector family is a new low withdrawal force (1 to 6 oz.) Varicon^{-TM} hermaphroditic contact which meets the requirements of Mil-C-55302. Series 8219 has contacts on 0.050 in. centers. Connector sizes are 18, 30, 36, 42, 54 and 72 contacts. Elco Corp., Willow Grove, Pa. 19090.

Circle Reader Service #329

LED CARTRIDGE LITE



TEC-LITE L-1015 directly replaces incandescent cartridge lamps without circuit modification. It is available in five models covering 5.0, 6.3, 10.0, 14.0 and 24 V supplies. \$1.25 ea. (500 to 999). TEC, Inc., 9800 N. Oracle Rd., Tucson, Ariz. 85704.

Circle Reader Service #330

WIDE CAVITY PACKAGES

You can now get wide cavity 28- and 40-lead composite Mos packages with up to 44% more chip area. Both the AISPak brand packages are now available with 0.240 in.² cavities to accommodate the increasing use of larger chips. They are 0.040 in. deep. American Lava Corp., Chattanooga, Tenn. 37405.

Circle Reader Service #331

SNAP-ACTION SWITCH



Series 513 DPDT snap-action switch comes in both momentary and alternate action models. The switch circuit is insulated from, and independent of, the lamp circuit. Dialight Corp., 60 Stewart Ave., Brooklyn, N.Y. 11237.

Circle Reader Service #332

CIRCUIT BREAKERS

Hydraulic-magnetic breakers (Series AM1 and series JA) provide economical over-current protection, without nuisance tripping, for tape drives, printers, and other DP equipment which require high-magnitude and sub-harmonic starting surges. Heinemann Electric Co., 133 Magnetic Dr., Trenton, N.J. 08602.

Circle Reader Service #333

NUMERIC DISPLAY



The EP3 is a 7-segment display with single plane, wide angle viewing. It has a 0.70 x 0.295 in. overall size, 500 ftL at 20 mA brightness and a low 480 mW power consumption. \$11.00 ea. (100 pcs). European Electronic Products Corp., 10150 W. Jefferson Blvd., Culver City, Calif. 90230.

Circle Reader Service #334

CLOCK OSCILLATOR



The CO-238 DIP-compatible oscillator drives 10 TTL loads at any freq. in the 3-30 MHz range. It provides stability better than $\pm 0.0025\%$ over 0° to 70°C. Vectron Laboratories, Inc., 121 Water St., Norwalk, Conn. 06854. *Circle Reader Service #335*

THE ELECTRONIC ENGINEER . Nov. 1971

LINEARS FROM RAYTHEON SEMICONDUCTOR.

OP AMPS

702 Wideband Amplifier
709 General Purpose
725 Precision
741 General Purpose
747 Dual 741
748 Uncompensated 741
4709 Dual 709
101 General Purpose

107 Compensated 101 108 Precision*

4558 Dual 741 (Available in mini-DIP)

4531 High Slew Rate4131 Precision4132 Micropower

INTERFACE ELEMENTS

710 High Speed Comparator 711 Dual High Speed Comparator 9622 Dual-Line Receiver 7520 Series Core Memory Sense Amplifiers

4431 Dual-Line Receiver

1414 Dual 710 with strobes 1488 Quad Line Driver / EIA Compatible*

1489 Quad Line Receiver / EIA Compatible*

VOLTAGE REGULATORS 723 Precision Positive / Negative

109 +5V Voltage Regulator*

RAYTHEON LINEARS ARE AVAILABLE IN ALL POPULAR PACKAGES:

Plastics — 8-pin mini DIP; 14 and 16-pin DIPs

T Pak — TO-3; 8 and 10-pin TO-5 Ceramic — 14 and 16-pin DIPs; 10 and 14-pin flat packs When you need a linear IC of any kind, give us a call. We've got what you want. We're stronger than ever in both proprietary and off-the-shelf linear circuits.

And that's not our only strength. Raytheon Semiconductor has changed. Our new technical team is deeply involved in development programs to provide new design tools. New digital analog interfacing that allows active switching and amplifying. Greater integration of external parts in voltage regulators. Super Beta process for precision op amps.

If you haven't been keeping up with us lately you've got a surprise coming. Write for more LIC information and see.

Raytheon Semiconductor, 350 Ellis Street, Mountain View, California 94040. (415) 968-9211.



RIP THIS PAGE OUT AND TACK IT ON YOUR WALL. YOU CAN USE IT.

fact

this fully loaded, high-performance DMM equals or exceeds the performance of any other comparable DMM,

yet costs you 50% to 80% less.

The three major circuit advances incorporated into our Tri-Phasic[™] Digital Multimeter eliminates 3 of the 4 principal sources of error found in all conventional dual-slope DMM's. Taken together, these circuits offer a sophisticated simplicity that dramatically reduces the cost of producing high-performance DMM's... and provide an order-of-magnitude improvement over previous techniques.

Very briefly, here's what the three circuit advances do:

TRI-PHASIC[™] A/D CONVERSION — prevents any component or circuit, except the internal voltage standard, from affecting accuracy of the A/D conversion.

ISOPOLAR™ REFERENCE STANDARD — delivers both positive and negative reference potentials by using only a *single*, unipolar reference source. The premium-grade, aged, current-servoed zener reference is optimally stabilized by a temperaturecontrolled oven.

RATIOHMIC[™] 4 — WIRE RESISTANCE MEASUREMENT — eliminates expensive, error-contributing constant-current sources. By comparing the drop across the unknown to that across internal precision standards, under identical current conditions, the circuit is rendered insensitive to current variations. Our fully loaded, top-of-the-line $5\frac{1}{2}$ -digit, high-performance DMM — Model 2540 — sells for \$1195 (*that's* 50% to 80% less than all comparable DMM's). And it's one-half the size, one-half the weight, and consumes one-half the power. Standard features include:

DC Volts; AC Volts; 2 and 4-wire resistance; Voltage Ratio; Auto Ranging; Auto Polarity; Isolated BCD Outputs; Remote Triggering; and Remote Ranging. Basic accuracy ($\pm 0.001\%$ f.s. $\pm 0.007\%$ of reading ± 1 LSD) is guaranteed for 6 months.

There's a Tri-PhasicTM DMM for every purpose. Every useful combination of capabilities and optional features is available as a *standard*. There are 8 models to choose from: four $5\frac{1}{2}$'s from \$995 to \$1195; and four $4\frac{1}{2}$'s from \$580 to \$675.

£

Now you can buy two or three $5\frac{1}{2}$'s with what you would have spent for any other comparable DMM. If you were planning to buy a high performance $4\frac{1}{2}$, you can now afford a high performance $5\frac{1}{2}$... and still get the most advanced DMM available.

Call Bob Scheinfein at (617) 246-1600 to arrange for a demonstration . . . or, for complete specifications, write Data Precision Company, Audubon Road, Wakefield, Massachusetts 01880. We'll give you the facts. They'll speak for themselves.



NEW PRODUCTS

PIN DIODES



These new diodes satisfy strict harmonic or intermodulation product requirements in vhf or uhf systems. They feature low insertion loss, fused-in-glass high reliability and the additional advantage of low distortion switching and attenuating. Unitrode Corp., 580 Pleasant St. Watertown, Mass. 02172.

Circle Reader Service #336

31/2 DIGIT DPM

Model 300 is a bipolar meter featuring small size, < 4.2 W power consumption, < 2 μ V/°C zero drift, < 30 ppm/°C full scale drift and zero warmup time. It will meet all its specs over a range of -10° to +60°C. Electro-Numerics Corp., 2961 Corvin Dr., Santa Clara, Calif. 95051.

Circle Reader Service #337

EMI FILTERS



New subminiature emi filter is for use in cable TV, uhf, vhf, microwave and related applications. Typical attenuation is over 50 dB throughout the range from 200 MHz to 10 GHz. Under 40c ea. in quan. The Potter Co., 500 W. Florence Ave., Inglewood, Calif. 90301.

Circle Reader Service #338

SELF-TEST RELAYS

Two new 4pdt, 5 A plug-in relays eliminate the use of circuit testers. The Built-In "Test" Lamp 1310N has a neon lamp that glows each time the coil is energized—or indicates a circuit fault when the lamp fails to glow. The Pushto-Test 1310B with an easily-accessible, insulated button lets you check the relay circuit performance without applying voltage to the coil. Guardian Electric Mfg. Co., 1550 W. Carroll Ave., Chicago, Ill. 60607.

Circle Reader Service #339

EDGEMOUNT PACKAGES

"InCert," a new edge-mount family, consists of a 64-lead double-sided package with 32 contacts on each side; a 40lead miniature double-sided package that measures 1 x 0.750 in., and a 40lead single-sided package that is interchangeable with edge-mount packages already in use. Metalized Ceramics Corp., West River Ind. Park, Providence, R.I. 02904.

Circle Reader Service #340

THUMBWHEEL SWITCHES



These miniature switches snap together, side by side, on 5/16 in. centers. They come in a range of switching versions which include encoders, decoders, decimal and 1248 BCD code—straight and complementary. The A. W. Haydon Co., 232 N. Elm St., Waterbury, Conn. 06720.

Circle Reader Service #341

DIP PLASTIC PACKAGES

Both of these new low-cost 14 and 16 lead DIP packages will plug in on 0.300. One is a pin-type package available with either tin or gold plated pins. About 16¢ in quan. The other is a standard lead frame "1C" type. 13¢ ea. in quan. U.S. Electronic Services Corp., Holgar Ind. Park, Clifton Heights, Pa. 19018.

Circle Reader Service #342

LOW PROFILE PC RELAY

MPC series, dc operated relay is only 0.400 in. high but affords power handling capability of 50 W/pole. Standard coil voltages are 6, 12, 24 and 48 Vdc. Allied Control Co., Inc., 100 Relay Rd., Plantsville, Conn. 06479.

Circle Reader Service #343

AC VOLTAGE CONTROL

New 201 Series (2.0 A) and 291 Series (3.0 A) variable autotransformers come in single, two gang and three gang units for single and multi-phase applications. Staco, Inc., 2240 E. Third St., Dayton, Ohio 45403.

Circle Reader Service #344

BOTTOM TUNING CAPACITOR



Series 9320 variable ceramic capacitors are designed for those hard to get to places. Their construction allows "through the board" adjustment. Available in ranges from 1.7 to 50.0 pF. with working voltage of 250 Vdc. Operating temp. range, -55° to $+85^{\circ}$ C. \$1.35 to \$0.25 ea. Johanson Mfg. Corp., 400 Rockaway Valley Rd., Boonton, N.J. 07005.

Circle Reader Service #345

PLUG IN TIMER

Model 1017 time delay relay is available with "unit timing" indicating light in eight adjustable time ranges from 0.02 to 1000 s. Industrial Solid State Controls, Inc., 435 W. Philadelphia St., York, Pa. 17405.

Circle Reader Service #346

LED INDICATOR



Series "QT/D-200 LED indicator, intended for application in computer and control display applications, has a micro-grooved lens which scatters but does not attenuate light. Marco-Oak Industries, subs. of Oak Electro/Netics Corp., 207 So. Helena St., Anaheim, Calif. 92803.

Circle Reader Service #347

SCOPE-LIKE LOGIC PROBE

Model LP-520 has a color coded visual readout system at the probe tip that indicates logic "1", '0' and "pulse" (50 ns or greater) conditions in any 5 V digital logic system. Gating, memory and high speed pulse detection features are available as add-ons. Kurz-Kasch, Inc., 1421 S. Broadway, Dayton, Ohio 45401.



Need Special Connectors or Cable Assemblies ?

High voltage corona problems ? Pressure or temperature problems ?

DESIGNERS AND MANUFACTURERS OF Interconnection systems for:

High-voltage • Corona-free • High-altitude • High-current • Shock and vibration • Nuclear • Underwater • Extreme temperature

> SPECIAL TEST FACILITIES to insure rigid Specifications



ROWE INDUSTRIES 6277 Benore Rd. Toledo, 0. 43612 Phone: 419-729-9761. TWX: 810-442-1734

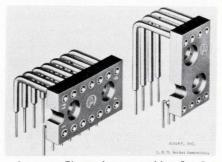
Circle Reader Service #44



Circle Reader Service #45

NEW PRODUCTS

LED SOCKETS



Low profile socket assembles for 8and 14-lead displays have BeCu contacts, gold over nickel plated, insuring low contact resistance. Molded socket material is glass-filled nylon. Augat Inc., 33 Perry Ave., Attleboro, Mass. 02703.

Circle Reader Service #349

HIGH-ENERGY BATTERY

The G2600-B has a nominal voltage of 3.2 V and operates on a flat discharge curve. It will operate for 500 h at from -40° to 75° F with a continuous current drain of 1 mA and for 400 h at 165°. Honeywell Inc., Power Sources Ctr., Montgomeryville, Pa. 18936.


Circle Reader Service #350

HIGH INDUCTANCE COILS

These inductors are for compact audio filters, tone control circuits, amplifiers and wherever space is at a premium. Series RL1124 is $\frac{1}{4}$ in. in dia. x $\frac{1}{2}$ in. long and Series RL1123 is $\frac{1}{2}$ in. in dia. x $\frac{3}{4}$ in. long. Both offer a range of 10 mH to 5 H. \$0.40-\$0.90 ea. (1000 pc. quan.). Renco Electronics, Inc., 240-A Old Country Rd., Hicksville, N.Y. 11801.

Circle Reader Service #351

DIP SOCKETS



These 14 contact DIP sockets, have a low 0.218 in. profile to provide high density packaging. Large tapered entry channels aid IC insertion and reduce lead damage. Vero Electronics, Inc., 171 Bridge Rd., Hauppague, N.Y. 11787.

Circle Reader Service #352

RESISTOR NETWORKS

Type FDP networks (with up to 15 resistive elements) come in std. 14 and 16-pin molded DIP configurations, with power ratings of up to 0.05 W/resistor. Maximum diss. is $\frac{1}{2}$ W/package over an operating range of -55° to $+150^{\circ}$ C. Range is from 10 Ω to 1 M Ω /resistor. You have a choice of thick film or discrete film resistive elements. Dale Electronics, Inc., Box 609, Columbus, Nebr. 68601.

Circle Reader Service #353

KEYTOP SWITCH



FAStouch is a light-pressure, lowprofile (0.53 in.) miniature keytop switch. It has an actuation force of only 2 oz. (with no contact bounce), a contact rating of 0.5 A @ 28 Vdc max., and a contact resistance of 25 m Ω . Kam Corp., 845 Commercial St., San Jose, Calif. 95112.

Circle Reader Service #354

LOGIC STATUS INDICATOR



The LL-4S provides four bits of side viewing logic status in a DIL package. It is TTL/DTL compatible and each input represents only one unit load. \$6.00 (500 quan.). Unique Devices Co., Box 786, Reseda, Calif. 91335.

Circle Reader Service #355

FLAME-RETARDANT PLASTIC

Merlon[®] SE series (SE-2100 and 2200) of flame-retardant polycarbonate resins meet increased performance requirements of the appliance, tele-communications, aircraft, electrical and electronic industries. They are recognized by the UL as self-extinguishing, Group 0, and have a higher degree of flame resistance than most thermoplastic resins. Mobay Chemical Co., Pittsburgh, Pa. 15205.

Circle Reader Service #356 THE ELECTRONIC ENGINEER • Nov. 1971 OPTICAL SWITCH



New optical switches (Model OS-391S-060 or -200) have Schmitt Trigger circuitry and custom thick film phototransistor and an infrared LED (light emitting diode). The circuit has typ. square wave rise times of 50 ns and fall time of 200 ns. HEI, Inc., Jonathan Industrial Ctr., Chaska, Minn. 55318.

Circle Reader Service #357

DIGITAL PANEL METER

Compact, $3\frac{1}{2}$ digit, ac type digital panel meter Model 4335-F has a single plane 7-bar fluorescent wide angle display, indicating capabilities to 1999, accuracy from $\pm 0.2\%$ to $\pm 1\%$ and a display response time of 3 s. \$320.00. Triplett Corp., Bluffton, Ohio 45817.

Circle Reader Service #358

CONDUCTIVE COATING

New, conductive polyurethane coating for use in severe environments is a single-package, heat-activated product, curing at temps of 250° - 350° F. It offers resistivity values in the range of 200-500 Ω /in. Lord Corp., 1635 W. 12th St., Erie, Pa. 16512.

Circle Reader Service #359

MICROMINIATURE SWITCH




Model 8631 butt contact spst momentary pushbutton switches are only 0.635 in. in overall length with a 0.251 in. dia. Contacts are rated at ½ A res. load at 115 Vac or 28 Vdc; or ¼ A at 250 Vac. C&K Components, Inc., 103 Morse St., Watertown, Mass. 02172. *Circle Reader Service #360*

PHOTO-RESIST STRIPPER

Dynastrip 400 stripper removes a wide range of photo-resists. Miscible with water, it is non-oxidizing, reducing or corrosive to metals used in photoetching. Municiplex, Inc., 10 Stuyvesant Ave., Lyndhurst, N.J. 07071.

Circle Reader Service #361



When it comes to a dependable Zener source...

Rely on IR, the quality house that's been supplying them all, and then some, since Day One!

Why burden yourself with having to search-out and deal with a number of limited-line suppliers, when you can depend on IR to deliver any Zener type (even those hard-to-get types nobody else can provide), in any voltage tolerance, in any quantity, to the most stringent MIL specs or in commercial versions...and deliver them when you need them.

Packages — we've got them all, from 150mW "glass" case all the way up to 50-Watt configurations, and everything inbetween. Voltages — we supply them all, from 2.0 to 200 Volts in tolerances as low as 1%. And, when it comes to reference devices, we can provide just about any voltage from 5.9 to 49.6 Volts, with temperature coefficients to 0.0005%/ °C.


We've been making quality Zeners since their inception, that's why we're in the best position to fulfill any and all of your Zener requirements!

Popular types are stocked locally by IR Authorized Industrial Distributors, everywhere. And, if you can't find exactly what you need right off-the-shelf, chances are we can deliver it post-haste directly from the factory.



The people that buy from us wondered why we didn't have a low-profile isolating Solid State Relay that wasTTL compatible...





So we made it **Right now!** And are ready to deliver **Right now!**

At our prices and you can't beat that. Write for the data.

Also ask about our: Dry Reed Switches Proximity Detectors D.I.P. Reed Relays Mercury Reed Relays Solid State Relays Electronic Module Boards

If you don't have our condensed catalog— TWX or write for one.

wabash

ENGINEERING, INC. A Subsidiary of Wabash Magnetics, Inc. First and Webster Streets Wabash, Indiana 46992

Telephone (219) 563-2191 TWX 810-290-2722 *Circle Reader Service #40* ELECTRONIC CALCULATOR



The Eldorado 8C is a desk-size machine with an 8-digit readout, full 4function keyboard, constant key, overflow and minus signs, and both fixed and floating decimal. And, it sells for less than \$200.00. Eldorado Electrodata Corp., 60 Chalomar Rd., Concord, Calif. 94520.

Circle Reader Service #362

CASSETTE HEADS

New Mini-Digital Cassette heads for 0.150 in. systems, are offered in "readafter-write" format. They use a technology which reduces crossfeed between the write and read gaps to 2%-4% at a tape speed of 10 ips and a write current of 150% of saturation compared with previous crossfeed levels of about 20%. Nortronics Co., Inc., 8101 Tenth Ave., N. Minneapolis, Minn. 55427.

Circle Reader Service #363

WRITABLE CONTROL STORES

OmniROM units let you modify on site, in real time; under keyboard, console or software control, the contents of your ROM—and to do so as many times as is necessary to debug or to optimize your software. After the new contents are in place the unit operates as a true ROM. Memory Systems, Inc., 3341 W. El Segundo Blvd., Hawthorne, Calif. *Circle Reader Service #364*

COMMUNICATIONS PRINTER



This 100 line/m data communications printer terminal fills the price/performance gap between teletypewriter output devices and computer oriented line printers. Clear multiple copy printout can be delivered at 1200 Baud over a dial-up or leased line network. Tally Corp., 8301 S. 180th St., Kent, Wash. *Circle Reader Service #365*

ALTERABLE ROMS

With this line of standard off-theshelf ROMS you need only supply your desired data contents in either punched tape, cards, or tabulated listing formats. Speed ranges of 50 to 300 ns access times are available. All units are field alterable by simply separating the memory and wiring in the desired new data word. Datapac Inc., 3180 Redhill Ave., Costa Mesa, Calif. 92627.

Circle Reader Service #366

DIGITAL RECORDER



Model 240 digital cassette recorder has a tape drive that operates wholly external to the cassette. This design makes possible a tape path similar to that of large reel-to-reel transports with precision tape guidance and positive tape tension control in all operating modes. It has a recording density of 800 bpi (ECMA compatible) and a transfer rate of up to 16,000 bps. Bell & Howell Co., Electronics & Instruments Group, 360 Sierra Madre Villa, Pasadena, Calif. 91109.

Circle Reader Service #367

12-BIT D/A CONVERTER

These DTL/T²L compatible MP1812A and AN1812M high speed converters come in all std. unipolar and bipolar 12 binary bit or 3 BCD digit configurations. Typical settling time to $\frac{1}{2}$ bit accuracy is 5 μ s. The AN1812M consists of a MP1812A modupac mounted on a PC card. Analogic, Audubon Rd., Wakefield, Mass. 01880.

Circle Reader Service #368

HV MULTIPLIERS

"CRT Pac" multipliers have a metal (aluminum) case to shield rfi and permit wide latitude in mounting. Designed for use in TV receivers, monitors, radars, and various visual displays, they can be supplied as a tripler or quadrupler, with output voltages up to 36 kV. Semtech Corp., 652 Mitchell Rd., Newbury Park, Calif. 91320.

MULTIPLYING D/A CONVERTER



Model 310-12 is a 12-bit D/A converter that combines sub-microsecond settling time and multiplication in a single package. Analog settling is $<5 \ \mu s$ full scale, and full scale output current is 2 mA. Hybrid Systems Corp., 95 Terrace Hall Ave., Burlington, Mass.

Circle Reader Service #370

INTERFACE UNIT

"Hyper-Typer" interface unit lets you incorporate an IBM I/O Selectric typewriter into your EDP system as either an output printer or an input station. Hypertech Corp., 7343 W. Wilson Ave., Harwood Heights, Ill. 60656.

Circle Reader Service #371

OPTICAL ROM MEMORY

Model 401-22 uses fiber optics rather than complex and delicate lens systems of normal optical memories. It is for applications requiring frequent program changes. Quadri Corp., 2950 W. Fairmont, Phoenix, Ariz. 85017.


Circle Reader Service #372

BATCH TERMINAL

Model 345 is a cassette magnetic tape system designed to expand the power of terminal installations, and to give the terminal user the convenience and ease of handling of cassette data storage. Dicom Industries, Inc., 715 N. Pastoria Ave., Sunnyvale, Calif. 94086.

Circle Reader Service #373

DRUM RECORDING HEAD



This precision, flying magnetic drum recording head uses high density barium titinate pad materials. The single channel unit costs as little as \$7.00 ea. Lipps, Inc., 1630 Euclid St., Santa Monica, Calif. 90404.

Circle Reader Service #374



Have power – will travel

If you're working on mobile equipment for roadway, seaway or skyway, Triad has the right transistor power supply transformer for you.

For example, if you're after high power, you'll want to take a hard look at Triad's TY-85. This sturdy, epoxy-molded toroidal unit works from a 12-volt source and puts out 350 DC milliamps at 600 DC volts from a full-wave bridge rectifier. Its specifications exceed Mil-T-27B requirements. Peripheral terminals and single mounting hole simplify installation, facilitate stacking.


The TY-85 is only one of a complete line of epoxy-molded toroidal transformers for use with 6, 12 and 28-volt battery-driven transistor inverters. The feedback winding is split on most of these units, allowing operation in either common emitter or grounded collector circuits. Operating efficiency ranges from 2000 Hz for the high power units to 5000 Hz for some of the low power types.

Triad also makes and stocks DC to DC and DC to AC open style, ferrite core transformers, and DC to AC vertical-shielded types. Engineering Bulletin TY-67 gives you complete information on all Triad transistor power supply transformers. Write for information: Triad-Utrad Distributor Division, 305 N. Briant St., Huntington, Ind. 46750.



Optoelectronics revolution

An interesting and informative article titled "The Vanguard of the Optoelectronics Revolution" comes to us from knowledgeable sources of Motorola Semiconductor Products. Stressing the need to recognize that new application potentials exist in the field of optoelec-



tronics, the authors have directed most of their discussion to light sensors and light emitters. The article indicates that LSI capabilities are compatible with this new technology and offers applications to prove the point. Motorola Semiconductor Products, Inc., 5005 E. McDowell Rd., Phoenix, Ariz. 85008. Circle Reader Service #375

Keyboard wall chart

This keyboard selection guide is a handy wall chart summarizing essential data on keyboards for you. It's sponsored by Micro Switch and compiled by the editors of The Electronic Engineer (you saw it in our September issue). It gives you explanations of common terms, reference graphs of the USASCII and the EBCDIC codes, a keyboard illustration and diagrams of keyboard switches, and a useful checklist for keyboards. For your free copy of this keyboard selection guide

Circle Reader Service #376

Disc recorders

One of two new brochures from Ampex describes wideband magnetic disc recorders and gives you plenty of information on applications where the recorders might be used to record and reproduce bandwidths up to 12.6 MHz. The other discusses the DE-700 phase encode package that provides every function needed to read and write phase-encoded information with automatic conversion to and from NRZ format. Ampex Corp., M.S. 7-13, 401 Broadway, Redwood City, Calif. 94063.

Circle Reader Service #377

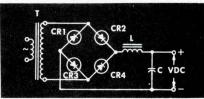
Scan converter applications

Based on the new Hughes type H-1268B miniaturized 1-in. dia. tube, this 8-page brochure discusses the basic operation (supplemented with diagrams and dimensional drawings) and typical data processing applications of scan converters. Look for information on computer buffer-storage service, multisensor display, picture freeze, and scan conversion. Hughes Aircraft Co., 2020 Oceanside Blvd., Oceanside, Calif. 92054

Circle Reader Service #378

Power supply handbook

This huge 130-page catalog is more than just a catalog of power supplies. First, there are the quick reference power selection guides, giving you the most important specs in handy chart form. Then products are classified in four sections: components, systems, in-



Choke-input filter power supply circuit

struments, and kits, and you're given thorough technical data as well as photos for each product. All this helps you to find the power supply that's really the best suited for your application. Lambda Electronics Corp., 515 Broad Hollow Rd., Melville, N.Y. 11746.

Circle Reader Service #379

Recorders and accessories

Included in this short form catalog are typical applications, the advantages of bit-by-bit incremental recording vs continuous buffered incremental recording, descriptions and specs for continuous and incremental digital cassette recorders, plus accessory modules for interfacing to data terminals, minicomputers, etc. Applications covered include minicomputers, key to tape, data acquisition, remote data logging, graphic display systems, and automatic message transmission/receiving equipment. Memodyne Corp., 369 Elliot St., Newton Upper Falls, Mass. 02164.

Circle Reader Service #380

DataPrintTM system

The CMC 36 DataPrint system offers you a computer-controlled, off-line means of operating IBM 1403 Model N1 line printers. This 12-page booklet describes the features and capabilities of the system, summarizes hardware specs, and depicts basic and dual system configurations for you through block diagrams. Computer Machinery Corp., 2231 Barrington Ave., Los Angeles, Calif. 90064.

Circle Reader Service #381

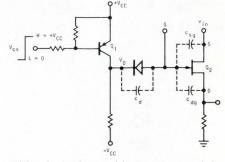
Semiconductor applications

Articles on the selection, application, use, and maintenance of discrete power semiconductors and subsystems are available in the form of "technical tips." Suggested for design engineers, engineering managers, and purchasing managers, the data provided gives concrete information for solving design problems pertaining to power semiconductors and subsystems. The first tip, titled "Thyristor Selection and Calculations for Pulse Applications" discusses a new procedure for selecting the right thyristor for the right application using information available on data sheets. Westinghouse Electric Corp., Semiconductor Div., Youngwood, Pa.

Circle Reader Service #382

Designing with analog gates

This 8-page application note shows you how hybrid analog gates can be used to obtain extreme isolation between a control or switching signal and information being gated. It's illustrated



with schematics, and it covers ac and dc swing, interfacing with TTL, and the use of referral resistors. Even applications for analog gates are covered. Teledyne Semiconductor, 1300 Terra Bella Ave., Mountain View, Calif. 94040.

Circle Reader Service #383

Power supply selection

Here's the latest update of HP's famous dc power supply selection guide. The 40-page handbook lists both general-purpose and special-purpose power supplies by voltage and current in easyto-read tables. Performance data and operating features are included, plus you get outline drawings and photos. Hewlett-Packard Co., 1601 California Ave., Palo Alto, Calif. 94304.

Circle Reader Service #384

Diode guide

Detailed information is provided for all kinds of diodes in this 8-page guide. There are specs and dimensions for voltage variable capacitors, low-current Zeners and reference diodes, logarithmic and high voltage diodes, click suppressors, and precision voltage standard modules. All data is clearly arranged in chart form supplemented by occasional charts and diagrams. CODI Semiconductor, Pollitt Dr., Fair Lawn, N.J. *Circle Reader Service #385*

ROM system

A high-speed random access ROM system has been designed for PDP users. The subject of a new catalog, the system features capacity additions of 1024 words to 32,768 words, and includes the controls needed to interface with the PDP-8's data break, a mechanical chassis for easy rack mounting in the PDP-8 cabinet, a power supply, and a user software system. Memory Technology Inc., 83 Boston Post Rd., Sudbury, Mass. 01776.

Circle Reader Service #386

Op amp design & applications

(1)

That's a lot for one book to handle, but this book does it well. The first part covers design, outlining both the factors that determine performance characteristics and the techniques available for their control. The second part goes on to applications, describing circuit operations allowing design adaptation from the specific circuits described. You'll also find sections on op amp theory and definitions of the performance parameters. It's over 500 pages long and is yours for \$15 from Burr-Brown Research Corp., International Airport Industrial Park, Tucson, Ariz. 85706.

MOS/LSI catalog

Here's a huge 314-page catalog that gives you specs, schematics, comprehensive cross-reference guides, details on plastic and ceramic packages, and applications data for TI's line of



MOS ICS. There's detailed information for shift registers, read-only memories, programmable logic arrays, random access memories, and special purpose MOS circuits. Texas Instruments Inc., Box 5012, MS/308, Dallas, Tex. 75222.

Circle Reader Service #387

TOOL CASES POCKETS FOR 60 TOOLS me cases used by business mad pallets and test meter, features solid frame with a parts Case wood Mar AI brass availa sizes Free Catalog RONIC ASSEMBLY TOOLS JENSEN TOOLS Circle Reader Service #30 New! New ORYX-50 TEMPERATURE CONTROLLED SOLDERING IRON Now you can use one soldering iron for a wide variety of sol-dering assignments—from delicate semiconductors to heavy lugs and terminals. Built-in thermostatic control holds the temperature constant. Adjusts in seconds (while iron is run-ning) to any setting between 400° and 750° F. Long-life ing) to any setting between 400° and 750° F. Long-life iron-coated tip furnished as standard. Twenty different tip sizes available from $1/32^{\circ}$ to $1/4^{\circ}$. For 115 volts AC. FREE CATALOG! TOOLS FOR INSTRUMENT ASSEMBLY 14614 RAYMER STREET ORYX FNT VAN NUYS, CALIF, 9140 Circle Reader Service #31

MURA/HIOKI PANEL METERS




TOP QUALITY AND FULLY GUARANTEED

Made by Hioki, Japan's leading manufacturer of quality panel meters, these fine instruments can be used wherever precision measurement is an absolute requirement. They come in various sizes from $2'' \ge 2\frac{1}{2}''$ to $6'' \ge 4\frac{1}{2}''$ with either d'Arsonval or taut-band movements. Resistances and scale designs can be tailored to your special needs. Distributed in the United States only by Mura Corp., they are attractively priced and fully guaranteed. Sold only in O.E.M. quantities of 300 and up.



50 SOUTH SERVICE ROAD, JERICHO, N.Y. 11753 Telephone: (516) 334-2700 Telex: 967-879

Mura is the world's largest supplier of miniature panel meters. **Circle Reader Service** #48



Recently we've tried to dispel some of the misconceptions about monolithic crystal filters with some straight facts. Now, we'd like to augment these facts with some straight figures. Figures that should convince you that monolithics combine high performance/small size with low cost. Here goes.

1. Replacing conventional crystal filters with monolithics usually saves 10 to 20%, and sometimes as much as 50% l

2. PTI standard monolithic models save time and money. Over 20 models off-the-shelf at 10.7 MHz. Plus our new low-cost standards at 21.4 MHz. More on the board, too.

3. Designing from scratch around monolithics can save money by eliminating unnecessary parts and by optimum parameter choice.

4. No matter how you figure it, the performance of PTI monolithics makes money for you by adding value to your equipment.

It all adds up to this — higher performance at a price you can afford. Talk to us about your project. We've been making monolithics longer — and more of them — than anyone else. And we've got the figures to back it up.

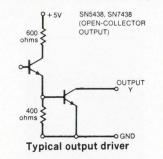


The standard in monolithic crystal filters

Circle Reader Service #49

Core memory

The 3690 series core memory is for applications in medium and large computers. This 4-page data sheet gives you information on its high-speed performance, expandability, interchangeable modules, overall construction, core-



stack features, and reliability. Specs are given as are schematics illustrating a typical input receiver and output driver. Ampex Corp., Computer Products Div., 9937 W. Jefferson Blvd., Culver City, Calif. 90230.

Circle Reader Service #388

IC packaging panels

A revised catalog gives you 28 pages of information on high density packaging panels and related accessories for interconnecting dual in-line ICS. You're given test data in chart form, info on available options, specs, and photos and dimensional drawings for each product. Information to look for includes data on panels, enclosure and rack assemblies, plugs and header assemblies, accessories and separate pins, custom panels, and wire wrap services. Augat Inc., 33 Perry Ave., Attleboro, Mass. 02703.

Circle Reader Service #389

IC catalog for design

This is probably the most comprehensive reference on ICs that you can find. It's the "Integrated Circuits Catalog for Design Engineers" with 1616 pages packed with design information. There are pages and pages of application data, thousands of schematics, and comprehensive circuit specs. One section discusses the MACH IV high-reliability procurement system-documents, general requirements, etc. Plus you'll find indices and cross-reference guides for just about any IC you can think of. It's hard to tell you all that's included here, but we're sure you'll find it worth the \$4.95 it sells for. Texas Instruments Inc., Box 5012, MS/84A, Dallas, Tex. 75222

Antenna chart

Sponsored by Watkins-Johnson, this antenna selection guide is a wall chart perfect for your office. The handy reference describes and illustrates pattern types, frequency ranges, and the characteristics and matching of antennas. You probably saw this colorful chart in the September issue of **The Electronic Engineer**, but you're welcome to an extra copy. For your free antenna wall chart, simply

Circle Reader Service #390

Delay lines

A 20-page catalog describes a line of electromagnetic delay lines. Applications covered include data processing, sonar (ASW) traffic control systems, aerospace, and missile industries. Specs and descriptions for a variety of types are included. ESC Electronics Corp., 534 Bergen Blvd., Palisades Park, N.J. 07650.

Circle Reader Service #391

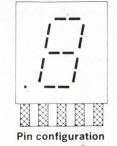
Power amplifiers

High power hybrid audio amplifiers are the subject of a 24-page application note. Applications and performance features are provided for the amps, a new one of which includes a single-ended hybrid type, available at 10-, 20-, 25-, and 50-W continuous power, covering 20-100,000 Hz. Airpax Electronics, International Div., Box 8488, Fort Lauderdale, Fla. 33310.

Circle Reader Service #392

Optoelectronic components catalog

Detailed data is provided for 13 new optoelectronic devices in this 12-page catalog. Typical circuit configurations, characteristic curves, and dimensional drawings accompany data on photo-



transistor opto-isolators, numeric indicators and displays, light emitting diodes, and infrared emitters. European Electronic Products Corp., 10150 W. Jefferson Blvd., Culver City, Calif. *Circle Reader Service #393*

THE ELECTRONIC ENGINEER . Nov. 1971

Thermal cycling ratings

Thermal cycling ratings for RCA's 2N3055 hometaxial base silicon npn power transistors are included in a revised technical data bulletin. The rating curve enables a circuit designer to avoid transistor thermal fatigue failures during the operating life of his equipment. All data sheets from RCA will now begin to include thermal cycling ratings. RCA Commercial Engineering, Harrison, N.J. 07029.

Circle Reader Service #394

EMI/RFI filter catalog

Types of filters covered in this 17page catalog include button, subminiature, miniature, and feed-thru, all meeting or exceeding the requirements of Mil-F-15733. In addition, there's a new line of filters designed to meet all UL and European requirements for electronic data processing units and systems. Typical insertion loss curves are given for each model covered. USCC/ Centralab, 2151 N. Lincoln St., Burbank, Calif. 91504.

Circle Reader Service #395

Automatic testing


This 42-page catalog gives you a representative sampling of the automatic test systems and instruments made by Teradyne. You'll find data on test equipment for ICS, transistors, diodes, Zener diodes, resistors, capacitors, relays, and wiring. And there's a list of application notes discussing various aspects of testing problems that you might send for. This comprehensive catalog is offered to you by Teradyne Inc., 183 Essex St., Boston, Mass. 02111.

Circle Reader Service #396

A new kind of keyboard

... uses a simple design and scanning technique. Very simply, when the counter reaches the appropriate key code, cross matrix continuity is sensed, the multiplexer evokes a 1-ms pulse, the clock is inhibited by the pulse and the counter stops on the desired code. New gold "crosspoint" contacts on the keys eliminate contact failure. This brochure explains it all and gives you a step-bystep checklist of the mechanical and electrical specs basic to any complete keyboard design. Cherry Electrical Products Corp., 3600 Sunset Ave., Waukegan, Ill. 60085.

Circle Reader Service #397



New lab-quality instrumentation at famous HEATHKIT do-it-yourself savings! (A)

(A) New Heathkit solid-state digital multimeter. A true lab-grade digital multimeter at about half the cost of comparable DMMs! 5 overlapping DC voltage ranges, 100 uV to 1000 V; AC ranges, 100 uV to 500 V; 10 ranges measure 100 nanoamperes to 2 amperes on AC or DC; 6 resistance ranges, 0.1 ohm to 20 megohms. Automatic polarity indicators. Automatic decimal point, over-range light. Precision DC calibrator furnished plus transfer method for AC calibration. Solid-state with cold cathodre ranged ut thus 8. "Imamcalibration. Solid-state with cold cathode readout tubes & "mem-ory" circuit for stable, non-blinking operation. Assembles in about 10 hours. Kit IM-102, 9 lbs....229.95*

New Heathkit 175 MHz scaler & counter combo...for less than \$300! (B) The Heathkit IB-101 counts from 1 Hz to over 15 MHz. Hz/kHz ranges & over-range indicator let you make an 8-digit measurement down to the last Hz. 5- (C) (C)

digit cold-cathode readout; extremely low input triggering...less than 30 mV at 100 MHz; all solid-state with 26 ICs, 8 tran-sistors. (C) Heathkit IB-102 scaler ex-tends capability well into the VHF range at a price far below a 175 MHz counter.







Circle Reader Service #51

(B)

NOW... a COURSE on the New technology of optoelectronics

Compiled by the editors of *The Electronic Engineer*, this is truly *the* definitive course on OPTOELEC-TRONICS. It is a practical and tested demonstration which will enable you to master even the most complex assignments, *many of which can now be* solved for the first time!

The Course is an essential technological contribution to all those involved in the research, design, development and engineering of electronic components, circuits, systems, equipment and services. Completing this Course will enable the engineer to acquire a thorough and professional knowledge of optics and at the same time to qualify as a skilled buyer of optoelectronic components. Some of the subjects covered in the Course are:

The background on Optoelectronics . . .

Physics of light—as applied to semiconductors . . .

Physical definitions of optoelectronic terms . . . Materials—for both sources and detectors . . . Sources — Light-emitting diodes — Materials, efficiency . . .

Detectors—Photoconductors (or photoresistors) photodiodes—Materials, efficiency . . .

Amplifiers—Phototransistors, photoFETS— Materials, efficiency, sensitivity . . .

The Course also includes many simplified, practical applications for optoelectronic components such as light choppers, modulators, signal isolators, card and paper-tape readers, counters, sorters and detectors.

This complete, authoritative and *timely* Course in Optoelectronics costs just \$4.00 postpaid and includes an examination for those who wish to qualify. All who pass the examination will receive a Certificate of Completion from The Electronic Engineer. To get your copy simply send check, cash or money order to Course Editor, The Electronic Engineer, One Decker Square, Bala Cynwyd, Pa. 19004.

Send me your new Course on Optoelectronics at a cost of \$4.00 per copy. Payment is enclosed. Send the Course to me at:

NAME			
ADDRESS	СОМРА	NY	
CITY	STATE	ZIP	
Check here if you wa	nt special quantity pric	es 🗌	E-11

NOW...

the only one of its kind available!

A Course in MOS INTEGRATED CIRCUITS

The editors of *The Electronic Engineer* have just compiled a complete 9 part course on MOS technology, applications and costs which appeared originally in *The Electronic Engineer*. It is a definitive volume that provides you with all the background you need as a user or a designer to master this new technology.

This state of the art course in MOS technology presents completely authoritative, up-to-theminute guidance in using every aspect of this dynamic science. It covers the processing of MOS circuits, applications of MOS circuits, complementary MOS, MOS memories (random access, read only, associative memories and cost) and the testing of complex MOS integrated circuits.

This course is an exclusive from *The Electronic Engineer. It is, in fact, the only one of its kind available.* The authors, all recognized experts in their respective fields, take you with technical precision from the fundamentals on through to the most sophisticated phases of this dramatic technology. This course is the one authoritative way to keep ahead in these changing times.

Order your copy of the *only* course available on the new MOS technology and manufacturing processes for only \$5.00 per copy. Send your order today to: *The Electronic Engineer*, One Decker Square, Bala Cynwyd, Penna. 19004, Dept. E-11

Enclosed is my check or money order for \$_____ for____course(s) on MOS technology at a cost of \$5.00 each. Send as soon as possible to:

Name		
Address	Company	
City	StateZ	ip
Send me special	quantity prices	E-11

THE ELECTRONIC ENGINEER . Nov. 1971

LITERATURE

Optoelectronics

Texas Instruments' optoelectronics product line is covered in a 6-page brochure. Included are sources, sensors, coupled devices, standard source/detector arrays, custom sensor and emitter arrays, beam lead phototransistor arrays, and IR detectors. Salient features are provided for each. Texas Instruments, Box 5012, Dallas, Tex. 75222.

Circle Reader Service #398

Parallel interface extender

The beauty of this instrument is that it makes remote communication between data processing equipment as simple as interfacing between local devices. It extends the parallel interface of the local device to the remote end, there duplicating the data, command, status, and control information in the original format and with guaranteed data integrity. This 8-page brochure gives you all the details. Paradyne Corp., 2040 Calumet St., Clearwater, Fla, 33515.

Circle Reader Service #399

Digital computers

Minicomputers, peripheral equipment, and a new fast Fourier transform processor are outlined in this 16-page brochure. You'll find discussions on systems characteristics, command structure, logic descriptions, direct memory access, input/output, and software. There's a lot covered here, and all is supplemented with charts and diagrams. UniComp Inc., 18219 Parthenia St., Northridge, Calif. 91324.

Circle Reader Service #400

Read only memories

Briefly, this short 4-page brochure describes a ROM series that features a combination micro-program memory and character generator. This particular feature allows a more creative design of computers, electronic switching equipment, various types of data equipment including terminal devices, and automatic control equipment. Nippon Electric Co. America Inc., 200 Park Ave., Suite 4321, New York, N.Y. 10017.

Circle Reader Service #401

Ferroresonance

OEM designers—here it is—a guide to the ferroresonant technique of voltage stabilization. The 6-pager describes PRM voltage stabilizers which range from 4.5 V to 240 V dc with ratings from 60 W to 300 W. Included, too, are charts, performance graphs, and complete mechanical installation information. Kepco Inc., 131-38 Sanford Ave., Flushing, N.Y. 11352.


Circle Reader Service #402

Instrument rental catalog

Hundreds of instruments are made available to you through the latest edition of this instrument rental catalog. Within its 60 pages you'll find details on analyzers, bridges, power supplies, generators, amplifiers, oscilloscopes, counters, and meters. Leading manufacturers are represented here, and there's even an index of manufacturers to help you find a particular company's product. Rental Electronics Inc., 16600 Oakmont Ave., Gaithersburg, Md. 20760.

Circle Reader Service #403





Circle Reader Service #53

SAMPLES

Chip resistors

Evaluation samples of these thin-film chip resistors are offered to you free, but if you decide to buy, prices range from 37¢ to \$1.45 per chip. Power dissipation varies from 50 to 100 mW according to which chip you buy. You'll find they feature low resistance values, ranging from 0.5Ω to 10Ω , making them ideal for applications in hybrid circuitry and low vSWR microwave termination. Film Microelectronics Inc., 17 A St., Burlington, Mass.

Circle Reader Service #404

Rocker switch

This switch is ideal for use in consumer entertainment products, computers, appliances, instrumentation, or anywhere that snap-action is needed with a touch of style and at low cost. It may be used with the rocker knob and bracket, or without it as a toggle switch. Samples of the switch are offered to you by Stackpole Components Co., Box 14466, Raleigh, N.C. 27610.

Circle Reader Service #405

Reed relays

Here's a reed relay that offers Mil-Q-9858A specs at commercial prices, magnetic shielding for high density packing, and contact resistance of less than 100 m Ω . Contacts are rated for 1 A or 250 V switching at 20 W. Automatic tooling allows prices to go as low as 29c in quantities of 1 million. Electronic Applications Co., 2213 Edwards Ave., So. El Monte, Calif, 91733.

Circle Reader Service #406

Splicing patches and strips

These products were developed for repairing, splicing, and correcting all perforated tapes. This, of course, makes them ideal for computers, communications systems, and numerical control equipment. They're available in paper, mylar clear, and mylar opaque (black) materials, with pressure-sensitive adhesive and peel-off backing. All splicing tapes and patches are available in 5, 6-7, or 8-channel modes. A free sample kit is yours for the asking from Data-Link Corp., Box 2792, San Diego, Calif.

Circle Reader Service #407

Glass zeners

You can get samples of 1, 2, and 3-W zener diodes ranging from 6.2 to 33 V. Each is packaged in a glass-to-metal, hermetically sealed DO-7 case, and they're supplied with standard or heavy leads depending on their wattage rating. Complete engineering data goes with the offer. American Power Devices Inc., 7 Andover St., Andover, Mass, 01810.

Circle Reader Service #408

Continuous connector-patterns

A line of continuous connector patterns introduces advantages and timesaving features for preparing master artwork for your printed wiring boards. Seven basic patterns in three connector types (insertion, staggered, and in-line) are pre-printed on AccufilmTM, an antistatic, stable based, pressure-sensitive 2mil polyester film. Patterns may be fitted and positioned easily before removing backing, and replaced repeatedly without damage. A sample is yours from Bishop Graphics Inc., 7300 Radford Ave., N. Hollywood, Calif. 91605.

Circle Reader Service #409

Insulated magnet wire

For use in computer and aerospace applications, try this Kapton polyimide insulated magnet wire. It's dependable in fail-safe systems, capable for long periods at temperatures up to 240°C and short periods up to 400°C. The film insulation exhibits dielectric strength as high as 7000 V/mil. All guages are available from 34 to 8 AwG. Berk-Tek Inc., Box 60, R.D. #1, Reading, Pa. 19607.

Circle Reader Service #410

WATS rate calculator

This WATS rate guide helps you to quickly ascertain monthly rates for fulltime WATS service (either inward or outward) between any two points in the continental United States. It's easy to use, and helps define the use of WATS service which allows communication to or from all telephones in selected areas, and allows for both voice and data transmission. The calculator is pocketsize and will come in very handy. For your sample calculator, write on company letterhead to Paradyne Corp., 2040 Calumet St., Clearwater, Fla.

Precision lubricants

This company will send you a sample of a lubricant especially, selected for your specific application. Outline your needs on the lubricant recommendation card and your sample will be on its way. The catalog you receive gives you details on all types, as well as information on lubricant kits and the new aerosol lubricants including dry film lubricants, mold release sprays, and metalworking compounds. William F. Nye Inc., Box G-927, New Bedford, Mass. 02742.

Circle Reader Service #411

Polyolefin

Toughness, high impact strength, outstanding abrasion resistance, chemical resistance, and excellent lubricity are qualities you'll find characteristic of Pennlon[®], a new molecular-engineered polyolefin. It's an inexpensive (usually less than $10c/in.^3$) high performance material that comes in a wide variety of sheets, slabs, rods, profiles, tapes, and fabricated parts. Dixon Industries, Metacom Ave., Bristol, R.I. 02809.

Circle Reader Service #412

Flat cable clamps

These self-adhesive clamps are ideal for the permanent positioning of flat, flat harness, ribbon cable, and flexible cable conductors. Four standard sizes hold $\frac{1}{2}$, 1, 2 or 3-in. wide cable up to 3/ 32 in. thick. They're great for cramped installations because their flat top surface allows them to be stack mounted. Samples are free. Richo Plastic Co., 5825 N. Tripp Ave., Chicago, Ill. 60646.

Circle Reader Service #413

Woven cable

You get fast lead exposure for fast production at lower costs and with no damage to insulation with this woven cable. The folder illustrates lead separation methods that reduce your handling time. Insulation remains unscathed by the quick tie-off and trimming of weaves with single conductors, twisted pairs, or twisted triads. A sample piece of cable and a "quick stick" enable you to try these methods yourself. Woven Electronics, Box 189, Mauldin, S.C. 29662.

Circle Reader Service #414

THE ELECTRONIC ENGINEER

DISTRICT SALES MANAGERS

EDWARD G. SHAUD BALA-CYNWYD, (Pa.) 19004 One Decker Square (Area Code 215) SHerwood 8-2000

JOSEPH DRUCKER NEW YORK 10016–600 Third Ave. (Area Code 212) OXford 7-3400

JOHN W. BERNHARDT CHICAGO 60606–120 S. Riverside Plaza

(Area Code 312) 782-100 G. T. ALFANO NEEDHAM HEIGHTS, MASS. 02194– 570 Hillside Ave.

570 Hillside Ave. (Area Code 617) 444-0010

TERRENCE D. BUCKLEY THOMAS R. BORIS LOS ANGELES 90020–3727 W. Sixth St. # 202 (Area Code 213) DUnkirk 7-1271

RALPH PETERSEN LOS ALTOS (San Francisco) 94022 199 First St., Room 335 (Area Code 415) 941-6655

RICHARD DUTE CLEVELAND 44114–601 Rockwell Ave. (Area Code 216) SUperior 1-2860

NEWTON B. COLLINSON ATLANTA 30309–1776 Peachtree St. N.W.

(Area Code 404) 872-4723 MILES G. THORNTON, JR. DALLAS 75206-Meadows Bldg.

DALLAS 75206-Meadows Bldg. Expressway at Milton (Area Code 214) EMerson 3-6426

HAROLD E. MOTT R. DENT SHILLINGLAW Houston 77027 4151 Southwest Freeway Suite 735 (Area Code 713) 621-7550

INTERNATIONAL BUSINESS OFFICES

London, S. W. 1 67-68 Jermyn St., St. Jar TRA 6318-9 Cables	
	D. I. Goulden Civic Centre MERcury 3293
4 Dusseldorf-RathE. Eitelstrasse 32 Dusseldorf 652031-32 Cables	Hillerbrand, R. Schomburg, W. Heckelmann WHIP DUSSELDORF
Paris, 8e	S. Brown-Joussard ELYsees 65-77 UIIP PARIS 16e
Tokyo. Room 814, Togin Bldg., CPO Box No. 1572 Cables	C. T. Sakaguchi Marunouchi Tel: 211-3506-3509 CLARENCESAKA TOKYO

R

V

BUSINESS STAFF

BERNARD M. GITTELMAN Publisher DENNIS J. PERKINS Promotion Manager LOUIS L. MARINES Marketing Services Manager K. A. MARTINI B. A. TATUM Advertising Production WILLIAM HOWAT Circulation Director JOSEPH A. GALVAN Circulation Director JOSEPH P. BABCOCK Reader Service Manager JOHN H. KOFRON Chilton Research Services C. R. WILHIDE Washington Vice-President

Advertisers-November 1971

No liability is assumed for errors or omissions. This Index is published for a convenience.

ACDC ELECTRONICS	39
Rose Associates	
ADAMS & WESTLAKE CO. Scofield. Hiers & Malone. Inc.	25
ALLEN-BRADLEY CO	IFC
Hoffman-York. Inc.	
AMF, INC., POTTER & BRUMFIELD Fuller & Smith & Ross. Inc.	61
AMP, INC.	35
Aitkin-Kynett Co., Inc.	35
AMPERITE CO H. J. Gold Co.	26
ANALOG DEVICES, INC.	36
Kalb & Schneider, Inc.	50
AUGAT, INC.	83
Horton, Church & Goff, Inc.	

BECKMAN INSTRUMENTS—HELIPOT N. W. Ayer/Jorgensen/Macdonald, Inc.	59
BOURNS, INC. Marlborough Assoc Inc.	29
BUCKBEE-MEARS CO Midland Assoc., Inc.	14
BULOVA, Electronics Division Caroe Marketing, Inc.	69
BUSSMANN MFG. Div., McGraw-Edison Co Henderson Adv. Co.	30

CEA, Div. of Berkleonics	16
CHERRY ELECTRICAL PRDTS. CORPDO	-5, 85
Kolb/Tookey & Assoc., Inc.	

DATA PRECISION	74
DIGITAL EQUIPMENT CORP. Creamer, Trowbridge, Case & Basford, Inc.	65
DIGITRAN CO	1
J. R. Bloome Co.	62

ELCO CORP.	27
Mort Barish Assoc., Inc.	
ELECTRO SCIENTIFIC INDUSTRIES	88
Commark Communications	

GRAYHILL, INC	88
Carr Liggett Adv., Inc. GUDEBROD BROS. SILK CO., INC.	16
Coastline Adv.	10

HEATH CO	83	
Advance Advertising Service	00	
HEINEMANN ELECTRIC CO	5	
Thomas R. Sundheim, Inc.		
HEWLETT-PACKARD, LOVELAND	2	
Tallant/Yates Adv., Inc.		
HOTWATT, INC.	85	
Sears Adv.		

INDUSTRIAL REFRIGERATION CO.	76
INTERNATIONAL RECTIFIER CORP.,	
Semiconductor Division	77
William E. Wilson Co.	

JENSEN TOOLS & ALLOYS/TELVAC INSTRUMENT CO
KEPCO, INC
LITTON INDUSTRIES, INC. TRIAD DISTRIBUTOR DIV
MURA CORP
NATIONAL SEMICONDUCTOR DC-16 Chiat/Day, Inc. 78 NEW PRODUCT ENGINEERING, INC. 78 Waldie and Briggs. Inc. 78 NON-LINEAR SYSTEMS, INC. 66 Marketing Directions. Inc. 66
PANDUIT CORP
RCA, Solid State Division DC-6 RCA, Electronic Components Div. BC Al Paul Letton Co. Inc. BC RAYTHEON SEMICONDUCTOR 73 Durel Adv. 73 ROCKLAND SYSTEMS CORP. IBC Fletcher-Walker-Gussell. Inc. ROWE INDUSTRIES 76 Carr Eyster Assoc Inc. 76
SAE ADVANCED PACKAGING, INC. 32 Rose Associates 15 HOWARD W. SAMS & CO., INC. 15 Aitkin-Kynett Co., Inc. 15 SOLITRON DEVICES, INC. 71 Tobias Associates, Inc. 13 Sol Advertising 3 SPERRY RAND—Sperry Electronic Tube Div. 6 Hall & McKenzie Adv. 6
TEKTRONIX, INCDC-2 Dawson, Inc. TELVAC INSTRUMENT CO./JENSEN TOOLS & ALLOYS
UNITRODE CORP 11 Impact Adv Inc.
VARIAN ASSOCIATES

NTERNATIONAL CORNER

Cathode ray tubes

These high performance cathode ray tubes feature channel-plate electron multipliers. Using these multipliers, bandwidths of 2 GHz and 3.3 GHz have been obtained at deflection sensitivities of 20 mm/V and 5 mm/V, respectively. Laboratories d'Electronique et de Physique Appliquee, 3 Ave. Descartes, 94, Limeil-Brevannes, France.

Circle Reader Service #415

Random access memory

This 1024-bit MOS RAM is pin and performance compatible with Mostek's 4006, featuring an access time of less than 400 ns. Other features include ion implantation, full internal decoding, TTL/DTL compatible inputs, and a 16bit dual-in-line packaging with a low stand-by power requirement of less than 50 mW. No special interfacing circuitry is required, and depletion mode transistors have been added to increase operational functional density. ITT Semiconductors, Foots Cray, Sidcup, Kent, England.

Circle Reader Service #416

Semiconductor components

Varistors and resistors are included in this literature. You're given characteristics and specs, and are told why these varistors are suitable for applications such as spark suppression, voltage stabilization, and surge voltage protection of transistors, diodes, and TV tubes. Features and applications for the other resistors in the series are provided as well. C. Conradty, Nurnberg, Postfach 480, Germany.

Circle Reader Service #417

Solid-state relays

Ideal for use in the data, telecommunication, computer, teletypewriter, and telemetry fields are these solid-state polarized relays. Available standard interface relays fit standard sockets or PC boards, are suitable for high and low level data circuits, and provide speeds of up to 5000 and 1200 baud. Distortion is less than 1% and no resetting or adjustment is required. Pye TMC, 15 Sheffield St., Toronto 385, Ontario, Canada. *Circle Reader Service #418*

Digital shaft encoder

The key to this digital shaft encoder system is its transducer. It contains no lamps, photocells, switches, or electronic devices, making it ideal for hazardous environments. The system can be fitted with various output modules, enabling it to interface with many digital computers and control systems. IDM Electronics Ltd., Arkwright Rd., Reading, RG2 OHL, England.

Circle Reader Service #419 Two new ICs

New members of this family include a BCD-to-decimal decoder/driver and a monostable multivibrator. Both are available in ceramic dual-in-line packages. The first is ideal for counting/display applications, and the second in logic systems or as frequency-to-current converters, voltage-to-pulse width converters, or double pulse generators. Be sure to ask about the other members of this family from Societa Generale Semicondutori, Via C. Olivetti, 1, 20041 Agrate Brianza, Milan, Italy.

Circle Reader Service #420

New Solid State Switch

Multiply switch life with the new 5 AMP Solid State Switch from Grayhill.

Absence of moving parts, contactless operation assures infinite switch life with proper use. Provides immediate response to a low current control signal.

Close any pair of external contacts to actuate the low power control circuit —and remotely locate the solid state switch at the load to save costs, reduce weight and simplify circuitry.

Completely sealed in a compact, self-contained unit. Equipped with inte-

Circle Reader Service #54


gral heat sink. Shrugs off high shock, corrosion, moisture. Resistant to 20 G's vibration in a range of 10 to 2000 Hz. Dielectric strength: 1500 VAC, device to ground (case) AC or DC.

Like to know more? Write, or phone for literature on the Grayhill Solid State Switch Series and for our latest general engineering catalog: Grayhill, Inc., 543 Hillgrove Ave., La Grange, Ill. 60525 (312) 354-1040.

Grayhill pioneers in miniaturization

ESI DEKASTAT® stacks up as the best in a decade

Here's the smart way to build true-precision resistance decades into your instrument or system-Use an ESI panel-mounted, coaxial-dial multiple DEKASTAT. You get ± 0.01% warranteed accuracy in two, three or four decades (interpolating rheostat on last decade), throughout dc and audio frequency ranges. Exclusive ESI DEKADIAL® coaxial dials provide fast in-line reading and take up little space. Precision resistor elements are unifilar wound on mica cards using wire with exceptionally low T.C. Switch contacts are solid silver alloy. Wide range of resistance values. Buy standard values off the shelf for \$95-\$150 or give us your specifications for a custom assembly.



ELECTRO SCIENTIFIC INDUSTRIES 13900 N.W. Science Park Drive Portland, Ore. 97229 Phone: 503/646-4141

Circle Reader Service #55 THE ELECTRONIC ENGINEER • Nov. 1971

FREQUENCY SYNTHESIZER

666666

Model 5100

- Full Programmability BINARY OR BCD
- 0.001 Hz to 2 MHz Range
- No Switching Transients
- 0.001 Hz Resolution
- **Direct Digital Technique** NO MIXING OR PHASE LOCKING
- High Spectral Purity -70db SPURIOUS -60db HARMONIC
- High Stability ±2 X 10⁻⁸/°C STANDARD ±2 X 10⁻¹⁰/°C OPTIONAL
- **Precision Attenuator** 0 TO 85db IN 1db STEPS PLUS CONTINUOUS CONTROL (PROGRAMMABLE ATTENUATION OPTIONAL)


High Output Voltage

Circle Reader Service #56

R

10 VOLTS P-P, 50-OHM SOURCE IMPEDANCE

ROCKLAND SYSTEMS CORPORATION 131 Erie Street E., Blauvelt, N. Y. 10913 • (914) 359-1818



The easy way to communicate

Just look at the charts. The basic facts they present dramatize RCA's single-source capability in total product for your communications needs.

These devices are performance-proved. You get maximum dependability in communications applications.

For more information, see your RCA Representative or call Microwave Marketing: (201) 485-3900; TWX 710 995-4474. International: RCA, 2-4 rue du Lièvre, 1227 Geneva, Switzerland, or Sunburyon-Thames, U.K., or P.O. Box 112, Hong Kong.



•

0


Choose RCA traveling-wave tubes. Select from one of the industry's widest lines, supported by a 20-year background in developing and fieldtesting state-of-the-art systems.

RCA Type	Power Output (W)	Frequency (GHz)	Application
A1378	20	7.9 — 8.4	Government
A1446	20	9.8 — 10.7	Government
A1447		7.9 — 8.4	Government
A1390	20	10.7 — 11.7	Common Carrier
A1443	15	10.7 - 11.7	Common Carrier
A1455	20	12.7 — 12.95	Community Antenna Relay Syster
A1456	20	10.7 — 13.2	Common Carrier, Community Antenna Relay System
A1460	15	13.0 — 14.0	Government



Now you have the transferred-electron amplifier, introduced by RCA to the industry earlier this year. This is believed to be the first available octave bandwidth solid-state amplifier for C-band and above.

RCA Type	Power Output (mW)	Frequency (GHz)	Application
S384	250	6.0 — 8.0	Common Carrier
S385	250	8.0 — 10.0	Government, Common Carrier
S386	120	14.0 — 16.0	Community Antenna Relay System



You have accepted the transferredelectron oscillator as another of RCA's major contributions to microwave design. Now you have a choice in standard products and subsystems for pulsed and CW applications from L- through Ku-band.

RCA Type	Power Output (mW)	Frequency (GHz)	Application
S409	100	6.0 — 8.0	Common Carrier
S410 .	30	8.0 — 10.0	Government Common Carrier
S411	30	10.0 — 12.0	Common Carrier
S412	10	12.0 — 14.0	Business Radio, Community

Relay System