


"THE BIG BOARD"

**OEM - INDUSTRIAL - BUSINESS - SCIENTIFIC** 

## SINGLE BOARD COMPUTER KIT! Z-80 CPU! 64K RAM!



PARTIALLY ASSEMBLED KITS For All Sockets Installed And Soldered Add \$50.



WANT MORE INFO? Full Documentation and Schematics — \$5.

THE BIG BOARD PROJECT: Three years in the works, and maybe too good to be true. A tribute to hard headed, no compromise, high performance, American engineering! The Big Board gives you all the most needed computing features on one board at a very reasonable cost. The Big Board was designed from scratch to run the latest version of CP/M\*. Just imagine all the off-the-shelf software that can be run on the Big Board without any modifications needed! Take a Big Board, add a couple of 8 inch disc drives, power supply, an enclosure, C.R.T., and you have a total Business System for about 1/3 the cost you might expect to pay.

\*399 \*\*\*

(64K KIT BASIC I/0)

SIZE: 8½ x 13¾ IN. SAME AS AN 8 IN. DRIVE. REQUIRES: +5V @ 3 AMPS + - 12V @ .5 AMPS.

**FULLY SOCKETED!** 

FEATURES: (Remember, all this on one board!)

#### 64K RAM

Uses industry standard 4116 RAM'S. All 64K is available to the user, our VIDEO and EPROM sections do not make holes in system RAM. Also, very special care was taken in the RAM array PC layout to eliminate potential noise and glitches.

#### Z-80 CPU

Running at 2.5 MHZ. Handles all 4116 RAM refresh and supports Mode 2 INTERUPTS. Fully buffered and runs 8080 software.

#### **SERIAL I/O (OPTIONAL)**

Full 2 channels using the Z80 SIO and the SMC 8116 Baud Rate Generator. FULL RS232! For synchronous or asynchronous communication. In synchronous mode, the clocks can be transmitted or received by a modem. Both channels can be set up for either data-communication or data-terminals. Supports mode 2 Int. Price for all parts and connectors: \$49

#### BASIC I/O

Consists of a separate parallel port (Z80 PIO) for use with an ASCII encoded keyboard for input. Output would be on the 80 x 24 Video Display.

#### TWO PORT PARALLEL I/O (OPTIONAL)

be configured for remote AC off-on. Runs CP/M\* 2.2.

Uses Z-80 PIO. Full 16 bits, fully buffered, bi-directional. User selectable hand shake polarity. Set of all parts and connectors for parallel I/O: \$19.95

24 x 80 CHARACTER VIDEO

With a crisp, flicker-free display that looks extremely sharp even on small

monitors. Hardware scroll and full cursor control. Composite video or split video

and sync. Character set is supplied on a 2716 style ROM, making customized tonts easy. Sync pulses can be any desired length or polarity. Video may be inverted or true. 5 x 7 Matrix - Upper & Lower Case

FLOPPY DISC CONTROLLER

Uses WD1771 controller chip with a TTL Data Separator for enhanced reliability. IBM 3740 compatible. Supports up to four 8 inch disc drives. Directly

compatible with standard Shugart drives such as the SA800 or SA801. Drives can

#### **REAL TIME CLOCK (OPTIONAL)**

Uses Z-80 CTC. Can be configured as a Counter on Real Time Clock. Set of all

#### BLANK PC BOARD — \$149

The blank Big Board PC Board comes complete with full documentation (including schematics), the character ROM, the PFM 3.3 MONITOR ROM, and a diskette with the source of our BIOS, BOOT, and PFM 3.3 MONITOR.

#### CP/M\* 2.2 FOR BIG BOARD

The popular CP/M\* D.O.S. to run on Big Board is available for \$159.00.

#### PRICE CUT

#### PFM 3.3 2K SYSTEM MONITOR

The real power of the Big Board lies in its PFM 3.3 on board monitor. PFM commands include: Dump Memory, Boot CP/M\*, Copy, Examine, Fill Memory, Test Memory, Go To, Read and Write I/O Ports, Disc Read (Drive, Track, Sector), and Search. PFM occupies one of the four 2716 EPROM locations provided.

Z-80 is a Trademark of Zilog.

## Digital Research Computers

P.O. BOX 401565 • GARLAND, TEXAS 75040 • (214) 271-3538

**TERMS:** Shipments will be made approximately 3 to 6 weeks after we receive your order, VISA, MC, cash accepted. We will accept CQD's (for the Big Board only) with a \$75 deposit. Balance UPS COD. Add \$4.00 shipping.

**USA AND CANADA ONLY** 

#### MICRO CORNUCOPIA

11740 N.W. West Road Portland, Oregon 97229 503-645-3253

Editor & Publisher David J. Thompson

**Technical Editor** Ruth Fredine-Burt

**Graphic Design**Sandra Thompson

**Typography**Patti Morris & Martin White
Irish Setter

**Cover Illustration**Gerald Torrey

MICRO CORNUCOPIA is published six times a year by Micro Cornucopia of Oregon, 11740 N.W. West Road, Portland, Oregon 97229

#### SUBSCRIPTION RATES:

1 yr.(6 issues)	\$16.00
1 yr.(Canada & Mexico)	\$20.00
1 yr.(other foreign)	\$26.00

All subscription orders payable in United States funds only, please.

**ADVERTISING RATES:** Available on request.

**CHANGE OF ADDRESS:**Please send old label and new address.

SOFTWARE, HARDWARE, AND BOOK VENDORS: Micro Cornucopia is establishing a group of reviewers. We would very much like to review your Big Board compatible products for Micro C. Please send material to Review Editor, Micro Cornucopia.

WRITER'S GUIDELINES: All items should be typed, double-spaced on white paper or better yet, on disk. (Your disk will be returned promptly.) Payment is in contributor's copies.

**LETTERS TO THE EDITOR:** Please sound off.

CP/M is a trademark of Digital Research, Inc.

Copyright 1981 by Micro Cornucopia.

All rights reserved.

# MICRO CORNUCOPIA

**June 1982** 

The Journal of the Big Board Users

No. 6

## Spare a Dime?



New Job

With the economy hanging on by its fingernails (and slipping), and water walkers treading the unemployment lines, it might seem crazy for anyone to quit a good-paying engineering job in order to spend full time editing and publishing a small user group journal.

It is crazy, but the hours I was putting in trying to do both the job and Micro C were even crazier. So, forced to choose between the security and the dream, I chose the dream.

A Little History. On April 8 1981, we distributed 1800 flyers announcing Micro Cornucopia (the one most of you received with your boards) at the Computer Faire in San Francisco. Thirty days later we had received a total of three subscriptions.

At this year's Computer Faire (March 19, 1982) we had a meeting of Micro C subscribers and we had over 50 folks (our meeting followed the Northstar user group and we outnumbered them at least two-to-one). Quite a difference.

So now I'm on my own, free of the job with its biweekly check, free insurance, cheap parts, retirement benefits, and immediate access to some really fine fellow engineers. It's awfully hard to go out on your own when you realize all the cords you are cutting. (And I'm sure that Tektronix and other large companies know that.)

Sandy and I (plus Jennifer and Erin) figured we'd be living on a bare minimum for a while, so we had a dentalling and doctoring spree just before the health insurance turned into a pumpkin.

Of course, Sandy has been working full time on Micro C for over a year so this hasn't been a big change for her, but it's certainly a big (and good) change for me.

Stick around, we've got great things coming up. And, please feel free to tell others about us.

Get together

Announcing the first annual, semi official, international, Micro C get together. It will be held here at the house, Saturday, July 24. You are all welcome to come and spend the day (from 10 a.m. to midnight) helping us celebrate the first anniversary of Micro C. Bring yourselves, families (including children), friends, and grubbies, for a day of fun and games and eating and relaxing and computering and talking and FORTH and so forth.

We hope to have one of the new systems running by then along with, of course, my two Big Boards and the ROM burner.

Feel free to bring your specialty for the potluck lunch (if it's convenient) or some other healthful munchies. Of course, please let us know if you're planning to come and how many you'll be bringing so we won't be totally unprepared. If you're going to need lodging we may be able to suggest some places, or if you need a ride from the airport, just give us some warning.

If folks want to hang around Sunday we might all go down to the beach and build sand computers (without floppy drives).

#### Do You Need to Renew?

Check the subscription form stapled in the center of the magazine. If it's on colored stock and has RENEW emblazoned across the top then you definitely need to renew. If you aren't expiring now but want to know when you are going to expire, check your address label.

(continued on page 21)

Dear Editor,

Finding an 8116 baud rate generator can be a real problem so it might pay to mention that this chip is functionally the same as the far more common COM 5016. The only difference is that pin 9 on the COM 5016 must be tied to plus 12V. This pin is not connected on the 8116.

The COM 5016 is available from Advanced Computer Products for \$15.95.

Gary Kaufman 206 South 13th St. Apt 810 Philadelphia, PA 19107

Editor's note:

Western Digital is also making pinfor-pin equivalents of both the 8116 and the COM 5016. The WD 1943 matches the 8116 and the WD 1941 matches the 5016. I understand that the WD 1941 lists for about \$9.95.

Dear Editor,

I might be interested in setting up a modem based bulletin board for Big Board users in this area for software exchange. I have an autoanswer modem by US Robotics hooked up to automatically turn the system on and off with the carrier detect. This way the system can be run remotely.

My Big Board comes up clean with the disk doors closed, so I can leave it set up and run it from the office by modem. I also have a separate phone line which I use for the modem only.

W.N. Reese 2202 Campbell Rd Houston TX 77080

Editor's note:

Those of you interested in getting together by computer should drop Mr Reese a note and see if you can set something up.

Any of you wanting to establish a bulletin board for folks in your area should let me know and maybe we can coordinate things from here. And we can certainly let people know what you are doing.

Dear Editor,

I finally got my board running (hours of tracing to find one unsoldered pin) and now am struggling with software.

My distribution disk contains a bios that I can't assemble and I have been trying to add the printer driver from Issue #2 but it is also Z80 code.

The FORMAT.COM program returns 'DISK ERROR' without even looking at drive B. I have tried to relocate my BIOS to E800 to be compatible with other users with absolutely no success. The article in Issue 2 is not detailed enough. It just says 'Now reassemble the mess . . . ' How about a step-by-step set of instructions on how to change the BIOS to E800? In all the CP/M stuff I have purchased I have yet to find this kind of information. Might be a good article for us novices. Would also appreciate a parallel printer driver in 8080 code from anyone who has done it.

Do you plan any more regional user group meetings in Portland? I would like to attend to share information with other users.

Dave Knight PO Box 334 Chehalis, WA 98532

Editor's note:

Excellent idea for an article, Dave. If more people knew how to get in and muck around in the BIOS then there would be more custom BIOS's. You ordered user disk #1 so you now have the Crowe Z80 assembler. (If you are going to learn to write assembly code you may as well use the easiest mnemonics.)

See the editorial for the announcement of the first annual, international, Micro C get together here in Portland. It should be great fun.

Dear Editor.

I write from Iluka as one of your satisfied subscribers. To date I have only been able to contact two Australian Big Board users (two prospective new subscribers).

Iluka is a small, mainly fishing village 50 miles from the nearest coun-

try town and about 2/3 of the way from Sydney to Brisbane.

I am retired on a small cattle farm (100 head). I spent 30 years working in Sydney as an industrial, electrical, and electronic technician. My interests are still electronics and amateur radio. I would like to contact a U.S. Big Board user with similar interests.

Some computer parts are difficult to obtain here because they are too small to be worth ordering from a commercial U.S. supplier. I would like to contact someone who could occasionally purchase electronic parts for me. I would arrange to send a cash advance to cover the cost of the parts.

I enclose cash payment for the user disk because cash is easier to obtain than a bank draft. The nearest bank is 28 miles away and the slight risk of losing \$20 is better than travelling 56 miles.

Ray Evans PO Box 36 Iluka NSW 2460 Australia

Dear Editor,

I'm making a 5 1/4" (single density) Big Board floppy interface package available for \$40. The price includes the modified PFM and BIOS routines, copying CP/M and all utilities to mini-disk, plus documentation on connecting the mini to the Big Board. Anyone interested must send an original CP/M disk plus PFM ROM or Big board serial number. The format is 18 sectors/ track and 35 or 40 tracks/drive.

A note on your review on text editors. I've been using Compuview's VEDIT for about a year. It is one of the best text editors I know of. Lately I've been evaluating word processors, both for internal use and for sale with systems. If you like I can furnish you with my findings when I'm done.

I've also just received a copy of TURBODOS and will be evaluating it for use on the BB. It is a CP/M replacement that promises a 25-35%

(continued on page 7)

# ANNOUNCING THE BIG BOARD ADD-ON

#### \*\*\*\* FEATURES \*\*\*\*

Program 2708, 2716, 2732, and 2764 type EPROMS. With four programming sockets you can program lots of memory at once. Programs EPROMS sequentially or in parallel for small production runs.

Second bank (64K) of memory will allow fast screen swaps, larger EPROM program storage, etc. Memory is fully-static 6116 CMOS type RAMS which will allow RAM/EPROM intermixing. Battery back-up for CMOS RAM.

More goodies. Sixteen channels of both 8-bit A/D and D/A conversion. Connect any of the FCC approved modems by NOVATION directly into the board. Plus, there's an S-100 connector which will allow you to connect an S-100 card directly or interface with an S-100 motherboard. And speaking of features, voice output with the on-board VOTRAX phoneme generator chip.

All this plus: four serial channels, four parallel ports, everything socketed, and it runs at 4 MHz. (In fact, with all this, you may just forget about the Big Board altogether!)

This is the board you have been waiting for. This board is intended for the serious builder and the novice alike. It will be available in bare board, full kit, partial kits, and assembled and tested. The board has the same dimensions as the BIG BOARD so it piggy-backs into the same space. Available 3/20/82.

Bare board\$	99.00
Complete package	CALL

#### All Prices Plus Postage

#### \*\*\*\* OTHER BIG BOARD ACCESSORIES \*\*\*\*

Big Board power supply kit (BB + 2 DRIVES + )	85.00
Big Board power supply A&T	135.00
C.ITOH 8510 9xN matrix, graphics, 5 char sets printer (ser.)	645.00
C.ITOH 8510 same as above but par. interface	595.00
4Mhz mod that WORKS \$7.50 BIG BOARD PARTS	CALL

E.C.R.L., INC. P.O. BOX 387 CANBY, OREGON 97013-0387 503-266-4982 \*24 HRS\* or 503-656-3382

## An EPROM Programmer for the Big Board

By Jim Monesmith

438 Patterson Road Dayton, OH 45419

#### Introduction By David Thompson

The following article by Jim Monesmith will probably become the most thumb-worn piece of text in Micro C's history. After all, connecting a ROM burner to a system as powerful as the Big Board gives you a tool that will compare favorably with any DATA I/O-PDP 11 combination.

When I built the programmer, I did some fiddling with the hardware and with the software. I am including the fiddled and unfiddled versions so you can pick the system that is in tune with your own needs.

As you will see, Jim did a super job designing both the hardware and the software to read and program 2708s, 2716s and 2732s. I didn't need to read or program 2708s so I removed that part from both the circuit and from the software. I also reduced board complexity by getting 5 V and unregulated 30 V from the Big Board supply. Again, both circuits and versions of software are available.

I also got a bad case of software feature-itis and added a few little extras such as the CCITT standard CRC (cyclic-redundancy-check) so that you can tell whether or not the ROM or .COM file has loaded into memory correctly, and a check that verifies that the ROM you are about

to burn has been completely erased (you can override the check to do a reburn).

CRCK3.COM (on user disk #3) contains the same CRC algorithm I used in the modified ROM program so a CRC check on EPROM.COM generates the same CRC number as a CRC check on the original ROM. This way you can verify (to 1 part in 65,000) that the disk data matches the ROM. Not even the DATA I/O can do all this.

In both versions, the software reads ROMs into memory, compares the contents of a ROM with memory (byte by byte, reporting any differences), and programs ROMs. They will read a .COM file into the programming part of RAM so that you can burn the data into ROM. Plus, of course, you can enter the PFM monitor and shift, shuffle, and twiddle bits to your heart's content before going back into the programming routine and casting your work in silicon. (Are you drooling yet? Better crank up the old soldering iron.)

All of the software (complete source, .com, and documentation files for both versions) is on user disk #3.

Jim Chamberlain, PO Box 81, Pittsford NY 14534, 716-377-0369, is laying out a circuit board for the 2716-2732 version of the ROM programmer.

If you need to program a 2708, 2716, or 2732 EPROMs then this article is for you. The article covers construction, bigboard jumpers, and operation.

#### CONSTRUCTION

Following the schematic, construct the programmer on a wire wrap board of your choice. Don't forget to use decoupling capacitors between Vcc and ground (one .01 micro farad cap. per IC) even though they are not shown on the schematic. Also use three or four 15 mfd tantalum capacitors between the plus five volt supply and ground. Observe polarity with the + lead connected to Vcc and the other lead connected to ground. Keep these leads as short as possible.

Using connectors of your choice, construct a cable to attach the programmer to the bigboard connector I5 as follows:

#### Port A

<u>Name</u>				BB c	<u> 15</u>
DATA	BIT	0	_	PIN	6
DATA	BIT	1	_	PIN	8
DATA	BIT	2	_	PIN	10
DATA	BIT	3	_	PIN	12
DATA	BIT	4	-	PIN	14
DATA	BIT	5	_	PIN	16
DATA	BIT	6	_	PIN	18
DATA	BIT	7	_	PTN	20

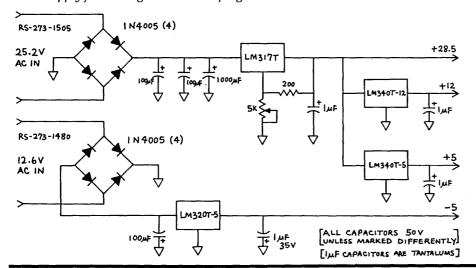
#### Port B

<u>Name</u>	BB 3	<u> 15</u>
CLOCK	PIN	26
PGM	PIN	30
PROG	PIN	32
VERIFY	PIN	34
RESET	PIN	36

GROUND (ALL ODD PINS)

Power Supply. Be sure to observe polarity of the electrolytic capacitors. For the positive supplies, the + lead must go to the positive side of the supply, and the other lead to ground. For the -5 volt supply the + lead should go to ground, and the other lead to the -5 volt supply. Be

Power supply for the original EPROM programmer



sure and mount LM340T-5 plus five volt regulator and the LM317T adjustable positive voltage regulator on heat sinks, using heat sink grease. The LM340T-12 twelve volt regulator and the LM320T-5 minus five volt regulator do not require heat sinks.

Personality Modules. Now you need to fabricate the personality modules. On separate 16 pin dip headers make the following jumper connections for the personality modules:

Editor's note: on the modified circuit, the +5 V is supplied by the Big Board's supply. Only the +25 V is regulated on the programmer board and the LM317 does

not require heat sinking. The other voltages are not required.

2716 Personality Module

pin 1 to pin 16

pin 2 to pin 15 pin 3 to pin 14

2732 Personality Module

pin 4 to pin 13

pin 6 to pin 11

pin 7 to pin 10

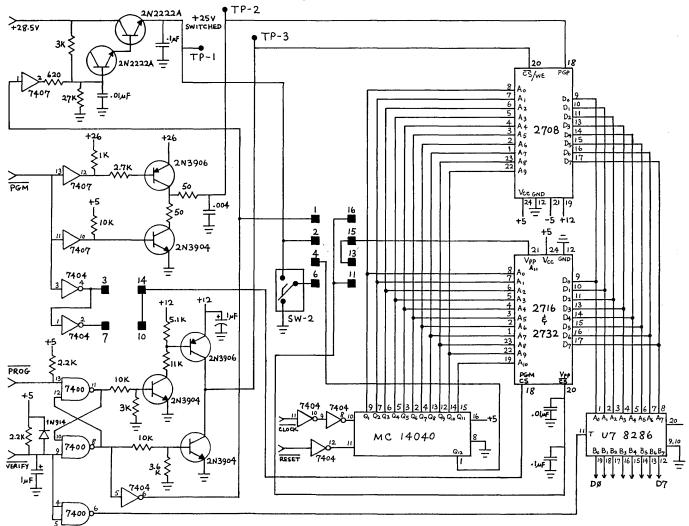
Next mount the 24 pin textool zero insertion force sockets to two 24 pin dip headers. This will make their attachment to the rest of the circuit simpler.

Finally, adjust the programming voltage. Adjust R19 while the program is running menu selection number 6 with no EPROMs in the programming sockets! Set R19 so that the voltage between test point TP-1 and ground is exactly 25.5 volts. Use an accurate high-impedance voltmeter. This voltage will work for programming 2708s, 2716s, and standard 2732s.

**CAUTION:** To program Intel 2732A parts you will have to lower the programming voltage from 25.5 V to 21 V. Otherwise you will damage the 2732A. You have been warned!

(continued next page)

EPROM programmer for 2708's, 2716's, and 2732's (original)



(EPROM Programmer continued)

#### **BIGBOARD JUMPERS**

I assume that your bigboard has the PIO parallel option installed in it. You will also need two 74LS243 I.C.s installed in sockets U90 and U92 of the PIO section. On two separate 14 pin headers, jumper the following pins, and install the headers in sockets U91, and U93:

pin 6 to pin 8 pin 5 to pin 9 pin 4 to pin 10 pin 3 to pin 11

Also jumper JB3 pin 16 to JB3 pin 14 now, jumper JB3 pin 14 to J5 pin 40. This last connection uses bit 7 on PIO port B to control the direction of

the bidirectional buffers in U90 and U92. The EPROM data is output and input on port A of the general purpose PIO. The general purpose PIO port B is used to control the programmer, with the following control signal designations:

#### Bit Data

- 0- Clock (active high)
- 1- Not used
- 2- Programming pulse (active low)
- 3- Programming mode (active low)
- 4- Verify mode (active low)
- 5- Reset (active low)
- 6- Not used
- 7- Buffer direction (0=out 1=in)

#### **SOFTWARE**

The program, available on user

disk #3, is very heavily commented, and should be self-explanatory. The program has been in use for quite some time now, and I believe it to be bug free.

Editor's note: The following is a description of the unmodified programmer routine but the operation of both is very similar. Both are menu driven and self-explanatory.

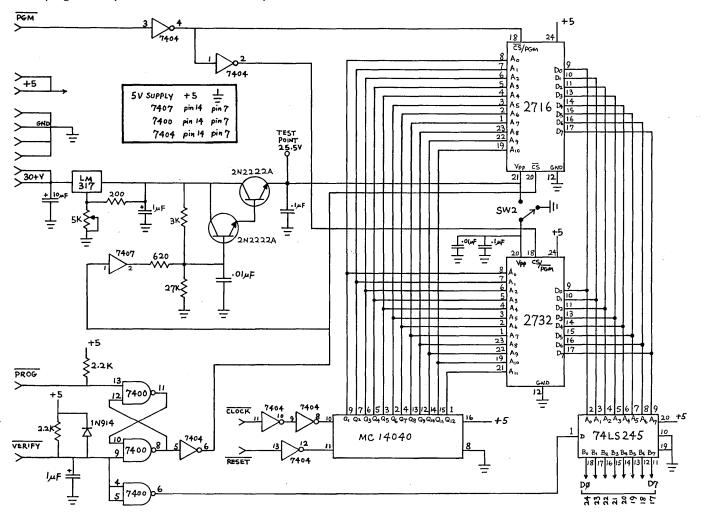
#### **OPERATION**

First, place the correct personality module (not used in the modified circuit) in the personality socket, and put the EPROM in the correct ROM socket. Then to do a:

#### **2708 READ**

Enter "1". The program will then

EPROM programmer for 2716's and 2732's (modified)



read the contents of the eprom into memory starting at location 4000 hex.

#### 2708 COMPARE

Enter "2". The program will read the contents of the eprom and do a byte-by-byte compare with the data in memory. It reports any differences, and their addresses, to the console.

#### 2708 PROGRAM

Enter "3". The routine will will program the 2708 with memory data starting at memory location 4000 hex. When the programming is complete (about two minutes) the routine will do a compare (see above).

#### **2716 READ**

Enter "4". The program will tell you to make sure that the 2716 personality module is in the personality socket and wait for you to type a space. When the program receives a space, it reads the 2716's data into memory starting at location 4000 hex.

#### 2716 COMPARE

Enter "5". The program will tell you to make sure that the 2716 personality module is in the personality socket and wait for you to type a space. When the program receives a space, it will read the contents of the eprom and do a byte-by-byte compare with the data in memory. It reports any differences, and their addresses, to the console.

#### 2716 PROGRAM

Enter "6". The program will tell you to make sure that the 2716 personality module is in the personality socket and wait for you to type a space. When the program receives a space, it will program the 2716 with memory data starting at memory location 4000 hex. When the programming is complete (about two minutes) the routine will do a compare

#### **2732 READ**

Enter "7". The program will tell you to make sure that the 2732 personality module is in the personality socket and wait for you to type a space. When the program receives a space, it reads the 2732's data into memory starting at location 4000 hex.

#### **2732 COMPARE**

Enter "8". The program will tell you to make sure that the 2732 personality module is in the personality socket and wait for you to type a space. When the program receives a space, it will read the contents of the eprom and do a byte-by-byte compare with the data in memory. It reports any differences, and their addresses, to the console.

#### 2732 PROGRAM

Enter "9". The program will tell you to make sure that the 2732 personality module is in the personality socket and wait for you to type a space. When the program receives a space, it will tell you to turn on the programming voltage, and will wait for another space. After the program receives the second space, it programs the 2732 with memory data starting at memory location 4000 hex. When the programming is complete (about four minutes) the routine will do a compare (see above).

#### READ A .COM FILE

Enter ":" at the console. The program will then ask you for the file name. Enter X:FILENAME.COM (the drive character 'X:' is optional). If it doesn't find the file the program displays an error message. The file must fit between 4000H and D3FFH, or be broken up into smaller pieces.

#### MOVE BLOCK OF DATA

Enter "0". The program will ask what size block of data to move down to 4000H. The size of the block will depend on the eprom being used. Type 1 for a 2708 eprom, 2 for a 2716 eprom, and 3 for a 2732 eprom.

#### SAVING THE CONTENTS OF EPROM

Read the eprom into memory using the programmer and the appropriate menu selection. Next type ^C. This will take you back to CP/M. Now get into DDT.COM and use it to move the data at 4000 hex down to 0100 hex.

After moving the data from 4000 hex to 0100 hex type ^C and use the SAVE command to put the eprom image on disk.

#### **EXAMPLE:**

DDT M4000,5000,0100 GO 0

SAVE XX EPROM.COM

XX depends on the size of the eprom.

2708 XX = 4 2716 XX = 82732 XX = 16

(Letters continued)

increase in disk storage, faster program loading and execution, print spooling, no-fault disk changes, pipes, and better error recovery. The entire I/O system has to be rewritten for it to run though. I'll let you know how it turns out.

I'll have a PFM replacement pretty soon which will include such additions as: auto boot, reverse video highlighting, status line with time/ date and error reporting, plus interrupt driven SIO and PIO ports.

Andrew Beck PO Box 339 Princeton Junction, NJ 08550

Editor's note:

Yes, I'm sure a lot of people would be interested in your observations on text editors and on TURBODOS. Plus, I've talked to a number of folks interested in a 5" drive interface. I'm glad you're making it available.

Dear Editor,

I have interfaced my BB to a pair of used Shugart 901s. They work quite well though a bit slower than the newer ones. So I have to put in an extra delay for the stepper motor. To do this I have to set SPEED (at 0FF6AH) to 03. This means I have to make this change with PFM each time I do a hardware reset (a pain). Is it possible to get a modified PROM?

I am using a text editor called MI-CRO-WYL. It acts almost exactly like

(continued on page 11)

#### By Ron Drafz

4820 Westgrove #2707 Dallas TX 75248

**H**ere is a way to double the number of characters the Big Board can display and design your own special characters to the Big Board. Hardware wise, it is very simple, replace the 2716 character ROM with a 2732 and change one jumper.

By replacing the original 2716-1 (350 ns) EPROM with an Intel 2732A-3 (300 ns) you double the ROM space. To save the original character set just copy the contents of the 2716 into the lower half of the 2732.

The Big Board is shipped with a jumper from U73 pin 21, to U73 pin 24. Remove that jumper and add a new one from U73 pin 21 to U71 pin 11. This upgrades the display from 128 characters to 256 characters by using 8 bits (D0b through D7b) to select the displayed character. See Figure 3.

#### Generating a character

A3 through A11 specify which character is displayed and A0 through A2 identify which horizontal line of that character to display. See Figure 1 to compute the ROM addresses.

Following is a description of how you can create your own special characters. Keep in mind that you can only use 5 by 8 out of the total 8 by 8 matrix, the remainder is blanked.

#### Down to the nits

First start with an 8 by 8 matrix (Figure 2). Bits 5, 6, and 7 are "don't cares", we'll set those to 1. A "0" in bits 0 through 4 becomes a lit pixel.

Note that you can customize the present ROM if you don't need more than 128 characters.



#### Figure 1

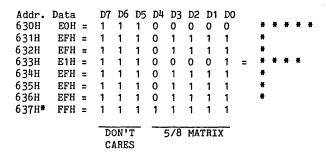
Compute the 8 ROM addresses for "F" (46H)

```
A11 A10 A9 A8 A7 A6 A5 A4 A3 A2 A1 A0
                                                ROM Address Lines
D7B B D6B D5B D4B D3B D2B D1B D0B -- SCAN --
                                                Input Data Names
           0
               0
                   0
                                                46H = "F" (0100.0110)
                      1 1 0
                                                Blanking bit (must be 1)*
                                   X
                                      X
                                          X =
                                                Select 8 bytes (000-111)
                                                which make up a character
                                      0
                                          0
                               0
                                   0
                                             =
                                                630H (Address of 1st byte)
                                             = 637H (Address of 8th byte)
                               0
                                      1
                                          1
```

\* All ROM locations 000H-3FFH and 800H-BFFH should contain 0FFH to blank the screen when this bit is 0.

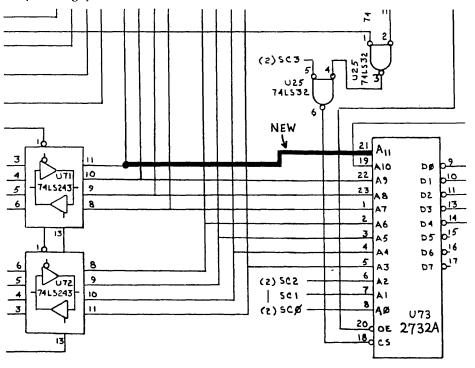
#### Figure 2

Putting an F into addresses 630H - 637H.

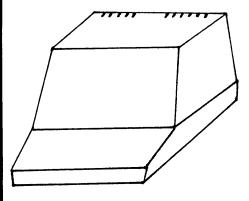


\* This row is reserved for lower case descenders on Char ROM V 2.X

Jumper change for 2732 character ROM.



## SPRING CLEARANCE SALE WHILE SUPPLIES LAST



#### **ENCLOSURES**

Four piece high-impact thermoplastic enclosure consisting of base, keyboard mounting plate, shroud and tinted plexiglas screen. Can be cut and drilled with ordinary hand tools. Ample room inside for a Big Board, keyboard, power supply, 12" monitor, and a mini-floppy disk drive. Lots of ventilation holes with a space for mounting a 4" muffin fan. Available with blank keyboard panel or precut for Cherry PRO and auxilliary keyboards. PLEASE SPECIFY.

Color—Blue. SIZE: 21" D x 19" W x 16" H.

LIST \$105

NOW ONLY \$89

plus \$7 shipping

#### I/O PANELS



**LIST \$12** 

NOW ONLY \$9

plus \$1.50 shipping



#### **MONITORS**

These 12" Motorola monitors provide sharp, clean characters in an 80 x 24 format. Wide 15 Mhz bandwidth with 800 line resolution, excellent geometry and separate video and sync inputs. Open frame design. Requires 12 VDC at 1.2 amps.

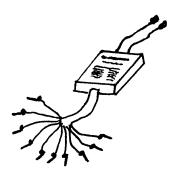
LIST \$200

NOW ONLY \$150

plus \$4 shipping

#### SUPER SAVINGS

ENCLOSURE, MONITOR AND PANEL — \$235 plus \$9 shipping



#### **OCTATRACE**

This dandy little gadget will make just about any scope display 8 channels of TTL level signals. Invaluable for troubleshooting computers. Bandwidth is greater than 3 MHz. Power supplied by circuit under test. Kit includes P.C. board, case, decal and comprehensive manual with parts list.

LIST \$25

NOW ONLY \$20

plus \$1.50 shipping

**AB COMPUTER PRODUCTS** P.O. BOX 571 Jackson, N.J. 08527 (201) 370-9889 Send us your name and address to be placed on our mailing list for other great specials.

## A Self-Loading ROM

By Rob DeVoe

3850 SE Grant Portland, OR 97214

**W**hen Dave and I started talking about offering ROM FORTH, we decided that one of the most important design goals was that it be easy to use. In fact, we first discussed adding an 'F' command to PFM which would load FORTH into RAM. However, that would have meant modifying PFM and then selling four ROMs instead of three.

So we decided a more economical approach was to use the 'G' command along with the monitor's little-known 16 byte feature. You see, when the monitor loads itself into high memory it also loads the first 16 bytes of the following ROM space into RAM (beginning at F7F0). All we had to do was create a loader that selected the ROM bank, loaded the ROMs into RAM, and then transferred control to the code in RAM; all in 16 bytes.

To set the PIO bit 7 (select the ROM bank) I had to load the A register and output it to the PIO. The block move entails loading three 16-bit registers followed by an LDIR instruction. And finally, the control transfer is a JP to a 16 bit address.

So we normally have:

```
LD
        A, OCEH
                         2 bytes - load CE into the A register
OUT
        (1C),A
                         2 bytes - output CE to port 1C (select ROM bank)
        HL,0810H
I.D
                         3 bytes - HL gets address of source
LD
        DE, 4000H
                         3 bytes - DE gets address of destination
                        3 bytes - BC gets byte count
LD
        BC, 1800H
LDIR
                        2 bytes - move code from ROM to RAM
JP
        4000H
                         3 bytes - transfer control to 4000
```

18 bytes total

However, you can reduce this to 16 bytes if you use the data in the C and E registers twice.

#### So we now have:

LD LD	HL,0810H DE,40CEH	3 bytes - HL gets address of source 3 bytes - DE gets destination, making sure that E contains CE (destination can be anywhere in upper RAM)
LD	ВС,181СН	3 bytes - BC gets byte count (since it can be anything over 1800 we will put 1C in C for double duty)
OUT	(C),E	2 bytes - write CE to port 1C, this is where we save the two bytes by using the contents of the C and E registers.
LDIR JP	40 CEH	2 bytes - move 181C bytes from 0810 to 40CE 3 bytes - transfer control to 40CE

16 bytes (perfect)

Now we have transferred the code from ROM into RAM and if the code is happy to run at 40CE, we're done. However, for FORTH I needed to relocate the whole chunk into low RAM between 0000H and 1800H. So the first bytes at 40CEH relocate FORTH again.

LD OUT	A,04EH (1CH),A	load A with 4E to reset bit 7 on port 1C output it to select the ram side in low memory
LD	BC, 1800H	BC gets byte count
LD	DE,0000H	DE gets destination
LD	HL,40EOH	HL gets source addr, 1st byte past this code
LDIR		move it
JP	0000Н	jump to new location

So, all the user needs to do to call FORTH is enter GF7F0 and in no time there appears:

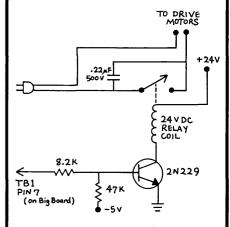
Z80 fig-FORTH 1.1 BIGBOARD 1.0

## Designer's Corner

I finally got tired of listening to my disk drives grind on and on and decided to do something. So I dug out the article on disk drive motor control and my junk box and put something together.

Initially I had the problem mentioned in the article, a huge transient on the 5V line which sent the CPU off picking daisies. The transient was caused by arcing across the relay points. I added a .22 mfd 500V capacitor across the points and whoopee, the transient was gone.

The relay in my spare parts box had a 24 V DC coil so I added a simple circuit to turn it on and off from the 4 V TTL line.



The -5V provides a reverse bias for the transistor so it turns off. The relay is a Guardian IR-1225-2C-24D.

Jim Showker User's Software 7812 White Oak Ave Northridge, CA 91325

Editor's note, just about any small DC relay should work in this application. You can use a 12 VDC relay by simply substituting the +12 V line for the +24 V or use a 6 VDC relay (they usually pull down at 4 V) by substituting the +5 V line. Otherwise the circuit is the same. Also, just about any one-watt or greater NPN transistor with reasonable gain should work in this application.

## USER'S SOFTWARE

## 20%-40% off retail. CP/M software for BIG BOARD USERS

li li	ist	users		list	users
Ashton Tate dBase II 7	00.00	517.00	Microsoft		
	95.00	218.00	BASIC 80	350.00	259.00
	95.00	440.00	BASIC COMPILER	395.00	292.00
	95.00	735.00	FORTRAN 80	500.00	369.00
Digital Research			COBOL 80	750.00	554.00
	90.00	78.00	MACRO 80	200.00	160.00
	00.00	86.00	Northwest Analytical Statpak	495.00	366.00
	00.00	431.00	Oasis "The Word" (spell check & dict.)	75.00	56.00
	50.00	105.00	Sorcim Pascal/M	395.00	292.00
CB 80 (true compiler for CBASIC 2) 5	00.00	431.00	Supercalc	295.00	218.00
	75.00	409.00	Structured Systems per module	1250.00	738.00
Ecosoft Microstat (advanced statistics) + 2	95.00	255.00	Supersoft		
Supervyz (simplifies CP/M)	95.00	62.00	DIGNOSTIC II (hardware checker)	100.00	80.00
Faircom Micro B+ (keyed file accessing) + 2	60.00	208.00	FORTH (specify Z80 or 8080)	200.00	160.00
Quickscreen (screen builder) + 1	49.00	128.00	SSS FORTRAN	250.00	200.00
Graham Dorian (requires CBASIC 2)			RATFOR (language enhancer Fortran)	100.00	80.00
	00.00	443.00	SUPER M-LIST (mail list program)	75.00	59.00
	00.00	738.00	TINY PASCAL	85.00	68.00
	295.00	218.00	DISK DOCTOR (lost data recovery)	100.00	80.00
	395.00	340.00	UTILITIES I or II	60.00	48.00
	95.00	169.00	STAR EDIT (text editor)	225.00	180.00
	195.00	277.00	NEMESIS	40.00	32.00
	250.00	154.00	DUNGEON MASTER	35.00	27.00
	00.00	615.00	ANALIZA	35.00	27.00
	750.00	462.00	ANALIZA II	50.00	40.00
Micro Pro			Systems Plus FMS 80	995.00	735.00
nonborne (moor popular nora process)	195.00	304.00	ACCOUNTING PLUS 1 module	993.00	431.00
MITTER TO THE TOTAL THE TOTAL TO THE TOTAL TOTAL TO THE T	50.00	93.00	2 modules		800.00
	345.00	396.00	2 modules		1169.00
	350.00	216.00	4 modules		1538.00
"Olivinio 1 211 (	150.00	93.00	4 modules		1336.00
DOLLINGOIL I (No. 1) mor Bo,	250.00	154.00	t unagify language		
St Eddering (Sport Gueon, alout)	250.00	154.00	+ specify language		
CALCSTAR (electronic spread sheet) 2	295.00	185.00			

Please specify computer and disk format. Enclose \$2.50 for shipping and handling. For 24 hr. service send cashier's check or money order. Personal checks take two weeks. Complete catalog-\$1, included with each order. Ca. residents include 6% sales tax. COD OK, call 213-708-8537 after business hours.

USER'S SOFTWARE 7812 White Oak Ave., Northridge, ca. 91325

#### (Letters continued)

the WYLBUR editor I am used to. Since editors are controlled by the fingers, not the head, that is a significant advantage. The price is \$250 so it is not cheap but it is very powerful.

The electronics division at Argonne National Laboratory has done extensive modifications to MODEM7, and renamed it MODEM7.5. It will handle half duplex systems, and file transfers with line by line protocols (appears to be a terminal session to an editor). The comment section in the assembly listing grants anyone permission to use the package but not permission to market. I wonder if it wouldn't be a good candidate for a user disk if it falls within the copyright permission.

Dale Koelling 5400 Webster Downers Grove, IL 60515

#### Editor's note:

Yes, I'll be glad to burn a modified ROM for anyone on the same basis that I'm doing the fast monitor ROMs and character ROMs. Just send your board number, a ROM, and a self addressed stamped envelope along with \$5.00. Or

send just the board number and \$25.00 and I'll return a custom fast ROM prepaid. Of course, include the information on the modifications (please specify the ROM address rather than the destination address, the ROM address for SPEED is 00FCH).

About the public domain software, we're operating as a non-commercial user group. \$15 per disk is more than CPMug but about half as much as some other groups charge for copies of public domain software.

#### Dear Editor,

I'm using a Persci 277 dual drive. It has a single spindle and head carriage which leads to problems unless you make the following changes to the head position table:

#### Original:

F6C3 2806 JR Z, SEL2-\$; CONTINUE IF NEW DRIVE IS READY

#### New:

F6C3 2824 JR Z,HOME-\$;HOME HEAD IF NEW DRIVE IS READY

This homes the head when changing drives. The mod may also be needed for double-sided drives.

John Ballenthin 2 Vine St. Lexington, MA 02173

Dear Editor,

Thank you for reviewing our LYNC data communications program in your February issue. We especially appreciate your printing the initialization parameters required to get LYNC running on the Big Board. We have expanded our manual to 12 pages so it's easier to use.

Since many of your readers have a limited budget we are offering a special price of \$80 (\$15 off the regular price) to anyone mentioning Micro Cornucopia when placing an order.

Also, enclosed is a check for \$16 for a one year subscription to Micro Cornucopia; it's a great publication!

Eric Randall COMPUTER-AID 1122 De La Vina Santa Barbara, CA 93101

#### A Column by Arne A. Henden

7415 Leahy Road New Carrollton, MD 20784 (301) 552-1295

**B**ecause Hampton Miller is reviewing two FORTHs in this issue, I am handling the column myself. Hampton will be back in force next issue. (May the force be with him. Ed) In this column I'll cover some happenings in the FORTH world. Following this I'll present a terminal emulator.

Benchmark Update

I've run the floating point tests using Big Board UNIFORTH. Z80 software executes basic math operations about as quickly as the 9511 processor. However, for sines, cosines and other transcendental functions the 9511 is about 20 times faster. One of the reasons that the software is so slow is that it is written in high-level FORTH. I have a complete timing breakdown that includes the LSI-11/23 and 8086 versions of UNIFORTH available for anyone who sends an SASE.

If you want fast floating point that is IEEE compatible, you are presently limited to the 2MHz 9512 or its cousin the 4MHz 8232A. These do not have the trig functions built in. It might be possible to interface the Intel 8087 co-processor to the Big Board for some super speed advantages, but the chip costs as much as the Big Board!

#### In the Journals

I plan to cover some of the more interesting FORTH utilities presented in various journals. Two of these are listed below, and others will be covered in subsequent columns

"A Disk Operating System for FORTH, An In-depth Look at How a DOS Operates" (by Peter Reece, Byte, April 1982). Reece has developed FORTHDOS, a very useful file-oriented disk utility for FORTH. It provides all of the usual directory, random and sequential record access, file locking, etc. routines and should be seriously considered for your system. It is about 27 screens long and shouldn't be difficult to implement. Extensions to FORTHDOS could include variable-length rec-

ords and fixed-length records of more than one size.

"A Screen-oriented Editor in FORTH" (by Henry Laxon, *Dr. Dobb's Journal*, September 1981). This is a public-domain editor that is very nice and has a lot of features. Commands are similar to Wordstar. It is 63 screens long and therefore will take a while to enter.

Laxon is a good writer, and you should at least look at the editor; it is an excellent example of how to document FORTH properly. If you don't already have a video editor, I recommend this one highly.

Leo Brodie, who wrote "Starting FORTH", has moved from FORTH, Inc. to Inner Access Corporation (Belmont CA). IAC offers many FORTH classes and consulting services (not cheap). Brodie is also now the editor of FORTH Dimensions, and promises to publish more applications and less system programming.

The Allen Group of Kalamazoo MI. is using FORTH to control its SMART SCOPE automotive diagnostic analyzers. Aregon Systems, Inc. of Anaheim CA. is using FORTH in its product, Data Ace, a relational data base management system. David Beers is giving a talk on Data Ace at the 1982 Rochester FORTH Conference in May. Data Ace is a commercial product and is definitely not within reach of the hobbyist's pocketbook.

A Programming Preamble

I'll be presenting a FORTH application in every column. These applications will follow FORTH-79 conventions wherever possible. Readers are encouraged to submit their own applications for inclusion, but are asked to keep non-standard words to a minimum. (Watch your language folks.)

However, there is no standard for machine-language words. I will

```
SCR # 70
  O ( A simple terminal emulation program in FORTH)
        Using the SIO-B port and the PFM monitor interface)
        Note: use either the UNIFORTH or ROM-FORTH versions)
  3 (
                    of the 3 primitives, but not both!)
   4 ( Written 1982 by A. Henden)
  5 (
                       UNIFORTH versions of the primitives **** )
              ****
   6 0F012 CONSTANT SERSTAT ( serial status routine)
     OF015 CONSTANT SERIN ( serial input routine)
  8 OF018 CONSTANT SEROUT ( serial output routine)
 9 CODE ?SIO ( --- t/f ...is any data at serial port?)
10 SERSTAT CALL, A L LD, O H LD, HPUSH, END-CODE
11 CODE SKEY ( --- c ...bring in one char from serial)
     SERIN CALL, A L LD, O H LD, HPUSH, END-CODE CODE SEMIT ( c --- ...emit char to serial port) HL POP, L A LD, SEROUT CALL, NEXT, END-CODE
 12
 13
 14
 15 DECIMAL ;S
SCR # 71
  O ( Terminal emulator , screen 2) HEX
1 ( **** ROM-FORTH form of the 3 primitives **** )
  5 06CD, 6FFO, 0026, 2BC3, 0000,
6 PSCODE ?SID ( --- t/f ...is any data at serial port?)
7 12CD, 6FFO, 0026, 2BC3, 0000,
8 PSCODE SKEY ( --- c ...bring in one char from serial)
 B PSCODE SKEY ( --- c ...bring in one char from serial)
9 15CD , 6FFO , 0026 , 2BC3 , 0000 ,
10 PSCODE SEMIT ( c --- ...emit char to serial port)
           7DE1 , 18CD , C3FO , 002C ,
 11
 12 DECIMAL ;S
 13
 14
```

usually use the UNIFORTH Z-80 assembler because it's simple. Its mnemonic conventions are straight reverse polish: "source, destination, opcode." I will present as few CODE words as possible to keep confusion down. If you have any problems converting the UNIFORTH CODE words to your FORTH's assembler, drop me a line and I'll try to help.

Z80 FORTH and ROM FORTH users can minimize the conversion by purchasing the Z-80 assembler and cursor-addressed screen editor from Unified Software Systems (was Unisoft). The price is \$25 including

shipping.

The listings for the last issue were kindly printed by Dave Thompson. Unfortunately, his printer did not have 'greater than' and 'less than' signs, and printed fractions instead. Replace every '1/4' that you see with a 'less than' and every '1/2' with a 'greater than.'

#### A Simple Terminal Emulator

The terminal emulator shown in the screens below is presented as an example of how to interface with a simple I/O device.

Think of writing in FORTH as "top-down design, bottom-up programming." You first decide what you want the final application to be and flowchart the program. Then, use CODE words (if you must!) to do the most primitive interfacing with the I/O device and test these words. Finally, build on these primitives with high-level FORTH to finish the application.

For our case, the words ?SIO, SKEY and SEMIT need to be machine-language to call the PFM monitor routines that perform I/O and status checks for serial port B. You cannot call the PFM routines directly from high-level FORTH because you cannot fill the necessary registers, and the PFM routines won't return to the FORTH "inner

interpreter" (NEXT).

However, once defined, these three primitive words give you full access to the serial port. The first screen shows the UNIFORTH form for these primitives, followed by the ROM FORTH form. Because ROM FORTH does not have a built-in assembler, the words are much more obscure, essentially being hard coded.

The word SIMP-EM is a high-level FORTH word that polls both inputs and performs output accordingly. SIMP-EM uses an infinite loop, and so will emulate a terminal until you reset your system. This basic loop is so simple that it could be entered by hand (hard-coded) with the PFM 'M' command. However, by programming in FORTH, you can add many features to the basic loop.

EMULATE is a more complex version of the emulator. It adds two functions: a means of exiting the emulator and returning to FORTH (CTRL-A from the console), and a simple terminal-to-computer file transfer (CTRL-B from the console). The file transfer routine, SEND-FILE, asks the user to enter the mass storage region to be transferred, and then sends a carriage return to the serial port (ending the last line you sent to the port), followed by the contents of all requested mass storage blocks.

For this version, you are required to have the necessary CR/LF's imbedded in the text, and some sort of file terminator at the end of the text. No handshaking, such as XON/XOFF, is included. EMULATE at least gives you an idea of how you would go about adding features.

The UNIFORTH version of the terminal emulator is far more extensive, and includes port A functions, paging, baud rate selection, etc. In addition, a small turnkey FORTH terminal emulator is currently being developed that will fit in 1-2 ROMs. This application will be discussed in greater detail in the next column.

```
SCR # 72
  O ( Terminal emulator, screen 3)
  1 : SIMP-EM ( basic emulation loop...half duplex till infinity)
        BEGIN ?TERMINAL IF KEY SEMIT THEN ?SIO IF SKEY EMIT
        THEN O UNTIL :
  5 : GETNUM ( bring in number from console, interactive)
        PAD 20 BLANKS PAD 1+ 17 EXPECT PAD NUMBER DPL 3 OK
  6
        IF DROP THEN ;
 8 : SEND-FILE ( send file to computer, interactive)
9 ." Starting block#: " GETNUM CR ." Ending block#: "
        GETNUM 1+ SWAP 13 ( cr) SEMIT DO ( loop over blocks)
 10
 11
         I BLOCK 1024 0 DO
                              ( loop over chars w/in block)
 12
           DUP I + CO SEMIT LOOP
         DROP LOOP ;
 13
 14
 15
SCR # 73
  O ( Terminal emulator, screen 4)
  1
   ( A more compilicated emulator. CTRL-A drops out of the )
  3
      emulation, CTRL-B calls SEND-FILE)
  5 : EMULATE ( endable loop of half-duplex termulation)
        BEGIN ?SIO IF SKEY EMIT THEN ?TERMINAL ( term I/O ?)
 6
         IF KEY DUP 1 = ( CTRL-A ?)
 7
           IF DROP 1 ELSE DUP 2 = ( CTRL-B ?)
 8
 9
             IF DROP SEND-FILE ELSE SEMIT THEN O ( continue flag)
 10
           THEN
 11
         ELSE O THEN
12
        UNTIL ;
 13
   ;5
 14
 15
```

(continued next page)

#### **FORTH Reviews**

#### By Hampton Miller

PO Box 816 Carpinteria, CA 93013

#### **FORTH in ROM**

Author: Type: Distributor: Price: Rob DeVoe 8080 fig-FORTH Micro Cornucopia \$65.00 - 2716 \$80.00 - 2716-1

Requires: Manual: Big Board 14 pg glossary 4 pg examples and implementation notes

**H**ave a Big Board and want to run fig-FORTH right now? Then FORTH in ROM is for you. Just plug in the three ROMs, tell PFM 'GF7F0', and presto, you're running FORTH!

Rob DeVoe has been fiercely faithful to the 8080 fig model with only a few departures. And these departures have all been in the right direction. This fidelity is both the major strength and weakness of ROM FORTH.

The strength is that your 8080 fig programs will certainly run with little, if any, modification. The weakness is that the disk is accessed on a sector by sector basis so you may

(FORTHwords continued)

#### Letters

Comments from readers are beginning to come in, and I greatly appreciate them. While most have been highly favorable, there are some dissenters. Remember, FORTH is an excellent instrument control and interfacing language. It was not designed for data-crunching, where you should use FORTRAN or PASCAL instead.

#### Next column

Cross-compiling FORTH to create small kernels dedicated to a single task is a common practice, and one ideally suited to the Big Board. Cross-compiling is the process of generating on one system (the host) a FORTH that is to be executed on a another system (the target). The MetaFORTH cross-compiler is used with UNIFORTH and will be discussed in detail. Hampton will present a simple FORTH application. Good luck and smooth programming!

load and unload the head as many as eight times each time you read a screen of data (depends on how long it takes to process each sector of data). While there is no easy hardware fix for this, software enhancements (in FORTH) are certainly possible. Watch for these in Micro C.

No application software (editors, assemblers, etc.) were delivered with my pre-release copy but David Thompson tells me that a FORTH users disk is in the making. My above-mentioned enhancements will probably find their way onto it.

#### Conclusion

Despite the head banging, I have to admit that ROM FORTH is the FORTH that I use on my own system. The price is right, the media never crashes and it meets its specifications with grace and honor.

#### UNIFORTH

Author:
Type:
Distributor:

Arne Henden Z80 FORTH-79 Arne Henden PO Box 2644 New Carrollton, MD

20784

Price: \$50.00

Floating pt: \$35.00 additional Requires: Big Board Manual: 68 pg spiral bound

The hardest thing about using UNIFORTH is getting it out of the packing materials. Arne Henden does an excellent job making sure that you get this FORTH undamaged.

#### The manual

Included with the disk is a really substantial and excellent manual. It includes step-by-step descriptions liberally sprinkled with superb examples. It's like being taught by a very knowledgeable long-time friend.

UNIFORTH is very easy to use. First you make a working copy of the distribution disk and then boot it up. A simple SYSGEN procedure allows you to tailor the package to your system. Arne has done a lot of work

making sure that you can customize the system for your own needs. For instance, most of the UNIFORTH source (in FORTH) is included on the distribution disk. The source for the machine language kernel is available to purchasers at an additional charge.

#### **FORTH-79 Standard**

UNIFORTH is an implementation of the proposed 79 standard. Users should note that most fig FORTHs are not 79 standard. Arne's manual carefully details which words are FORTH 79 standard, fig compatible, and which are unique to UNIFORTH. The glossary specifies which screen holds the FORTH source for each word (unless the word is defined in the machine language kernel).

#### **Editor**

The basic price includes a relatively easy to use editor optimized for FORTH programming. It also can be used as a general purpose text editor.

The editor supports a number of different video terminals. While most users will probably use their built-in ADM-3s, UNIFORTH also knows about H-19s and even the IBM ASCII terminal. Bravo! The editor alone is worth the price of admission.

#### **Special features**

UNIFORTH is custom fitted to the Big Board. Disk I/O is optimized, and the CTC, if present, is used to keep time and date. These added features make UNIFORTH a pleasure to use.

#### Conclusion

UNIFORTH is an excellent implementation of FORTH. It is easy to use, has many useful features and utilities, and is a real bargain. I haven't used the assembler or floating point but they appear to be of the same high caliber. More goodies are on the way from Arne which will increase the value of UNIFORTH.

## UNIFORTH

You've heard about FORTH's interactiveness, speed and versatility. NOW HERE'S YOUR CHANCE TO OWN THE BEST! UNIFORTH is a stand-alone FORTH for the Big Board. No operating system is needed -- save your bucks for more important purchases -- but if you have CP/M, there is a utility available for file transfer.

UNIFORTH is FORTH-79 standard, with the double precision integer and assembler extensions. Don't get stuck with the 128-byte "blocks" and slow disk access of fig-FORTH! All code is FULLY OPTIMIZED for the Z-80, and all Big Board devices are supported, such as the CTC for listings with date and time. Included with UNIFORTH are:

- All SOURCE CODE except for a 5K byte kernel, so you can easily modify the system. The kernel source will be available in June as part of the Programmer's Manual.
- An interactive CURSOR-ADDRESSED EDITOR (the best around!).
  Others charge the price of UNIFORTH for just this alone. All keystroke commands are logical, and include string search and replacement, even across block boundaries. Forget a command? Just inspect the omnipresent menu.
- Full Z-80 ASSEMBLER, using Zilog mnemonics, with completely logical syntax; and it supports the undocumented index register instructions.
- Full IEEE-compatable single-precision FLOATING POINT software. Eight-bit signed exponents yield more range than the AMD-9511. All functions are included, such as sines, cosines and logarithms. Compare with the other FORTHs and see the difference!
- A 136-page USER'S MANUAL. Broken into logical function divisions, it includes many examples and leads you step-by-step through the learning process.

#### Pricing:

Version 1 (without floating point) \$50 Version 2 (with floating point) \$85

Own Version 1? You can upgrade to Version 2 for only \$35. All versions distributed on IBM 3740 standard eight-inch single-density floppy disk. Postage is prepaid within the continental U. S.

UNIFIED SOFTWARE SYSTEMS
P. O. Box 2644
New Carrollton, MD 20784
(301) 552-1295

## HIGH RESOLUTION MONITOR FOR A LOW RESOLUTION PRICE


#### SUPER DEALS ON HIGH RESOLUTION TECO MONITORS.

Like Leedex or Zenith monitors, these 12 in. Teco monitors are complete, ready to connect to the Big Board's composit video output. Unlike the Leedex or the Zenith, however, the top of the line Teco features a 20 MHz bandwidth for unmatched resolution and P31 fast green phosphor. This model is crystal sharp even when displaying 132-characters per line.

However, if you insist on a display that our competition can match, we also have standard 15 MHz models with either P31 green or B&W phosphor.

These monitors are regular stock and include a complete money back guarantee. If you have any problems within three months, simply return the monitor for exchange or refund.

Also, ask about our quantity discounts on monitors and about our prices on Scientific, I-Ching, and game software.



#### CHECK THESE PRICES

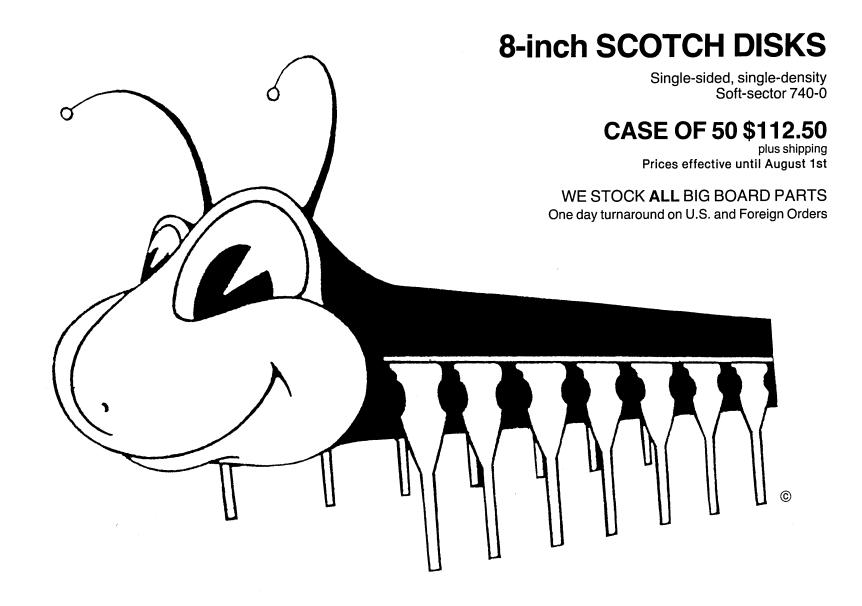
20	MHz,	green	phosphor	• • •	\$138
			phosphor		
15	MHz,	B&W			\$118

Add \$8 for shipping & handling.

#### CAPITAL LIBRARY SERVICE

Computers & Peripherals PO Box 459 Greenbelt, Maryland 20770

> 301-474-7949 or 301-474-5346 (temp. number)



YOU CAN RELY ON QUALITY
BIG BOARD ADD-ONS FROM
THE BIG BOARD'S ORIGINAL
SOFTWARE DESIGNER—RUSSELL
SMITH. SOFTWARE PUBLISHERS'
LATEST COLLABORATION PRODUCED AN
EASILY-INSTALLED, ADD-ON DUAL DENSITY
BOARD. SPECIFICATIONS:

- ♣ An assembled and tested Daughter board that replaces the 1771, plugging into the 1771 socket, enabling you to run either single or double density.
- Uses a 1791 disk controller plus a field-proven digital data separator and write precompensation circuit.
- Requires absolutely no Big Board modifications.

  Runs with 2.5 MHz clock and standard PFM monitor ROM.
- Includes a disk that contains:
  - DDSYSGEN—A double density SYSGEN program
  - DDINIT A disk initialization and verification program. Allows disks to be formatted in all standard single and double density formats.
- ♣ Available for 5¼" and 8" drive systems. (5¼" DUAL DENSITY board includes a 50 to 34 pin cable adapter.)

\$250

SOFTWARE PUBLISHERS, INC. 2500 E. Randol Mill Rd., Suite 125 Arlington, Texas 76011 (817) 469-1551

SOFTWARE PUBLISHERS, INC.

## **Updated Double Density**

#### By David Thompson

This is part two of the continuing review of double density packages available for the Big Board. The latest information from:

#### **Software Publishers**

John McFarland of Software Publishers sent me a review copy of Russell Smith's double density board. Installing the board was trivial (just lay the 8116's crystal on its side and plug in the new board), but incorporating the new CBIOS into my CP/ M was definitely not trivial. The incorporation routines are very well done and easy to use except that my BIOS ORGs at E800 (like most Big Boards).

After half a day of trying everything that appeared logical, I called John and he walked me through it in a couple of minutes. Since then, they have redone the instructions for E800 so they are very easy to fol-

You should ask about getting a

## **WANT ADS**

The following folks are reaching you for only 20 cents per word. If you would like to reach the same audience, send your words and 20 cents for each, to Micro Cornucopia, 11740 NW West Rd., Portland, OR 97229.

Wanted, software for Ham Radio, disk or ROM. Paul Cooper, K6PY, 9845 Oakdale, Chatsworth CA 91311. 213-332-4987 days or 213-993-8459 evenings.

For Sale: Big Board computer. Complete system, all options included. Board, power supply and two Shugart SA800 drives in 19 inch rack mount type cabinet. Separate monitor and keyboard. Looks and works fine. \$1200.00. 412-741-7396, Bill Artzberger, RD#2 Box 250, Nicholson RD, Sewickley, PA 15143.

IMPROVED MONITOR PROMS. Big Board monitor rewritten to your specifications and blown into a PROM or executable program on disk. Extra screen commands, port initialization, personalized sign-on message, etc. Also customized character PROMs, and any programming or consulting work on the Big Board. Jeff Richards, 25 Bowline St, Jamboree Heights, QLD, 4074, Australia. phone (07)376-3323.

new monitor ROM from Software Publishers if you order their board. Otherwise you have to use the monitor to change the contents of FF6AH from 00 to 01 each time you reset the system. The step rate of 00 on the 1793 is too fast for most drives. If you are planning to get a fast monitor ROM for your board then order one from Micro C with the modified step rate (it's the same price as the regular fast ROM).

You have to be running 2.5 MHz in order to use the double density disk formatting routine. John mentioned that he would be sending the modification needed to use formatter with a 4 MHz system.

#### Jim Monesmith

I noted in issue #5 that my characters shifted to upper case after I used my rubout key. It turned out to be a hardware problem.

You see, I made my keyboard cable 12' long so I could move around pretty much at will. That is too long for ribbon cable.

Since I shortened it to about 7' my rubout key works fine, no longer sending phantom nulls to change the case. If you have phantom nulls changing your case, try putting your keyboard on a shorter leash.

#### Otto Hiller

Otto is working on a 5" drive interface that will be compatible with the Xerox 820. This means that you will be able to read and write disks from the latest Osborne system because they also can read and write 820 disks. (Standardization in the 5" world?)

<u>FEATURE</u>	<u>HILLER</u>	<u>SMITH</u>	<b>MONESMITH</b>
DD Sector Size	256-1024	256-1024	512
Bytes/Disk (K)	480-670	480-670	600
Extended Monitor	Yes	No	Yes
Parallel Print	Yes	Yes	Yes
Serial Printer	Yes	Yes	Yes
CBIOS sourc	No (1)	No	Yes
Monitor source	No	Yes (2)	Yes
R/W single dens	Yes	Yes	Yes
Auto Density	Yes	Yes	No (3)
Added utilities (4)	Yes	Yes	Yes
Supports 5"	No (5)	Yes (6)	No (7)
4 MHz req.	Yes	No	Yes
Other BB mods	Yes	Yes	Yes
Startup time	2 hrs	40 minutes (8)	30 minutes (9)
2 Sided drives	Yes	Yes	No (10)
Documentation	?	13 pages	100+ pages (11)
Price	\$220	\$250	\$175

- 1. Otto plans to make the source for his monitor and CBIOS available later this summer.
- 2. Since Russell Smith is using the present monitor, the source is available. This also means that most monitor-dependent software such as printer drivers will run unchanged.
- 3. Monesmith supplies a simple .COM routine for setting or changing the density on a particular drive. The default for all drives is double density.
- 4. Monesmith has added a number of very neat features such as automatically searching drive A for any file not on the default drive and automatically returning to the default drive after a reboot. He has also cured the head banging which occurs when accessing data on a non-default drive. Both Monesmith and Smith have added serial and parallel print drivers.
- 5. Hiller is working diligently on making his compatible with the Xerox 820.
- 6. Specify either 5" or 8" when you order, does not support both.
  7. However, supports 8" and the new 3-1/2" double density simultaneously.
- 8. Time is spent laying the baud rate crystal on its side, formatting a disk, and incorporating the
- 9. Monesmith returns the disk you sent him with DDENSITY already incorporated into the system tracks. So you spend 30 minutes laying the baud rate crystal over on its side and adding a couple of jumpers.
- 10. Monesmith is working on double sided drive capability.
- 11. Mostly on disk. Very well written and organized.

## A New Type of Game





Welcome to an astonishing new experience! ADVENTURE is one of the most challenging and innovative games available for your personal computer. This is not the average computer game in which you shoot at, chase, or get chased by something, master the game within an hour, and then lose interest. In fact, it may take you more than an hour to score at all, and will probably take days or weeks of playing to get a good score. (There is a provision for saving a game in progress).

The original computer version of Adventure was written by Willie Crowther and Don Woods in Fortran on a PDP-10 at MIT. In this version the player starts near a small wellhouse. Upon entering the house, he finds food, water, a set of keys and a lamp. Armed with only these items, he must set out to explore the countryside in search of treasure and other objects of play. He must also confront dwarfs, snakes, trolls, bears, dragons, birds, and other creatures during his quest. The game accepts one-or two-word commands such as GET LAMP\* SOUTH\* or KILL DWARF. Of course, if you don't have the proper tool to carry out an action, or if you do something foolish, you may find yourself in big trouble.

In playing the game you wander thru various 'rooms' (locations), manipulating the objects there to try to find 'treasures'. You may have to defeat an exotic wild animal to get one treasure, or figure out how to get another treasure out of a quicksand bog. You communicate thru two-word commands such as 'go west', 'climb tree', 'throw axe', 'look around'.



## **BIG BOARD** SOFTWARE!

ORIGINAL ADVENTURE (by Crowther, Woods, Manning and Roichel) - Somewhere nearby is a collosal cave where others have found fortunes in treasures and gold, but some who have entered have never been seen again. You start at a small brick building which is the wellhouse for a large spring. You must try to find your way into the underground caverns where you'll meet a giant clam, nasty little dwarves, and much more. This Adventure is Bi-Lingual — you may play in either English or French — a language learning tool beyond comparison. Runs in 32K CP/M system (48K required for SAVE GAME feature). Even includes SAM76 language in which to run the game. The troll says "Good Luck."

THROUGH SPECIAL ARRANGEMENT WITH CREATIVE COMPUTING WE ARE ABLE TO OFFER ONE OF THE MOST CHALLENGING AND EXCITING COMPUTER GAMES EVER DEVISED. BESIDES BEING FUN, WE HAVE FOUND THAT RUNNING "ADVENTURE" IS ONE OF THE BEST TESTS FOR A BIG BOARD. SUPPLIED ON 8 IN. DISKETTE WITH INSTRUCTIONS.


> **\$29**95 (ADD \$2.00 POSTAGE)


Digital Research Computers
(OF TEXAS)

P.O. BOX 401565 • GARLAND, TEXAS 75040 • (214) 271-3538

TERMS: Add \$2.00 handling. No. C.O. Tax. Foreign order 85¢ for insurance.

TERMS: Add \$2.00 postage. We pay balance. Order under \$15 add 75¢ handling. No. C.O.D. We accept Visa and MasterCharge. Tex. Res. add 5% Tax. Foreign orders (except Canada) add 20% P & H. Orders over \$50, add





You're different. And C may be the programming language you've been looking for.

To get you interested, we sell a simple compiler called Small-C for only \$19.95. If you need more features, try our excellent CW/C<sup>®</sup> compiler for just \$49.95. (It supports a surprisingly large subset of C.) And if you would like to have the complete source code for a great C compiler, then Q/C for \$95 is what you need. All these compilers run under CP/M-80<sup>®</sup>.

Write for detailed information. You'll find that we're different too.

CP/M is a trademark of Digital Research. CW/C is a trademark of The Code Works.



5266 Hollister Suite 224 Santa Barbara, CA 93111 (805) 683-1585

(Editorial continued)

#### ROM programmer.

Be there a programmer with soul so dead that he never raised his head and said 'I'd sure like to burn this into a ROM.'

Raise your head no longer, here is a ROM programmer by Jim Monesmith. Jim sent a complete package, schematics, software etc. All I had to do was build it up, check it out and then pass it along.

So for the past several weeks I've been building and testing out the board. After a couple of days chasing an apparent problem on the burner, I located a bad run on my Big Board.

Now I'm having all kinds of fun. For instance, the character ROM just moved up to Version 2.3 when I moved the comma, semicolon, and colon down one pixel. See the article for more information.

#### Do it yourself characters.

Here is a chance to try out your new ROM programmer and be creative too. Ron Drafz demonstrates how you can create an extended character set in a 2732. The characters you create are limited to a 5/8 dot matrix, but within this restriction you are free to do whatever you want. The single hardware modification is incredibly simple. This article should also be a good starting point for anyone interested in replacing the 2716 monitor ROM(s) with one or more 2732s.

#### User's Software?

I have received more than a couple of phone calls from puzzled people pondering a purchase from User's Software (see page 12 in issue #5). It turned out that both of the phone numbers in the ad were wrong. (They hadn't proofed that part of the ad carefully.) Jim Showker took another shot at the phone numbers in this issue.

#### 4 MHz Modifications

An informal poll indicates that for a while, the Digital Research Computers 4 MHz modification was the most popular (issue #2, page 4). But a lot of folks including Digital Research have found that it doesn't work dependably with all boards. So the most popular modification now is 3.5 MHz (issue #4, page 9), with Otto Hiller's dependable 4 MHz (issue #3, page 3) running a close second. You have to be running 4 MHz (3.5 MHz won't do it) if you have either Hiller's or Monesmith's double density package.

#### Second Year

It's kind of mind boggling to think that we are actually entering our second year with the next issue. Its a tribute not only to the gnomes here (especially Sandy and Patty) who have to make up for my inadequacies but to you folks who not only subscribed to an unknown quantity but then supported us with cards, letters, articles, and phone calls. I thank you all and hope to meet you July 24th.

David A

David Thompson Editor & Publisher

#### THE DUTCH CONNECTION

A group of Big Board users in Twente, The Netherlands, have interfaced 5 1/4 inch Winchester disks to their Big Boards. They plan to introduce the host adaptor and CP/M CBIOS of their system to the American users in June 1982.

It is expected that in kit form, an entire system, hardware and software can be made available for a little as \$1500.00. The Dutch Connection will consist of a CBIOS and host adaptor to interface to a "SASI-bus". Winchester disks, controllers, cables, and power supplies to complete the system will be available from designated American sources.

There will be a complete announcement in the August issue of The Cornucopia.

APPLIED i, of Palo Alto, California, will be the American Distributer. If you wish details as soon as they are available in Palo Alto, write:

> APPLIED i 200 California Ave, Suite 205 Palo Alto, California 94306

( Please, no orders at this time. Wait for the product announcement. )

## RUN 51/4" Floppy Disk Drives ON YOUR BIG BOARD !!

SINGLE ETCH CUT AND JUMP INSTRUCTIONS SUPPLIED

(single side-single or double density)

TANDON Model TM 100-1 \$219.95 ... 2 or more --- \$214.95 ea.\*

Floppy Drive Power Connector Kit.....\$2.00\*
5%" Memorex Floppy Disks - single side solt sector, single or double density - Box of 10......\$28.00\*

#### **CALL NOW - TOLL FREE**

800-824-7888 all states except CA. 800-852-7777 for CA residents. Ask for Operator #99.

MC/VISA or C.O.D. with certified check or money 3% sales tax.

\*Plus shipping.

For into call: 316-683-9225
316-685-9445 or money order. Kansas residents add



923 Longfellow Street Wichita, KS 67207

#### HARD TO GET PARTS The Easy Way

COM 8116 \$12.50 CRYSTALS 13.89 MHz 3.00 20 MHz 3.00 5.0688 MHz 3.00 POWER CONNECTOR 3.00 RESISTOR PACKS For the Pair 1.00 POSTAGE 2.00

Digital Research Computers PO Box 401565 Garland, TX 75040 (214) 271-3538

#### IS YOUR DISK DRIVE **WORKING OVERTIME** WITH ONLY MEDIA WEAR TO SHOW FOR IT?

Your floppy drive rotates disks constantly, grinding dirt into the delicate surface which contributes to shortened media life while generating unnecessary noise.

Our Drive Control Unit energizes the drive only when disk access is absolutely necessary. Media lasts longer and the system is quiet.

 $\ensuremath{\mathsf{DCU}}$  is the best solution for drive A.C. control.

Big Board owners no longer have to look for connectors, relays, and a place to put them. DCU comes complete with everything and is designed to be easily installed within all popular 8 in. drives. DCU mounts on the disk AC connector and even energizes only on zero crossings. Aux output available for 2nd drive. (Big Board should have the CTC option)
Please order DCU/BB for Big Board systems, for all other systems order DCU and state type of drives and controller used in your system.

DCU is available in kit form for \$18.95,or assembled \$29.95. For 30 in. 2nd drive harness add \$3.00

716-377 0369
TECHNOLOGY P.O. BOX. 81
PITTSFORD N.Y. 14534

TERMS:Include \$1.50 for postage and handling.NYresidents add local tax. COD , Check or Money Order accepted.

#### For Sale

Bare Big Boards, parts, disk drives in stock.

Integrand 700DV vertical drive cabinet with power supply. Room for 2 or 3 drives & Big Board \$275.

Stock horizontal drive cabinet with Borchert Power supply. Room for 2 horizontal drives and Big Board, \$250.

The Electronics Shop 131 North Decatur Olympia, WA 98502 206-357-6304 206-352-7530 CBBS 4

# DOUBLE DENSITY FOR THE LAZY

Want the storage capacity of double density without the hassles of incorporating it into your CP/M? Want lots of extra utilities but still want the best price around?

#### Then check this out:

- Ready to boot single/double density system.
- 2. Complete documentation of simple hardware modifications.
- 3. Assembled and tested double density board (1795 based).
- 4. Extended monitor in two 2716's.
- 5. Serial and parallel print drivers.
- 6. Reads and writes 8" SD and DD or Sony  $3\frac{1}{2}$ " and 8" double density.

#### Plus the following utilities:

- Clock set and display.
- SD and DD formatters.
- Disk utility for SD and DD.

Particulars: Requires 4 MHz. Send a disk with CP/M on system tracks and two 2716-1's. Choose either 8" SD and DD, or 3½" DD and 8" DD (\$5.00 extra for both). (Call for an incredible price on Sony 3½", 300K drives.)

Double density price is \$180.00 plus \$4.00 shipping.

Jim Monesmith 438 Patterson Road Dayton, OH 45419 513-298-6926 - Home 513-426-6000 ext 481

# For Big Board Users \$25.00\*

- ★ No extra hardware required uses onboard Z80 CTC channels 0 and 1
- ★ Easy setup of time and date
- ★ Allows timestamping of files and listings
- **★** Uses memory at EFOO EFFF hex
- ★ Unix-like user interface through the use of CP/M .COM files no assembly language experience needed
- ★ For CP/M 2.2 8" single sided, single density disk systems

## Programmer's Aid Package For CP/M Users \$45.00\*

- ★ Unix-flavored utilities designed to make documentation and text processing easier
- ★ Utilities include: text formatter, "pretty" printer, file transliteration, word and character counting, file encryption/decryption and more
- **★** For CP/M 2.2 8" single sided single density disk systems

To order the above packages, send check or money order for the appropriate amount to:

## L.A. Software

6708 Melrose Los Angeles

California residents add 6% sales tax CP/M is a trademark of Digital Research Unix is a trademark of Bell Telephone Labs \* Introductory Price - Limited Time Offer

Copyright 1982 L.A. Software

#### **Especially For The Big Board From Micro C**

US, CAN, MEX Other Foreign **USER'S DISK #1** . . . . . . . . . . . . . . . . . \$15.00 \$20.00 Over 200K of software especially for the Big Board. See issue #3, page 15 Including: 1-Two fast disk copiers. for more information 2-The manual for Small C+. about the disk. Also see "Using Mo-3-A Z80 assembler. dem7" in the same 4-Two disk formatters. issue for information 5-Othello. 6-A serial print routine. about configuring 7-Modem software. the modem soft-8-Documentation for all the above.

#### Including:

- 1-Two single-disk copy programs, both with source.
- 2-The source of the Crowe Assembler.
- 3-New Crowe.com file with larger symbol table.
- 4-New CBIOS for CP/M 1.4 and 2.2 (& boot).
- 5-Disk mapper with source.
- 6-Documentation for all the above.

- 1-Unmodified ROM programmer.
- 2-ROM programmer with CRC.
- 3-Disk file CRC checker.
- 4-Source of new fast copy.
- 5-Utility isolates bad disk sectors.
- 6-Reset bit 7 (unWordstar a file).
- 7-Print fancy page headings.
- 8-And more.

#### FREE

Your choice of either user's disk or the deluxe character ROM free if you send an article or software and a ROM or extra disk.

 FORTH IN ROM
 US,CAN,MEX
 Other Foreign

 in fast ROM
 \$65.00
 \$70.00

 \$85.00
 \$85.00

Now, what you've all been waiting for—FORTH in ROM. This is standard FIG FORTH in three 2716's. FIG FORTH is standalone FORTH so you don't use CP/M at all. If you have disks, FIG FORTH handles the disk I/O. If not, you can still enjoy a most fascinating language. A simple FORTH line editor and a decompiler are available on disk.

FORTH editor & decompiler disk..... \$15.00 \$20.00

This two-ROM set takes control of the system just like FORTH does, handling its own I/O, loading Basic programs and object code routines on and off the disk or out of the third ROM. This little Basic is great for controller and utility applications.

#### **MORE ROMS**

Fast monitor ROMs for speed freaks and our famous 'better than Texas' character ROM for screen freaks.

 Fast Monitor ROM
 \$25.00
 \$30.00

 Version 2.2 Character ROM
 \$25.00
 \$30.00

- Send Big Board number with monitor ROM orders.
- Monitor & char. ROMs \$5.00 each if you send a fast ROM and a stamped, self-addressed return envelope.

ISSUE #1 ISSUE #2 Power Supply Parallel Print Four MHz Mods RAM Protection Drive Motor Cont. Configuring Modem 7 Video Wiggle **Shugart Jumpers** 1/2 PFM.PRN 1/2 PFM.PRN Reverse Video Cursor Plus More (16 pgs) Plus More (16 pgs) Plus More (16 pgs)

ISSUE #5 ISSUE #6 **Keyboard Translation** Word Processing **EPROM Programmer** More 4 MHz Mods Customizing Characters Two Great Spells Modems, Lync & SIOs Two Text Editors Double Density update Undoing CP/M ERASE Scribble, a Formatter Terminal in FÓRTH Plus More (20 pgs) Plus More (20 pgs) Plus More (24 pgs)

Screen Editor in Small C............\$39.00 \$44.00 A simple but full-function screen text editor plus a text formatter, all written in Small C by Edward Ream. This package includes the editor and formatter .COM files setup for the Big Board, Small C itself, and source code for all. With the documentation this is over 400K on a flippy disk. Edward is selling this package for \$50, you can buy it from us for \$39 (and Ed gets a royalty). Where else can you get an editor, a formatter, a C compiler, and source for all for under \$40?

#### Latest on the New Board

More information about the Cal-Tex 8200 has filtered in during the last month.

- 1. The prices are: \$245 bare board (with ROMs and PALs), \$695 for complete 4 MHz kit (not \$595 as they originally announced), and \$895 assembled and tested.
- 2. Delivery of the bare boards is scheduled to begin sometime during the first two weeks in June, with the kits and assembled packages to follow a few weeks later.
- 3. They are not planning to make the source of the CBIOS or monitor available free. If they decide to make them available at all, there will probably be an extra charge.
- 4. Bill Siegmund mentioned that he will not have time to provide lots of support to purchasers and he says that because of the DMA, troubleshooting the new system will be much more involved than the Big Board. So he is discouraging beginners from tackling a bare board or kit. He also plans to charge more for factory ser-

vice than Digital Research Computers, and may refuse to repair boards that were badly assembled or damaged. (We've noted that a surprising number of folks are planning to purchase the assembled and tested units.)

You can reach Cal-Tex at 780 Trimble Road, Suite 504, San Jose, CA, 95131. (408) 942-1424.

Micro C will be supporting the 8200 as well as continuing to support all the super Big Board folks.

### ANNOUNCING

## DOUBLE DENSITY **DISK INTERFACE** FOR THE BIG BOARD

New floppy interface package for the Big Board lets you read and write single and double density disks with 128, 256, 512, and 1024 Bytes/sector.

The package includes:

- 1. Fully assembled and tested board, cable and connector to replace the 1771. Board contains 5 ICs including a Western Digital 1795.
- 2. An extended monitor in two 2716s.
- 3. A disk containing:
  - Disk formatting program. (128, 256,512,1024 bytes/sector)
  - Disk copying program.
  - An overlay for MOVCPM.COM
  - A double density SYSGEN
- 4. Documentation
  - Dependable 4MHz mod
  - Jumpers to add to the Big Board.

Sector size is determined by how the disk was formatted and is totally transparent to the user.

Disk capacity ranges from: 241K for SS, SD, 128 bytes/sector to 668K for SS, DD, 1024 bytes/sector

Requires minor modification to Big Board and requires that Big Board run 4 MHz.

Available December 15, 1981.

Price: \$220

Otto Hiller Co. Scientific Equipment P.O. Box 1294 Madison, WI 53701 608-271-4747 3-5 pm

## **Bring the flavor of Unix** To vour Z80-based CP/M system with Unica

"Unicum: a thing unique in its kind, especially an example of writing. Unica: the plural of unicum.

The Unica: a unique collection of programs supporting many features of the Unix operating system never before available under  ${\sf CP/M}$ . The Unica are more than software tools; they are finely crafted instruments of surgical quality. Some of the Unica are:

binary file compare

cat catenate files

copy one or more files disk map and statistics horizontal file catenation hc create file links (aliases)

directory lister move (rename) files, even across users mν

remove files

source file compare, with resynchronization in-memory file sorter search multiple files for a pattern

spelling error detector, with 20,000 word dictionary

Each Unicum understands several flags ("options" or "switches") which control program alternatives. No special "shell" is needed; Unica commands are typed to the standard CP/M command interpreter. The Unica package supports several Unix-like facilities, like filename user numbers: sc data.bas;2 data.bas;3

(compares files belonging to user 2 and user 3);

Wildcard patterns:
rm \*tmp\* -v
(types each filename containing the letters TMP and asks whether to delete the file);

I/O redirection: ls -a ►list

(writes a directory listing of all files to file"list"); P i p e s:

cat chap\*! sp! srt > lst: (concatenates each file whose name starts with "chap", makes a list of mispelled words, sorts the list, and prints it on the listing device).

The Unica are written in XM-80, a low level language which combines rigorously checked procedure definition and invocation with the versatility of Z80 assembly language. XM-80 includes a language translator which turns XM-80 programs into source code for MACRO-80, the industry standard assembler from Microsoft. It also includes a MACRO-80 object library with over forty "software components", subroutine packages which are called to perform services such as piping, wildcard matching, output formatting, and device-independent I/O with buffers of any size from 1 to 64k bytes.

The source code for each Unicum main program (but not for the software component library) is provided. With the Unica and XM-80, you can customize each utility to your installation, and write your own applications quickly and efficiently. Programs which you write using XM-80 components are not subject to any licensing fee.

Extensive documentation includes tutorials, reference manuals, individual spec sheets for each component, and thorough descriptions of each Unicum.

Update policy: each Unica owner is informed when new Unica or components become available. At any time, and as often as you like, you can return the distribution disk with a \$10 handling fee and get the current versions of the Unica and XM-80, with documentation for all new or changed software.

The Unica and XM-80 (which requires MACRO-80) are priced at \$195, or \$25 for the documentation. The Unica alone are supplied as \*.COM executable files and are priced at \$95 for the set, or \$15 for the documentation. Software is distributed on 8" floppy disks for Z80 CP/Musching 2 protects. CP/M version 2 systems.

Knowlogy

"Shaping Knowledge for Evolving Worlds" P.O. Box 283 Wilsonville, Oregon 97070

Visa/Mastercard customers call (503) 639-3420 after hours for next day shipment.

CP/M is a trademark of Digital Research; Unica is a trademark of Knowlogy: Unix is a trademark of Bell Telephone Labs; XM-80 is a trademark of Scientific Enterprises; 280 is a trademark of Zilog Inc.



11740 NW WEST ROAD PORTLAND, OREGON 97229 BULK RATE U.S. POSTAGE PAID Portland, OR Permit No. 935

# MICROTIME 80

**CLOCK/CALENDAR BOARD** 

8 MASKABLE INTERRUPTS — 1/10 SECOND TO EVERY MONTH
FULL TIME AND DATE FUNCTIONS — TO 1/1000 SECOND
A PLUG IN REPLACEMENT FOR THE Z-80 CPU CHIP
PROGRAMMABLE INTERRUPT REGISTER
PROGRAMMABLE ALARM REGISTER
NICAD BATTERY BACKUP

**COMPLETE KIT** 

\$6495

**ASSEMBLED & TESTED** 

**\$79**95

Add \$2.00 Postage & Handling

N.J. Residents Add 5% Sales Tax

Send Check or Money Order to:

AB COMPUTER PRODUCTS P.O. BOX 571 JACKSON, N.J. 08527 (201) 370-9889

## SUBSCRIPTION FORM

(It's OK to brag!)

☐ I own a big board (Hooray!) ☐ I don't own a Big Board but am very interested (7	There's hope)	
	EXPERTISE Guru=5 Novice=0	INTEREST Fanatic=5 None=0
Software Systems		
Software Applications		
Languages 1.		
2		
3	_	
Hardware		
Are you willing to be a resource in the areas whyour expertise is 4 or 5?  love to □  probably □  maybe □  no □		ture?
How are you using the Big Board?  Home System □  Business System □  Software Development □  OEM □  Education □  Other □	you working o	exciting adventure (misadventure) are
What kinds of information do you need right nov	If you get the in enlisting yo scription, you subscribe, lots encourage lots hour or two ar ments down o	idea that this document is as interested our aid and ideas as it is in getting a sub- i're right. Lots of people are willing to sof people have ideas - and we'd like to sof people (especially you) to take an and put ideas and needs and accomplish- in paper or disk. Then we can pass them is and that's what this journal is all about.
Send me six issues (1 yr.) of MICRO CORNUCOP for the balance of the subscription. (Issue #1 was p		
	.S. funds) es, Specify #s	Other Foreign  ☐ \$26.00 (U.S. funds)  ☐ Back issues, Specify #s  \$3.00 each (U.S. funds)
NAME	PHC	ONE (?)
ADDRESS		
CITY		
□ Renewal MICRO CORNUCOPIA • 11!		

## ORDER FORM

USER'S DISK		US,CAN,MEX Other Foreign . \$15.00 \$20.00	FORTH IN ROM .	J	s,can,mex \$65.00	Other Foreign \$70.00
Including: 1-Two fast o		See issue #3, page 15 for more information	Now, what you've This is standard FIG	a fast ROM	—FORTH 16's. FIG	FORTH is
2-The manu 3-A Z80 ass	ıal for Small C+. embler.	about the disk. Also see "Using Mo-		so you don't use CP/ handles the disk I/O.		
4-Two disk		dem7" in the same	enjoy a most fascina	iting language. A sim	ple FORTI	
5-Othello.		issue for information		r are available on disk		¢20.00
6-A serial p 7-Modem se		about configuring the modem soft-	FUK 1 H eattor & ac	compiler disk	\$15.00	\$20.00
	tation for all the above.	ware.	TINY BASIC IN RO	OM	\$35.00	\$40.00
HISER'S DISK	[ <b>#2</b>	. \$15.00 \$20.00	This two POM set to	in fast ROM akes control of the sys		\$50.00
	folks with single-drive sy			wn I/O, loading Basic		
want to try the	eir hand at extending an a	assembler. Also a new	code routines on an	d off the disk or out of	the third F	ROM. Ťhis
	arallel printer interface. R les head banging, suppo			or controller and utilit	y applicati	ons.
	instructions for the simp		MORE ROMS Fast monitor ROMs	for speed freaks and	l our famo	ous 'better
your CP/M (u	sing only DDT and SYS		than Texas' characte	er ROM for screen frea	aks.	
also included.						\$30.00
Including: 1-Two singl	e-disk copy programs, bo	oth with source.		t <b>er ROM</b>		\$30.00
2-The sourc	e of the Crowe Assemble	r.	<ul> <li>Monitor &amp; char. I</li> </ul>	ROMs \$5.00 each if yo	ou send a	
	ve.com file with larger sy OS for CP/M 1.4 and 2.2 (		and a stamped, se	lf-addressed return e	nvelope.	
	per with source.	& 500t).	BACK ISSUES(eacl	h)	\$ 3.00	\$ 5.00
	tation for all the above.			nand from new sub		•
LICEDIC DICK	. 42	¢1E 00     ¢20 00		ing back issues in prir		
This is the dis	K#3	. \$15.00 \$20.00 ding Jim Monesmith's	ISSUE #1 Power Supply	ISSUE #2 Parallel Print	ISSUE #3 Four MHz N	<b>Mods</b>
ROM prograr	nmer. Two versions of	programmer software	RAM Protection Video Wiggle	Drive Motor Cont. Shugart Jumpers	Configuring Safer Forma	
	le CRC checker. Also co		1/2 PFM.PRN	1/2 PFM.PRN	Reverse Vid	eo Cursor
	U77) and source for a sub plus more. (And docume		Plus More (16 pgs)	Plus More (16 pgs)	Plus More (1	l6 pgs)
Including:	_		ISSUE #4 Keyboard Translation	ISSUE #5 Word Processing	ISSUE #6 EPROM Pro	orammer
	ed ROM programmer.		More 4 MHz Mods	Two Great Spells	Customizin	g Characters
	grammer with CRC. CRC checker.		Modems, Lync & SIOs Undoing CP/M ERASE	Two Text Editors Scribble, a Formatter	Double Den Terminal in	
4-Source of	new fast copy.		Plus More (20 pgs)	Plus More (20 pgs)	Plus More (2	24 pgs)
	lates bad disk sectors.			nall C		\$44.00
	' (unWordstar a file). y page headings.			nction screen text edite nall C by Edward Rea		
8-And more			cludes the editor ar	nd formatter .COM fil	les setup f	or the Big
	FREE		Board, Small C itsel	f, and source code for er 400K on a flippy dis	r all. With	the docu-
Your choice	e of either user's disk or th	ne deluxe character	this package for \$50	), you can buy it from	n us for \$3	9 (and Ed
	f you send an article or so	oftware and a ROM	gets a royalty). Whe	re else can you get an	editor, a fo	rmatter, a
or extra dis	K.		C compiler, and sou	rce for all for under \$	40?	
QUANTITY DE	SCRIPTION			PRICE EACH	TO	OTAL
		The state of the s				
			· · · · · · · · · · · · · · · · · · ·			
Prices include r	nedia, package & 1st class	s postage (air mail for O	ther Foreign)		1	l
				TOTAL ENCLOSED	-	
NAME				<u>-</u>	<u> </u>	
ADDRESS				U.S. fu — (payah)	nds only, e on a U.S	please . bank)
C111		JIAIL		MICEC	hecks paya	COPIA