


Industrial telemetry is growing along with factory automation, a money-saving stress on quality surveillance and centralization of control within plants. Needed

are more and improved sensors in remote places, higher-capacity data links—both microwave and hardwire—and faster analog and digital displays. See page 28.



Do you face a make or buy decision on power supplies?

Announcing Lambda's new 85W negative power hybrid voltage regulator



85W,-5.2V,5A . \$20 ea. \$

in quantity)

\$35 ea.(in quantity) of 1 \$18 ea. (in quantity) of 1000

also available

62W positive power hybrid voltage regulators 62W, 5V, 3A \$25 ea. (in quantity) of 1

\$14 ea. (^{in quantity}) \$11 ea. (^{in quantity})

85W positive power hybrid voltage regulators 85W, 5V, 5A \$30 ea. (in quantity)

\$18 ea. (^{in quantity}) \$15 ea. (^{in quantity})

φ15 ea. (_{of 1000})

100,000 hours MTBF demonstrated

1-DAY DELIVERY

Send for 1973 Power Supply Catalog and Application Handbook


Regulation: 0.2% line 0.2% load Ripple: 2mV RMS



 MELVILLE, NEW YORK 11746
 515 Broad Hollow Road
 Tel. 516-694-4200
 ARLINGTON HEIGHTS, (CHICAGO) ILL. 60005
 2420 East
 Oakton St., Unit Q
 Tel. 312-593-2550

 NORTH HOLLYWOOD, CALIF. 91605
 7316 Varna Ave.
 Tel. 213-875-2744
 MONTREAL, QUEBEC
 100C Hymus Blvd., Pointe-Claire, Quebec-730
 Tel. 514-697-6520

EXAR'S IC WAVEFORM GENERATOR SPEAKS FOR ITSELF



Yes, the XR-205 monolithic waveform generator speaks for itself in a cost-saving way that systems designers can understand.

Just one Exar XR-205 device provides sine, square, triangle, ramp and sawtooth waveforms without additional active components. By adding a second XR-205, you can create amplitude, frequency or phase modulated varieties of these basic waveforms. So two XR-205 for \$16.00 each, in 1-24 quantities, are able to replace comparable large discrete waveform generators selling from \$200 to \$1300. At the same time they greatly reduce system weight, complexity and power consumption.

Waveshaping is accomplished by a unique monolithic diode-resistor combination with only about 2 percent total harmonic distortion. The harmonic content of the sinusoidal output is relatively independent of the modulation input and frequency of operation.

Here's how the XR-205 works: each chip contains three separate logic sections. A Voltage-Controlled Oscillator section with a frequency range of 0.1 Hz to more than 10 MHz generates the basic waveforms by means of an emitter-coupled multivibrator. A Balanced Modulator provides the wave-shaping and amplitude modulation. A highly linear four quadrant analog multiplier is used for suppressed carrier modulation as well as for conventional double sideband AM generation. A Buffer Amplifier provides a low impedance output with high current drive capability.

To get you started at a modest cost, ask us for the XR-205K Waveform Generator Kit. The kit sells for \$28.00 in small quantities and is comprised of two XR-205 devices, a drilled and etched circuit card, and detailed assembly and hookup instructions.

For more information or an order call Jim Shales, Director of Marketing at Exar. He and his people speak your language.

EXAR SPEAKS YOUR LANGUAGE



EXAR INTEGRATED SYSTEMS

750 Palomar Sunnyvale, California 94086 (408) 732-7970 TWX 910-339-9233

EXAR SALES REPRESENTATIVES Alabama, Georgia, Mississippi, North Carolina, South Carolina and Tennessee: K&E Associates, Kennesaw, Georgia (404) 974-4264 Arkansas, Louisiana, Oklahoma and Texas: Evans-McDowell, Dallas, Texas (214) 238-7157 California: De Angelo, Rothman and Co., Culver City (213) 398-6239, Logan Sales Co., Redwood City (415) 369-6726 Connecticut, Maine, Massachusetts, New Hampshire, Rhode Island and Vermont: Com-Sale, Waltham, Massachusetts (617) Indiana, Kentucky and Ohio: McFadden Sales, Columbus, Ohio (614) 221-3363 Idaho, Oregon and Washington: SD-R' Products & Sales, Bellevue, Washington (206) 747-9424 Illinois and Wisconsin: Mar-Con Associates, Inc., Skokie, Illinois (312) 675-6450 Maryland, Virginia and Washington, D.C.: Rep-tron, Inc., Silver Spring, (301) 593-4844 New Jersey (South) and Pennsylvania: Harry Nash Associates, Willow Grove, Pennsylvania (215) 657-2213 New Hersey (North) and New York: MOS Associates, Floral Park, New York (516) 694-5923 Canada: Harvard Electronic Sales, Laval, Quebec (514) 681-1400 EXAR DISTRIBUTORS California: Intermark Electronics, San Carlos (415) 592-1641, San Diego (714) 279-5200, Van Nuys (213) 782-0362. Colorado: Intermark Electronics, Denver (303) 936-8284 Massachusetts: Gerber Electronics, Dedham (617) 329-2400 Washington: Intermark Electronics, Seattle (206) 767-3160

ELECTRONIC DESIGN 4, February 15, 1973

INFORMATION RETRIEVAL NUMBER 2



For the really tough applications, OEM's like Magnavox choose HP.

We all know what collisions at sea can mean to a company's reputation. That's why Magnavox sought reliability above all else in choosing the HP 2100A minicomputer for its all-weather, worldwide Satellite Navigation System. It brings added safety and economy to the operation of large ocean-going vessels. Including the new deep-draft supertankers which must navigate through narrow channels.

In fact, reliability is one of the major reasons why OEM's are using Hewlett-Packard's line of thoroughly modern minis for their systems. But reliability is not enough. Magnavox, like any OEM, also must be competitive in their market place. Hewlett-Packard's 2100A solved their need. Competitive? Just try us!

And modular. So compact and rugged that entire Magnavox systems can be transferred from one vessel to another. Adaptable, too. Commercial transports, oil tankers, passenger ships, exploration vessels for the Navy and Coast Guard. Virtually every large ship plying the waterways of the world can use this system to pinpoint instantly its position anywhere in the world. Night or day.

Peripherals? HP offers OEM's a wide range of competitively priced system components to choose from. No more shopping around for compatible black boxes for your system.

More competitive hardware, firmware, software, spare parts, docu-INFORMATION RETRIEVAL NUMBER 3 mentation, training, and service for the OEM from Hewlett-Packard – worldwide.

Are you laying your reputation on the line without an HP mini? Call your local HP sales engineer for details on fitting the right mini into your system. Or write Hewlett-Packard, 1501 Page Mill Road, Palo Alto, California 94304; Europe: P.O. Box 85, CH-1217 Meyrin 2, Geneva, Switzerland; Japan: YHP, 1-59-1, Yoyogi, Shibuya-Ku, Tokyo, 151.





NEWS

- 25 News Scope
- 28 **Sophisticated telemetry systems** are making it big in industry as the costs continue to tumble.
- 33 **Optically controlled PMOS logic** bypasses the problem of pin limitations in MSI and LSI.
- 37 Offbeat connector design stops lightning from entering circuits.
- 45 Technology Abroad
- 47 Washington Report

TECHNOLOGY

- 54 **Boost a/d rates with staggered operation.** But analyze the system carefully. You may find that external timing constraints limit the attainable speeds.
- 60 **Get wider dynamic range in a log amp.** Build the device with only a couple of monolithic operational amplifiers and a few discrete components.
- 66 Lift IC op-amp performance at high frequencies by adding a 'fast' amplifier. You'll get slew rates to 1000 V/sec., without impairing open-loop gain or dc temperature stability.
- 72 **Compute the noise figure** of a system with this simple nomogram. All entries to the chart, and the answers, are in convenient dB power ratios.
- 76 **Creativity—every engineer has some,** says this manager. The trick is to use two types of thinking in series, and never look for the 'best' way.
- 82 Ideas for Design: Adjustable sinewave audio oscillator employs improved agc for wide frequency range . . . Dual comparator and R-C filter estimate probability density functions . . . Line receiver rejects common-mode spikes but employs only two flip-flops.

PRODUCTS

- 91 ICs & Semiconductors: BCD decade counter exceeds 600 MHz; uses only 420 mW.
- 100 Instrumentation: Skinny 3-1/2-digit DPM offers fat performance, low cost.
- 108 Modules & Subassemblies

Data Processing

- 127 Packaging & Materials
- 130 Microwaves & Lasers

120 Components

Departments

114

- 51 Editorial: Price is a vital spec; So why the secrecy?
- 7 Across the Desk

- 144 Vendors Report
- 136 Application Notes137 New Literature
- 148 Advertisers' Index
- 150 Product Index
- 144 Bulletin Board

- 152 Information Retrieval Card
- **Cover:** Command center for a blast furnace at the Indiana Harbor complex of Youngstown Sheet and Tube Co. was built by Cutler-Hammer's Industrial Systems Div. in Milwaukee.

ELECTRONIC DESIGN is published biweekly by Hayden Publishing Company, Inc., 50 Essex St., Rochelle Park, N. J. 07662. James S. Mulholland, Jr., President. Printed at Brown Printing Co., Inc., Waseca, Minn. Controlled circulation postage paid at Waseca, Minn., and New York, N. Y., postage pending Rochelle Park, N. J. Copyright © 1973, Hayden Publishing Company, Inc. 84,392 copies this issue.

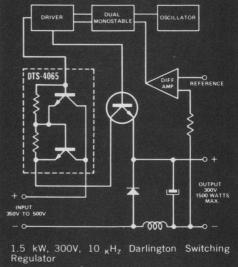
NOW, 400V & 600V DARLINGTONS FROM



Delco Electronics

DIVISION OF GENERAL MOTORS CORPORATION, KOKOMO, INDIANA

Delco's new DTS-4000 series Darlingtons with $V_{CEO'S}$ of 400V and 600V are triple diffused mesa units built for rugged duty. They come to you with a practical 15 Ampere rating that you can depend on all the way up to the high voltage requirements of ac motor speed controls, for instance—or the 1.5 kW switching regulator in the illustration. And they offer new possibilities

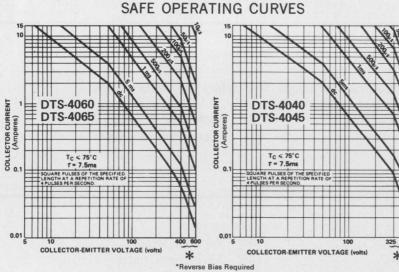


in circuit design where dc drive conditions may have created awkward problems when using SCR's.

Our new Darlingtons can save you space and give you more design flexibility. The high energy capability of the DTS-4000 series is


TYPE	VCEO	IC (Cont.)	VEBO (Max.)	V _{CEO} (sus)	hFE @ IC	t _f (com. base)	P _D (max.)
DTS-4040	400V	15A	20V	325V	250/3A	0.25µs	100W
DTS-4045	400V	15A	20V	325V	500/3A	0.25µs	100W
DTS-4060	600V	15A	20V	4000	250/3A	0.25µs	100W
DTS-4065	600V	15A	20V	400V	500/3A	0.25µs	100W

NPN-Triple diffused Darlington transistors packaged in solid copper TO-204MA (TO-3) cases.



HIGH ENERGY THE KOKOMOANS.

4030



backed by safe operating curves up to 600 volts, as shown at left. And to further aid your circuit design h_{FF} is plotted continuously from 15mA to the maximum collector current rating of 15A.

As you expected, the new DTS-4000's are in stock and ready for delivery. Contact us or your nearest Delco distributor for complete details. Ask for Application Note 52 on the switching regulator.

Now available from these

distributors in production quantities:

- ALA., BIRMINGHAM . Forbes Distributing Co., Inc. (205)-251-4104
- ARIZ., PHOENIX . Sterling Electronics (602)-258-4531
- (213)-685-5511 Radio Products Sales, Inc. (213)-748-1271

CAL., PALO ALTO • Kierulff Electronics, Inc. (415)-968-6292

CAL., REDWOOD CITY . Cramer/San Francisco, (415)-365-4000

CAL., SAN DIEGO . Radio Products Sales, Inc. (714)-292-5611

CAL., SAN DIEGO • Kierulff Electronics, Inc. (714)-278-2112 COLO., DENVER • Cramer/Denver (303)-758-2100

Denver Walker Electronics (303)-935-2401

CONN., NORWALK • Harvey/Connecticut (203)-853-1515 MIAMI SPRINGS . Powell/Gulf Electronics FLA.

(305)-885-8761

FLA., ORLANDO • Powell/Gulf Electronics (305)-859-1450

ROSEMONT (Chicago) . Kierulff Electronics (312)-678-8560 SKOKIE (Chicago) . Bell Industries (312)-111

282-5400 IND., INDIANAPOLIS . Graham Electronics Supply,

Inc. (317)-634-8202 MD., BALTIMORE • Radio Electric Service Co. (301)-

823-0070 MASS., NEEDHAM HEIGHTS • Kierulff Electronics, Inc., (617)-449-3600

MASS., NEWTON . The Greene-Shaw Co., Inc. (617)-969-8900

MICH., FARMINGTON • Harvey-Michigan (313)-477-1650

MINN., MINNEAPOLIS • Stark Electronics Supply Co. (612)-332-1325

MO., KANSAS CITY • Walters Radio Supply, Inc. (816)-531-7015 MO., NO. KANSAS CITY . LCOMP-Kansas City, Inc.

(816)-221-2400 MO., ST. LOUIS . LCOMP-St. Louis, Inc. (314)-647-

5505

N.J., CLIFTON • Eastern Radio Corporation (201)-365-2600, (212)-244-8930 N.Y., BINGHAMTON • Harvey/Federal (607)-748-8211

N.Y., EAST SYRACUSE . Cramer/Syracuse (315)-437-6671

N.Y., ROCHESTER • Cramer/Rochester (716)-275-0300

N.Y., WOODBURY • Harvey/New York (516)-921-8700, (212)-582-2590 OHIO, CINCINNATI . United Radio, Inc. (513)-761-

OHIO, CLEVELAND • Pattison Supply (216)-441-3000

OHIO, DAYTON • Kierulff Electronics (513)-278-9411

PENN., PHILADELPHIA . Almo Electronics (215)-676-6000

PENN., PITTSBURGH • RPC Electronics (412)-782-3770

S.C., COLUMBIA • Dixie Radio Supply Co., Inc. (803)-253-5333

TEXAS, DALLAS • Adleta Electronics Co. (214)-741-3151 TEXAS.

FORT WORTH . Adleta Electronics Co. (817)-336-7446 TEXAS, GARLAND . Kierulff Electronics, Inc. (214)-

271-2471

TEXAS, HOUSTON . Harrison Equipment Co., Inc. (713)-224-9131 UTAH, SALT LAKE CITY . Cramer/Utah (801)-487-

3681

VA., RICHMOND . Meridian Electronics, Inc., a Sterling Electronics Company (703)-353-6648 SEATTLE . Kierulff Electronics, Inc. (206)-WASH.

763-1550

CANADA, ONT., SCARBOROUGH • Lake Engineering Co., Ltd. (416)-751-5980

ALL OVERSEAS INQUIRIES:

General Motors Overseas Operations Power and Industrial Products Dept.

767 Fifth Avenue, New York, N.Y. 10022. Phone: (212)-486-3723

Kokomoans' Regional Headquarters.

Union, New Jersey 07083, Box 1018, Chestnut Sta-tion, (201) 687-3770. El Segundo, Calif. 90245, 354 Coral Circle, (213)-640-0443. Kokomo, Ind. 46901, 700 E. Firmin, (317) 459-2175 (Home Office)




One"no" and your power supply doesn't go.

3/5923

Did you know that each and every Power/Mate power supply gets 42 separate inspections? A "no" in any one means that your power supply doesn't go out the door. That's the insistence and emphasis that the new Power/Mate puts on quality. Sure, it costs us more, but that's how Power/Mate makes friends . . . and why Power/Mate is the world's largest producer of quality power supplies.

Send for the Power/Mate catalog . . .32,500 models . . . most available for same-day shipment.



Vice President, Publisher

Peter Coley

Editors

Editorial Offices 50 Essex St. Rochelle Park, N.J. 07662 (201) 843-0550 TWX: 710-990 5071 Cable: Haydenpubs Rochellepark

Editor-in-Chief: George Rostky

Managing Editors: Ralph Dobriner Michael Elphick

Associate Editors: Jules H. Gilder Richard Lee Goldberg Morris Grossman Seymour T. Levine John F. Mason Stanley Runyon Edward A. Torrero Richard L. Turmail

Contributing Editor: Peter N. Budzilovich

Editorial Field Offices

East Jim McDermott, Eastern Editor P.O. Box 272

Easthampton, Mass. 01027 (413) 527-3632

West David N. Kaye, Senlor Western Editor 2930 West Imperial Highway Inglewood, Calif. 90303 (213) 757-0183

Washington Heather M. David, Bureau Chief 2506 Eye St., N.W. Washington, D.C. 20037 (202) 338-3470

Editorial Production

Marjorie A. Duffy

Art

Art Director, William Kelly Richard Luce Anthony J. Fischetto

Production

Manager, Dollie S. Viebig Helen De Polo Maxine Correal Anne Molfetas

Circulation

Manager, Nancy L. Merritt Ron Deramo

Information Retrieval Peggy Long

Promotion Manager, Jeffrey A. Weiner Karen Kerrigan

across the desk

2 tech articles draw kudos from code fans

As much as I enjoyed reading Terry Twigg's article on keeping digital data secure by generating pseudorandom codes ("Need to Keep Digital Data Secure?" ED 23, Nov. 9, 1972, p. 68), I was tickled green to read the next article by C. H. Meyer and W. L. Tuchman on cracking pseudorandom codes ("Pseudorandom Codes Can Be Cracked," same issue, p. 74). I hope Mr. Twigg checks his phone lines regularly, just in case IBM has eyes for the semiconductor market.

Michael S. Benjamin

The Thorson Co. 347 S. Ogden Dr.

Los Angeles, Calif. 90036.

"Need to Keep Digital Data Secure?" and "Pseudorandom Codes Can Be Cracked" are timely and interesting.

I am an amateur cryptologist and a member of the American Cryptogram Association. Nearly any cipher technique can be broken; the idea of cryptology is to make the process too time-consuming or too difficult to be of worth to anyone who desires the data.

I would like to differ with a statement made in the article "Need to Keep Digital Data Secure?" In the second column of page 71, it says: "Any unencoded information or error detection and correction schemes added after the message is encoded provide clues for deciphering the message." It is true that any nonciphered information can provide clues for decryptment; it is not the case that error detection and correction schemes added after encipherment will provide points of attack for the decryptor. Redundancy and error detection and recovery added before the enciphering stage provide cross-checks and points of attack by allowing the decryptor to crosscheck and play one part off against another. However, such processing after encipherment, but before transmission, cannot aid decryptment.

Kevin G. Rhoads

Baker 6470 362 Memorial Dr. Cambridge, Mass. 02139.

The Tri-Flop: Who got there fustest?

In the Nov. 9, 1972, issue there is an article "And Now . . . The Tri-Flop." It is well-written and to the point, but I was first introduced to the Tri-Flop by its inventor, Anatol Turecki, in 1967. Mr. Turecki worked for RCA in Palm Beach Gardens, Fla. Incidentally, his application, which initiated the design, was identical to the comparator shown in the article.

Neil Bronstein Senior Research Engineer

Airpax Electronics P.O. Box 8488 Fort Lauderdale, Fla. 33310.

The author replies

With reference to my article "And Now . . . The Tri-Flop," I would like to state that the presented idea was totally invented by me and that I never in the past had seen or heard about it. Before submitting the idea for publication, I conducted a thorough literature (continued on page 10)

Electronic Design welcomes the opinions of its readers on the issues rasied in the magazine's editorial columns. Address letters to Managing Editor, Electronic Design, 50 Essex St. Rochelle Park, N. J. 07662. Try to keep letters under 200 words. Letters must be signed. Names will be withheld on request.



Fast delivery and competitive pricing make ECC Triacs and SCR's your best buy.

SENSITIVE GATE TRIACS TO-5 Metal and Plastic; THERMOPAK* and THERMOTAB® Packages I_{T(RMS)} 0.8 - 3 amps I_{gt} 3, 10, 25 ma (all 4 quadrants) I_{TSM} 20 amps V_{DROM} 200 - 600 volts For more information, circle No. 221

SENSITIVE GATE SCR's TO-5 Metal; 5%" Hex Stud; THERMOPAK and THERMOTAB Packages


IT(RMS)	0.8 - 10 amps
lat	50, 200, 1500 μ amps
ITSM	50, 100 amps
VDROM	30 - 600 volts

For more information, circle No. 212 All ECC Triacs and SCR's feature heavily glass passivated junctions for high reliability.

Detailed technical data on the complete line of ECC Triacs and SCR's is available from your nearest Sales Representative or Authorized Distributor. *trademark of ECC




P. O. Box 669 • Euless, Texas 76039 817/267-2601




SERIES 898-41 - 2.0 VOLT TERMINA-SERIES 35-41 – 2.0 VOLT TERMINA-TORS contain eleven resistors for ECL line termination to a –2.0 volt bus. Each unit includes a 0.01 μ F decoupling capaci-tor to bypass the –2.0 volt bus. Standard R values of 50, 75, and 100 ohms are avail-able and are designated 898-41-R50, 898-41-R75, and 898-41-R100. Price (1,000-4,999) \$1.25

TTL INPUTS



SERIES 898-45 TTL TO ECL TRANSLATOR contains six identical three-resistor sections for direct trans-lation from TTL to ECL, both operating between a +5 volt supply and ground. Price (1,000-4,999) \$1.25

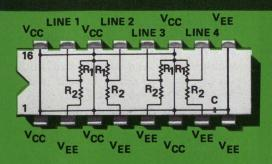


SERIES 898-42 -5.2 VOLT TERMI-NATORS contain twelve resistors for pull-down to the -5.2 volt bus. Each unit contains a 0.01 μ F decoupling capacitor to bypass the -5.2 volt bus. Price (1,000-4,999) \$1.25

Butterfly

Diurnal insect of the order Lepidoptera, characterized by clubbed antenna, a slender body, and large, broad, often conspicuously marked wings. Often found fluttering about the design engineer's stomach.

Our Bugs will get rid of your **Butterflies**



SERIES 898-43 THEVENIN EQUIVA-LENT TERMINATORS contain four Thevenin equivalent terminator sections. Each terminator section consists of two resistors connected as a divider from the ground bus to the -5.2 volt bus providing a Thevenin equivalent voltage of -2.0 volts. Each unit contains a 0.01 μ F decoupling capacitor to bypass the -5.2 volt bus. Series 898-43 units are available with Thevenin equivalent impedances of 50, 75, and 100 ohms.

Series 898-43 R1 and R2 Values

Model	R ₁	R ₂
898-43-Z50	81Ω	130Ω
898-43-Z75	1210	195Ω
898-43-Z100	162Ω	260Ω

Price (1,000-4,999) \$1.25

D

1

V_{CC} TO DRIVEN LINES V_{EE}

SERIES 898-44 SERIES LINE TERMI-NATORS contain six series terminator sections. Each section is designed for terminating a line at the driven end with a series resistor value equal to the line impedance minus the 7 ohm output impedance for 10,000 series ECL. The second resistor in each section is a pull-down resistor to the -5.2 volt bus. Each unit contains a 0.01 μ F decoupling capacitor to bypass the -5.2 volt bus.

Series 898-44 Rs and RE Values

Model	Rs	RE
898-44-S43	43Ω	457Ω
898-44-S68	68Ω	682Ω
898-44-S93	93Ω	907Ω

0

Price (1,000-4,999) \$1.25

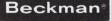
Dependable Beckman ECL terminator networks are specifically designed for, and compatible with, the following Emitter Coupled Logic families:

- Motorola MECL 10,000 Series
- Signetics 10,000 Series ECL
- Fairchild 95K and F10K Series ECL
- Texas Instruments Series SN10000 ECL
- National Semiconductor 10,000 Series ECL

Each Beckman ECL terminator network utilizes thick film resistor materials with layouts specifically designed for low inductance and the high speed requirements of ECL systems. Where possible, the terminator networks include 0.01 μ F decoupling capacitors.

Each network is capable of operating in a +85°C still air environment at standard ECL voltage levels and tolerances without heat sinking.

For complete technical data, contact your local Beckman/Helipot representative or write to Beckman Instruments, Inc., Helipot Division, 2500 Harbor Blvd., Fullerton, Calif. 92634.



ECL Terminator Collection

HELIPOT DIVISION

INFORMATION RETRIEVAL NUMBER 7

9



Our low-cost, small-sized video A/D converter that delivers stability and maintainability.

Stability, accuracy (\pm 0.2), and maintainability are just one side of the modular VADC analog-to-digital converter coin. The other is that this performance-proven device is the smallest 6 to 9-bit video converter available. Just 3.0 x 4.5 x 6.8. Speed and resolution vary from 9 bits @ 6 MHz to 6 bits @ 7.3 MHz (or for 8 bits @ 13 MHz, there's the TVADC). Other features include internal sample-and-holds with less than 100 pS aperture time, and a wide (5V) dynamic range.

The VADC models have proven themselves in such applications as moving target indicators, shipboard radar digitizing, auto correlation, color TV digitizing, and others requiring pulse analysis or data logging.

And it is certainly one more reason why DDC is established as the leader in high speed, sophisticated data conversion equipment.

For product or technical applications information, write or call Jim Sheahan or Hans Schloss. They're engineers, so they talk your language.



ACROSS THE DESK

(continued from page 7)

search, covering well over 300 relevant periodicals.

No one can exclude the possibility that another engineer had a similar idea. And anyone can say that he "was introduced to the idea before." However, since this idea was not published before, and since I had no exposure to the works of the other engineer, I feel that my claim is valid.

Demetrios K. Kostopoulos Reliability Engineer Systems Consultants, Inc. Ridgefield, Calif. 93555.

Expand your horizon

If you find your engineering specialty too confining and would like to learn more about the rest of the engineering world, you may want to take a crack at being a full-time editor in New Jersey with ELECTRONIC DE-SIGN. We're looking for an engineer who likes to write and can learn to review and edit technical manuscripts, interview technical authorities and write in a logical sequence with simple and clear English. He must be able to ask penetrating questions and separate important material from the trivial.

The fellow who wins this job will probably work harder than he's ever worked in his life and love it. If you're interested, shoot a note and resume to Mike Elphick, ELECTRONIC DESIGN, 50 Essex St., Rochelle Park, N.J. 07662.


And now a word about 'A Word About Words'

I would like to reply to Newt Crawford ("A Word About Words and How to Use Them," ED 24, Nov. 23, 1972, p. 7). This gentleman must live in a world discouraging to behold. No one, he reasons, makes a sincere, altruistic effort to communicate by writing. It is all done in the interest of some obscure, self-serving motive. Career success depends solely on *(continued on page 15)*

INFORMATION RETRIEVAL NUMBER 8

ELCO HELPS SOLVE THREE COMMON CONNECTOR PROBLEMS

1. Save money on metal plate backplanes 2. Get cooler, tighter PC cards 3. Double contact density, 1/2 the price



1. Cost saving backplanes - wire wrapped for you...to your specs. Elco is the largest manufacturer of metal plate backplanes. Because we offer more variations than anyone - card edge, blade and tuning fork and other twopiece connectors. An example is our Series 5420. With fork and blade connectors: single, doubles, males, females. All with .025" square posts on .100", .125" or .150" centers. And the possibilities of both squared and offset grids. Also ground voltage plane systems to meet just about any electrical requirement. And to top it off, we can wire wrap your backplane system at our own facilities. To save time, cut costs and eliminate split responsibilities.

2. Keep tightly packed PC cards cooler... with a Varipak® II modular enclosure system. They take up to 41 cards and connectors in a row. Yet even with cards packed this tight, there's ample open space for cooling air to flow between them. The Varipak II system is available in 32 standard models. With an almost infinite variety of configurations. All low in cost. Easily assembled. And on our distributor's shelf for immediate delivery.

3. Get twice the contact density ... at about half the cost. With

Three ideas from Elco that make good connector sense. In keeping with CONNECTRON-ICS, Elco's Total Connector Capability. For full details on these better packaging ideas, contact your local Elco representative or distributor, or:

Elco's new I/O rack and panel and cable-to-cable connectors (Series 8026) that feature contact spacing on .100" and .125" centers. Available with 33, 75 and 117 crimp contacts on a .100" grid. With 55 and 79 contacts on a .125" grid. Automatic wire wrappable contacts for metal plate backplanes also available. All use new Varicon[™] low with-drawal force contact (1-6 ozs. per contact pair) which provides MIL-Spec reliability MIL-C-55302 type. Their quality matches or surpasses that of their pin-andsocket counterparts. Yet published prices are much less.

Elco Corporation, Willow Grove, Pa. 19090, (215) 659-7000

Elco Corporation, 2200 Park Place, El Segundo, Calif. 90245 (213) 675-3311



Operations in USA, Australia, Belgium, Canada, Denmark, England, France, Germany, Israel and Japan. Sales offices throughout the world. In Europe, Elco Belge, 77 Blancefloerlaan, Antwerp, Belgium, Tel. 03-190064. In the Far East, Elco International, TBR Building, 2-10-2 Nagatacho, Chiyoda-ku, Tokyo 100, Japan, Tel. 580-2711/5. *Pat. Pending Copyright © 1973 Elco Corp. All rights reserved.

Reliability is a spring, a wheel and two thingamajigs.



Every AE Type 44 stepping switch comes with them.

One-spring power.

The drive spring is a coil.

What it does is store up power. When it comes time to switch, the spring lets loose and moves the wiper assembly forward. Each time using precisely the same pressure.

Notice our spring is tapered at one end. It's designed to perfectly match the power input. That's why you always get the best possible transfer of energy.

At one end of the drive spring is an adjusting screw. We turn it a little this way or a little that way and the tension is always perfect.

Try that with a flat spring.

We re-invented the wheel.

The ratchet wheel is a little different. The way it's made, for one thing. First, we blank it. Next,

shave it. And finally, caseharden it. Then it's super strong.

Notice the big, square teeth that always provide a sure bite.

A thingamajig with teeth.

That thingamajig next to the wheel is the armature assembly. When the teeth on the end of it mesh with the teeth on the ratchet wheel, they stop the wiper assembly and position it precisely on the contact bank. Smooth as silk, every time. No jarring, no jamming, no banging.

No adjustments, either. As the teeth wear, they just drop further into the wheel. So nothing ever gets out of whack.

A pawl that floats.

On the end of the armature is the pawl. We made it "free floating" to eliminate the jamming and binding that go with the old style pawl stop block. And while we were at it, we stopped pawl breakage and put an end to double-stepping or overthrow.

Don't bother looking for this special set-up anywhere else. It's patented.

The other thingamajig.

It's called a contact spring. We've got some strong feelings as to what makes a contact spring strong. In the first



place, we believe there's strength in numbers. So we put two sets of contacts on each spring. This means you get a completed circuit every time. Without fail.

But some of the credit for this has to go to our solving the most common cause of contact failure—the build-up of insulating films on the contact points.

We make each set of points self-cleaning. That way, the bad stuff doesn't have a chance to build up.

Finally, take the buffers. We make ours of a special, tough phenolic material that lasts. And lasts. And lasts. All without wear or distortion.


To make sure they stay in place, we weld the buffer cups to the contact springs. We weld, rather than use rivets, because our lab found that rivets have a habit of falling off or wearing out.

Seeing is believing.

We could go on talking reliability and tell you about our testing and run-in room. There's a lot more to tell. But we'd rather have our Sales Representative show you. And let you see first hand the reliability that's built into every AE stepping switch. Just call or write. GTE Automatic Electric, Industrial Sales Division, Northlake, Ill. 60164.

GIE AUTOMATIC ELECTRIC

If our model 38 wasn't so new, we'd call it "old reliable."



Our new wide-platen, eightlevel model 38 has some very enviable bloodlines.

Like old reliable model 15. Old reliable model 19. Old reliable model 28. Old reliable model 33. And all our other old reliables. Because of ancestors like these, you can expect the Teletype® 38 terminals to live up to their heritage of outstanding reliability.

If you're in the market for terminals, take a long, hard look at the reliability factor. Because a little investigation before you buy can pay off handsomely afterwards with minimum downtime.

At Teletype Corporation, we think reliability in a data terminal is just as important as low price and flexibility. That's why our very reliable machines are supported by a very reliable national service organization.

So although our model 38 hasn't been on the market long enough to earn a reputation for reliability on its own merits, we're not worried.

Because the way we design and build our machines, we know what to expect. It takes more than manufacturing facilities to build the machines Teletype Corporation offers. It also takes commitment. From people who think service is as important as sales. In terminals for computers and point-to-point communications.

That's why we invented a new name for who we are and what we make. The computercations people.



For more information about any Teletype product, write or call: TERMINAL CENTRAL: Teletype Corporation, Dept. 89M, 5555 Touhy Avenue, Skokie, Illinois 60076. Phone 312/982-2500

INFORMATION RETRIEVAL NUMBER 11

ACROSS THE DESK

(continued from page 10)

the ability to pile one polysyllabic word upon another, and our leaders are chosen by their bombast.

To follow his reasoning to its logical conclusion, all the great literature of the world should be reduced to the level of the first reader. Textbooks would bear remarkable resemblance to Erectorset instructions, and all communication must be handled by preschoolers to insure that no word beyond their comprehension gets transmitted.

Mr. Crawford's comments on meaningless words are quite valid, and he demonstrates superbly that the most totally meaningless word when applied to language is "meaningless."

As for some of his "things that seem to work":

1. Use little words. If the objective is to reduce confusion, I'm confused. As a general rule, the smaller the word, the more meanings it may have, often totally unrelated. The bigger the word, the more specific it will be.

2. Write the way you talk. Please spare me. I would be bored to tears reading "ahh" and/or "y'know" every fifth word. Would Mr. Crawford buy, "If you wouldn't say it, don't write it"?

3. Try to transfer ideas instead of impressing others. Excellent. He should also be for motherhood and against sin.

4. Try to take the reader in little steps. Right again! In the see-Dick-and-Jane-run level of writing we don't bring in Spot until the middle of the book.

5. Try to depress the ego. If he is trying to say eliminate egocentricity, I am in complete agreement. Before Mr. Crawford starts to depress his ego, however, he should consult a dictionary.

I am as opposed to bombast as anyone you'll find, but when you come across someone with a large vocabulary and a firm handle on grammar and syntax, don't automatically shoot him down. Grab a dictionary and try to catch up.

William J. McNeil Product Manager Phelps Dodge Communications Co. P.O. Box 187 North Haven, Conn. 06473



seal of improval

Improved reliability through the use of a glass-to-tantalum **true** hermetic anode seal is the prime feature of new Type 138D gelledelectrolyte sintered-anode Tantalex[®] Capacitors. This new construction eliminates all internal lead welds while retaining the strength of conventional internal lead-welded parts. In addition, the new construction offers outstanding resistance to extensive temperature cycling.

Type 138D Tantalex Capacitors are designed to meet or exceed

the environmental and life test requirements of MIL-C-39006. The gelled-electrolyte employed in these new capacitors gives premium performance for all capacitor parameters with respect to frequency and temperature variations.

Originally developed for use in aerospace applications, this capacitor design is now available for general industrial and aviation use where the utmost in component performance and reliability are primary necessities.

For complete technical data, write for Engineering Bulletin 3704A to: Technical Literature Service, Sprague Electric Co., 347 Marshall St., North Adams, Mass. 01247.



THE BROAD-LINE PRODUCER OF ELECTRONIC PARTS

ELECTRONIC DESIGN 4, February 15, 1973

INFORMATION RETRIEVAL NUMBER 12

Here's a good reason to buy HP Modular Power Supplies

Value Plus . . . at HP that means selection, performance, reliability, price! HP value plus starts with a broad selection of models and ratings in our 62000 Series. Performance? It's yours with 0.01% line and load regulation, 1mV rms/2mV p-p ripple and noise. Long a leader in the field, HP reliability means trouble-free design utilizing conservatively rated, quality components, plus built-in protective features. All this . . . and they're competitively priced (with quantity and OEM discounts).

and another

Just as important . . . HP assures you of total program support, now and later. We have accessories to make your system designing easy, like: rack mounting trays, panels, slides and a compatible cooling unit. In fact, HP will build your entire system right to the custom front and rear panels.

and another

New! Switching Regulated Supplies

... with advanced transistor switching design and up to 80% efficiency ... which means a lot more power in a smaller, cooler operating package, with overvoltage, overcurrent, overtemp. reverse voltage and protected remote sensing standard ... 4V to 28V; with up to 300 Watts output.

and another


Confidence . . . HP confidence is one feature you don't see, but it's reflected in every HP Laboratory, Modular, Industrial and Digitally Programmable Power Supply. This leadership is backed by the most comprehensive service manuals, a selection guide and catalog, a 140page power supply handbook, application assistance and a world-wide network of 172 sales and service offices in 65 countries . . . now that's confidence . . . that's Hewlett-Packard.

For detailed information, contact your local HP field engineer. Or, write: Hewlett Packard, Palo Alto, California 94304 In Europe: Post Office Box 85, CH-1217 Meyrin 2, Geneva, Switzerland















^{\$}595

Model 5212-1 two pen recorder with 1, 2, 5, 10 in/min. chart speeds and 10 mv fixed input spans.

Model 5112-1 single pen recorder with 1, 2, 5, 10 in/min. chart speeds and 10 mv fixed input spans.

> Model 5110-2 single pen recorder with 2.2, 5, 10, 20 cm/min. chart speeds and 5 input spans of 10 mv up.



Model 5212-2 two pen recorder with 1, 2, 5, 10 in/min. chart speeds and 5 input spans of 10 mv up.

OmniScribe_{TM} ⁶⁹⁰ Strip Chart Record

Here are five versions of the **OmniScribe**_{rm} 10" Strip Chart recorder. They're just a sample of the more than a score of possible combinations of speeds, spans, accessories and other goodies designed into this beautiful little unit.

And features? Just the lowest cost on the market. About half price. And a perfected positive feed sprocketless paper drive. Plus a unique operating feature in the non-contact re-balance element. And the multi-speed chart drive with English/Metric option. More for your money with **OmniScribe**

Write today for your complete brochure, price list and dealer list.



4950 TERMINAL AVENUE, BELLAIRE, TEXAS 77401 (713) 667-7403 TWX 910-881-5782

European Office 2043 UNTERFORRING, MUNCHEN MUNCHNER STR. 72, W. GERMANY 0811 97-1673



Model 5220-5 two pen recorder with electric pen lift, 2.5, 5, 10, 20 cm/min. chart speeds and 5 input spans of 1 mv up.

INFORMATION RETRIEVAL NUMBER 17

You don't have a core memory requirement Ampex can't meet

including speed, capacity, reliability, delivery and price

We're the world's largest producer of magnetic core memory products only because we give you what you need: speed, high density, reliability, ruggedness, temperature stability and the broadest range of core memories available. They'll out-access, out-cycle anybody's. It doesn't matter what system or what size you design, we have the memory modules to meet your requirements. We'll even specially build stacks or complete systems for you. Standard or ruggedized.

Here are just a few of our proven core memory modules that will work for you anywhere.

Challenge us. Contact your Ampex Computer Specialist for details about the core memory line everybody is trying to match. He's also equipped to help you with Ampex tape and disk drives.



AMPEX COMPUTER PRODUCTS DIVISION 13031 West Jefferson Boulevard Marina del Rey, Ca 90291 (213) 821-8933

THE NEW AMPEX 2065.

The fastest, most compact 20-bit memory available. Access time—260 ns, cycle time—650 ns. 8K words of up to 20 bits per module. Modules can be combined to give you up to 65,536 words. Size: only 8" x 10" x 2".

THE NEW AMPEX 9100.


A perfect selection for buffer memories. Access time—350 ns, cycle time— 900 ns. 1K or 2K words of up to 18 bits, or 4K words by 9 bits per circuit board. No forced-air cooling is required because TIN cores are used. Modules can be combined. Size: only 9.2" x 6.3" x 0.97".

THE NEW AMPEX 4090.

Everything you need in a large-capacity memory. Unmatched size and speed. Access time—350 ns, cycle time—900 ns. 16K words of up to 40 bits per module. Modules can be combined to give you up to 131,072 words. Size: only 11.6" x 15" x 2".

THE AMPEX 1800.

The working man's memory for use out where the action is. Access times—230, 250 or 340 ns, cycle time— 600, 650 or 850 ns. 8K words of up to 18 bits per module. Modules can be combined to give you up to 64K words. Size: only 8" x 10" x 2".





sion problems, according to Nuckells. The first is developing the system for producing the laser implosion and fuel-pellet burn. The second is the need for a laser with high enough output.

"The limits of present lasers vary between 300 and 800 J," says Dr. Lubin. "What we need is a minimum of between 5 and 10 kJ."

A new laser will have to be developed for this, he says.

IEEE moves closer to an expanded role

The Institute of Electrical and Electronics Engineers has moved a step closer to becoming an organization with more political muscle. It has voted to amend its certificate of consolidation, with almost 87% of the ballots cast favoring the expanded role.

Last November institute members voted to amend the IEEE constitution to incorporate the additional goals.

The next and final step—expected next month—will be the signing of the amended certificate by a New York State Supreme Court justice. When this is done, the IEEE will be able, as it puts it, "to provide information, without solicitation, to Congress and to the public.

The legal move was necessary to change the tax status of the institute from a so-called C-3 organization, which is not allowed to influence the legislative process, to a C-6, which is.

In addition the IEEE will be able to develop a pension plan for engineers, collaborate with public bodies and other societies and establish standards of qualification and ethical conduct. (See "IEEE Announces Major Changes for Next Year," ED 8, April 13, 1972, p. 23, and "IEEE Poll Backs Changes: Pensions and Lobbying Due," ED 24, Nov. 23, 1972, p. 39.)

2-way CATV system to be tested in homes

A modified two-way select-andpay system for cable-television users will soon be tested over existing systems, now installed as one-way setups in many homes. The new system, developed by Magnavox and being sold by Tele-Prompter, requires no prior purcase of tickets, to receive CATV programs, no plastic identification cards and no telephone calls. It provides automatic billing.

"All you do," a TelePrompter spokesman says, "is turn a key and push a button for a preview of the program you want. This immediately activates a control terminal outside the home, which unscrambles the signal, giving you picture and sound. If you like the program, you push an acceptance button, which gives you the program to its conclusion and records your bill."

Periodically the billing data are collected at the outside substation on a tape recorder, which is then fed into a central computer that prepares monthly bills. Each substation can handle 32 home units.

Designed and developed by the Magnavox Research Laboratory in Torrance, Calif., the system will be delivered to TelePrompter by spring for testing in the field.

Microwave transistor employs Gunn effect

By combining a gallium arsenide field-effect transistor with the Gunn effect mechanism, researchers at RCA's David Sarnoff Research Center, Princeton, N.J., have been able to fabricate a new kind of microwave transistor.

Known as a traveling-wave transistor, the new device has an epitaxial construction, an average gain of 12 dB, an output power of about 0.2 mW and operates in the frequency range of 8 to 18 GHz.

According to Raymond Dean, developer of the new transistor, its structure is similar to that of a dual gate FET. In operation, he continues, the transistor-like input of the device launches a traveling space charge wave that propagates along the surface of the gallium arsenide. As the wave traverses the 50 microns between the input and the output, the Gunn effect makes the space charge grow exponentially, resulting in amplification.

The transistor is being developed for the Air Force, he continues, and plans call for a device that operates in the 8 to 16 GHz range with 35 dB of gain and 50 mW of output power by next year.

Used computers offer big savings to buyers

Computer buyers who want to hold the line on costs can now get help from the newly formed Computer Dealers Association of Boston.

The organization, a group of 34 used-computer dealers, offers designers the opportunity of purchasing computers at savings of up to 80%, says Adolf F. Monosson, president. More and more companies, he continues, are turning to used computers as a means of cutting costs on projects.

Monosson says the association can assemble a used-computer system for a designer either completely of a single vendor's hardware or of a mix of equipment made by several computer and peripheral manufacturers. The maintenance of such systems, he points out, can be obtained either from the equipment manufacturers or from independent maintenance companies.

As an example of the savings in purchasing used computers, the association president notes that second-generation machines can be picked up at 80% off the original cost and third-generation machines, such as the IBM 360/65, at 50% off.

The new trade group has projected the size of the used-computer market at about a billion dollars.

Signetics penetrating automotive market

Signetics says it is ready to make a substantial move into the automotive electronics market this year. Working with a proprietary process, the Sunnyvale, Calif., company says it can supply ICs that are one-eighth the standard IC package size and in volumes high enough to satisfy the formidable appetite of the car manufacturers. ers.

The result, a Signetics spokesman says, will be components that will permit automobile and accessory makers to cram more performance into smaller space. Telemetry is making it big in industry as the costs tumble

John F. Mason Associate Editor

Not too long ago telemetry meant collecting data and measurements by wire or radio from a remote site. Now, with low-cost LSI technology, sophisticated telemetry systems—a development resulting from military and space programs —are moving into industry and changing manufacturing techniques.

news

Not only are minicomputers collecting data from remote stations, but they also are acting on the information and sending back instructions to either a work force at the site or to another computer.

The cost of commercial telemetry systems is dropping at 10 to 15% a year, according to General Electric's Billy J. Brown, manager of the company's supervisory control system sales in West Lynn, Mass.

With lower costs and a greater need for automation, industrial telemetry is spreading within industries where it is already established and is also moving into new ones.

Its old standbys include gas distribution, pipe lines, oil and gas production, power plants, blast furnaces (see cover photo) and computer-controlled machines. New applications include hospital patient monitoring, pollution-abatement programs, traffic control, housing technology, urban transportation services, retail electronic charge authorization systems, vehicular testing and even underwater positioning for fishing nets or drilling rigs on the ocean floor.

The dramatically lower costs of minicomputers and programmable controllers have also boosted telemetry's importance. As more of these little logic machines are placed in factories or by oil wells, more telemetry is needed.

A typical telemetry system consists, first, of transducers to measure whatever quantities are involved. The measurement is then reduced to a form that can be transmitted by the least expensive channel possible. One fairly common method is to use an analog-tofrequency converter. The analog signal, for example, is converted to a frequency rate of 5 to 25 cycles. Then, by use of a frequency-shiftkey (FSK) tone channel, the signal can be transmitted over any frequency in the audio spectrumfrom 300 to 3000 cycles. The use of a very narrow band like this permits multiplexing and the transmission of a number of signals over one communication link. At the end of the line the signals are received on an FSK receiver, which feeds them into a frequency/analog converter and to a display.


The actual communications link may be a hard-wire or wire-pair. Often it is a dedicated voice-grade telephone channel or a dial tele-

phone line. Uhf, vhf, microwave radio and even acoustic systems, for underwater work, are also used. The choice depends on location, distance and cost.

Single dedicated wire-pairs become expensive when a large number are needed, making multiplexing under some circumstances the cheaper of the two techniques. But multiplexing equipment itself isn't cheap, so radio is preferred when very long distances are involved, says Sam Harbaugh, manager of product development at the Harris Intertype Control Div., Melbourne, Fla.

Microwave installations are also expensive, cautions Frank Miles, regional sales manager for TRW Controls in Houston, Tex. "Most people prefer existing telephone wire if it is dependable," he notes. "Unfortunately some telephone companies don't have the technology or personnel to install and maintain proper telephone facilities, so every situation is different."

Probably the newest commercial link is the underwater acoustic. The AMF Electrical Products Development Div. in Alexandria, Va., has had considerable success with its Sea-Link for oceanographic communications, and it now hopes to sell the unit commercially for offshore drilling operations and commercial fishing. With coded acoustic



This supervisory-control system is being built for the Public Service Co. of New Jersey by Quindar Electronics in Springfield, N. J. The tall cabinet (left) Is the master station. The smaller cabinet (center) is the operator's console. The cabinets in the rear are remote stations.

can't handle and certain data for storage."

TRW Controls builds such programmable remote stations for some of its supervisory control systems. "We've put a minicomputer into a remote station with closed-loop capability," notes sales manager Miles. "It monitors and controls a number of operations."

The Humble Oil Co. uses a combination of systems, Miles says. Data from some of Humble's wells are fed into a central control room by hard-wire—which means all measurements come in without screening. Other Humble wells have programmable controllers, which send in selected data.

Displaying the information

The manner of presentation of the data at the control center is also evolving, if unevenly, from industry to industry. Almost gone in big industrial facilities are the manually operated ballroom-sized data boards. The big boards that remain—and there are many—are now activated by signals received directly from remote sites by hardwire or through a computer that digests the information and offers only a selective presentation. The trend—which incidentally many old timers are fighting, according to one producer—is to throw out the gigantic map board and replace it with CRTs the size of a 19-inch television set. Instead of displaying the entire system, the computer presents only portions of the network that need attention those that the operator calls up. "Pipeline people are getting away



TV set serves as a **CRT** for Quindar's supervisory-control system. It can display all or portions of an electric utility network.

from the big boards and doing more and more with computers and CRTs," TRW's Miles says.

Leeds & Northrup's Conitel 2050 supervisory-control system displays its data on a 19-inch screen. "You push a button, and you've got a system alarm review," says Ed Frick, the company's manager of industrial systems in North Wales, Pa. "When trouble occurs, you push another button, and you've got a telescopic view of data which shows what's happening at the substation. You can demand a display of any substation or all subs on a critical transmission line-all in color. The system has the potential for one-line diagrams-a feature that we plan to provide."

Besides the inflow of data, Frick says, the Conitel system "gives you control over remote substations; with it you control breakers, tapchangers, motor-operating disconnects, with message integrity afforded by an error-detection code."


Making it easy to use

The "big, costly problem of software has been substantially overcome" at Quindar Electronics in Springfield, N.J., according to the company's senior project engineer, Steve Dobisz.

For reprogramming, Quindar now offers what it calls "the uncomputer"—or Super Compiler—a programming system that utilizes a conversational mode. "For example," Dobisz says, "the user tells the computer in English that he wants to add more remote stations to the system and more inputs. The computer says, 'OK here's what I need to know'."

Available with the Super Compiler is a general library of supervisory-control and data-gathering programs that take care of most applications, Dobisz says. These include programs to control various peripherals, such as modems, teletypewriters, keyboards and CRTs. The user can buy the particular programs he needs at any time.

To communicate with the computer, the operator types instructions on the Super Compiler's keyboard. The computer's answers appear on a CRT display or teletypewriter printout. None of this exchange requires knowledge of a special computer language, Dobisz



Electric utility control system built by Leeds & Northrup uses the company's Speedomax recorders on the wall to keep dispatchers posted on frequency and load conditions telemetered from key points.

stresses—just plain English.

The central processing unit that Quindar is using with the Super Compiler is expandable in 4-k word sections to 64-k. The memory discs for the machine are expandable to 2.2-million words.

Analog is giving way to digital

Although the measurements transmitted over telemetry systems are analog-pressures, volumes and rates-analog transmission is giving way to digital. Analog pulseduration and variable-frequencymodulation techniques are used particularly for electric utilities and pipelines, but digital transmission is attractive for several reasons: It lends itself to greater speed, accuracy and data quantities. It affords a capability to control, and it enables data from remote sites to be fed directly into computers.

One effort under way to improve accuracy is to improve the very source of the measurements the transducers. "Normally transducers to measure volts, amps, watts, vars and frequency phase angle are accurate to within 0.5%, but users are now looking for 0.1% accuracy," says Quindar's manager of applications, Paul Schirmer. "We hope to be able to provide this higher accuracy soon. Some transducer makers say they have already achieved it."

Master stations handling more

The trend in master stations is away from quiescent systems and toward high-speed, continuousscanning systems. With quiescent systems, remote stations automatically transmit messages to the master station when a measurement changes significantly. But when two remote stations transmit at the same time, the master isn't able to handle them.

Newer systems, such as Leed & Northrup's Conitel and General Electric's TAC-7020, continuously scan all the remotes. If there is no change in status, the remote stations in GE's system respond to the master station's alarm scan merely by acknowledging receipt of the scan. In this way there is a continuing check of communication and remote station equipment.

When a status change does occur at a remote station, receipt of the alarm scan causes all status and alarm information at the station to be transmitted, updating the corresponding indications at the master, including those points that are in the alarm condition.

In the event of difficulty in communicating with remote stations, the TAC-7020 master automatically makes additional scan attempts in an effort to secure a correct remote-station response. If this doesn't work, the master station sounds a failure alarm.

The major weapons for fighting the growing competition in the supervisory-control field are systems with superior message security, efficiency and flexibility. L&N claims 99.5% information security in its Conitel system by using the Bose-Chaudhuri coding technique for detecting errors. The system is based on the use of five check bits to perform error detection upon 26 information bits. For example, the block length is 31 bits, of which 26 bits are useful information and five bits are for error checking.

Other error-detection codes include the two-out-of-five technique, select-before-operate with checkback, and dual transmission redundancy.

An example of a new remote terminal unit is TRW Controls' S-703. The unit uses pluggable printedcircuit cards for easy removal and replacement. The field wiring to each module is terminated on a pluggable printed-circuit card. which enables all wiring to be completed and tested before the S-703 module is connected to the system. It also allows isolated off-line testing of the module during troubleshooting. In addition the logic is partitioned, which allows expansion to a large unit by the simple addition of modules.

achieved by use of an optical mask that has openings at only those points at which it is desired to activate the photosensors.

Several optical PMOS arrays have been produced by RCA for the Air Force project, which is aimed at developing systems for self-repairable computers and alterable-function logic. The largest array contained 3600 photodiodes.

While self-repairable or alterable-function logic.has been achieved in limited cases solely with electrical connections to the logic arrays, the extra peripheral circuitry needed to access and control the logic becomes a formidable design and space problem.

The availability of hundreds of parallel inputs through the optically accessed PMOS simplifies these problems, according to Marvin E. Brookings, computer analyst and Air Force contract monitor on the new project.

"The PMOS approach gives us the simplest, direct access to each logic cell or flip-flop on the chip," Brookings says.

"Although we are still far from the self-repairing-computer hardware stage, the concept of optically accessed PMOS has definitely proved to be feasible.

"Problems remaining before the optical PMOS can be applied in practice include improving the device yield over that of the experimental arrays, as well as developing an optical system to project, as well as change, optical masks."

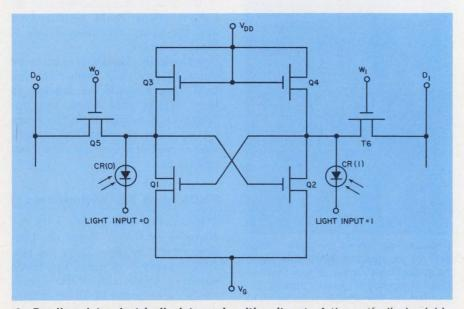
Solutions to these problems, Brookings says, will be sought at the Rome (N.Y.) Air Development Center.

Eight-neighbor array is alterable

The circuit configuration for the RCA PMOS arrays is one deemed best for optically modifiable capabilities—the eight-neighbor array. This is an array of identical devices that can be organized, through changing of interconnections, into counters, shift registers and other computer subsystems (see "Can Logic Arrays Be Kept Flexible?" ELECTRONIC DESIGN, May 24, 1965).

The basis logic element in these arrays, Brookings explains, is a NOR gate with eight controlledoutput connections. With the NOR gate, any Boolean function can be realized by the interconnection of two or more NOR elements. The photodiodes on the PMOS control these interconnections, Brookings points out.

The basic PMOS cell for the eight-neighbor array (see photo) consists of a two-input NOR gate that has its inputs controlled by an AND gate and a flip-flop. The flipflop is set or reset by optical signals that coincide with a control pulse. This cell represents a quarter node of the eight-neighbor array. A full node is made up of a parallel connection of four basic PMOS cells.



2. Reading data electrically into and writing it out of the optically loadable memory cell is the same as doing it for a conventional PMOS static cell.

As Kosonocky describes the function of the basic PMOS cell, a control-pulse signal (Fig. 1) cuts off transistors Q11A and Q12A, thus open-circuiting photodiodes CR1A and CR2A. If an ON optical signal is applied to CR1A, transistor Q14A is turned off and Input 1 is connected to the eight-neighbor node at V_{OUT} . An OFF signal applied to CR2A disconnects Input 1 from the node.

Kosonocky points out that although a single control pulse is applied to the complete eight-neighbor array, each flip-flop in the array can be set or reset separately by the optical signals. However, the flipflops will not change state if the light is applied in the absence of the control pulse, or if the control pulse is applied in the absence of the optical signals.

Optical signals load memory

Another configuration of PMOS arrays produced by RCA is a static, optically loadable read-only memory. Whereas the photosensors of the eight-neighbor PMOS arrays drive flip-flops that control the array interconnections, the photodiodes of the optically loadable memory control the state of each logic cell in the memory.

Electrical reading and writing is the same for this memory (Fig. 2) as for a conventional PMOS static memory, Kosonocky explains. The symmetrical resetting of both photodiodes to the same reference potential is accomplished by the application of a negative voltage pulse, V_G , to turn on switching transistors Q_5 and Q_6 , while a reference potential is applied simultaneously to digit lines D_0 and D_1 . During this sequence of events the voltage, V_{DD} , is switched to ground to leave transistors Q_3 and Q_4 open.

Application of an optical signal to either of the photodiodes opens transistors Q_5 and Q_6 when the negative reset voltage is removed from the word lines.


The optical reading cycle is terminated when V_G is returned to ground and V_{DD} is restored to a negative level. At this point the cell is ready for an electrical readout operation. Refreshing of this memory is not required because of inherent holding currents.

Dialight Sees a need: (Need: The right switch for the right price.)

See Dialight.

For the switch buyer, choice of function and esthetics, reliability, ease of mounting, and low cost are his prime concerns. He may need a pushbutton switch for panel, sub-panel or snap-in mounting. He may need a choice of bezels with or without barriers in black, gray, dark gray or white. He may need a legend that's positive, negative, or hidden until energized ...one that's white when "off" and red, green, amber, blue or light yellow when "on"... or colored both "on" and "off." He may need a highly reliable switch proven in thousands of installations... available in momentary or alternate action...N.O., N.C. or two circuit (one N.O., one N.C.) or for low level, low voltage and current applications...that accommodates a T-1¾ bulb with midget flanged base, incandescent, in voltages from 6 to 28 V. Matching indicators with same front-of-panel appearance are also available. These are some custom needs he may face, and these switches are some off-the-shelf answers from Dialight.





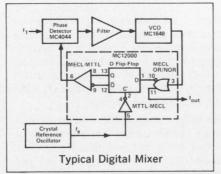
MC12000...

t Makes The Difference

Literally speaking, Motorola's new MC12000 Digital Mixer/Translator makes the difference in phaselocked loop systems. For the MC12000 is a digital mixer whose output frequency is the *difference* between two input frequencies.

In operation, the MC12000 is a MECL type "D" flip-flop with MTTL to MECL and MECL to MTTL translators to accommodate system interfacing. Toggle frequency is typically 250 MHz.

Prime application for the MC-12000 is as a prescaler in phaselocked loop systems where the VCO > 10 MHz and the tuning range is narrow. Also, the MC12000 provides an excellent (and economical)



means to generate frequencies up to 250 MHz without the use of tuned circuits. The output frequency can be either a single fixed frequency or a series of programmable frequencies.

One particular advantage of mixing is that lower frequencies may be generated for use in portions of the circuit where digital processing is done. Lower frequency operation often reduces overall system cost since a less expensive logic form may be utilized.

For further details and design examples write to Motorola Semiconductor Products Inc., Box 20912, Phoenix, Arizona 85036. The MC12000L is now available for evalution at your nearby Motorola distributor. Prices range from \$7.50 (1-24 units) to \$5.00 (100-up). Evaluate the MC12000 now . . . it will make the difference in your system.



INFORMATION RETRIEVAL NUMBER 26

MECL and MTTL are trademarks of Motorola Inc.

THE GRAND ISOLATIONISTS: MOIZ, SHEUNG-MING AND DAVE



We're stubborn isolationists-that's what makes us first. Yes sir, first with the optimum line of photo-transistor and photo-darlington opto-isolators. Over two years ago, we started out with the IL-1. It sported a 2,500 volt isolation capability. Since that time, we've produced beaucoup parts and expanded the line. Here's where we stand today:

Minimum Isolation	CTR		1,000 Piece Price
2,500	50%	IL-5	\$1.75
2,500	20%	IL-1	1.55
1,500	12.5%	IL-74	1.29
1,500	6%	IL-15	1.25
1,000	2%	IL-12	1.19
2,500	100%	ILCA2-30	1.70
2,500	100%	ILCA2-55	1.95

Here's what you can do with our line: Opto-isolators can replace relays and reed relays, giving faster switching speeds, no contact bounce, better reliability and, of course, better isolation. And because opto-isolators can transmit DC signals and low frequency AC, they are more efficient than transformers. They can also replace line receivers and eliminate ground loop problems, and common mode noise when driving long lines. Our new IL-74 is optimized for going in and out of TTL-so you can see how useful opto-isolation can be in a digital system.

Moving along to our photo-darlingtons, the ILCA2-30 and ILCA2-55 are second source for the MCA2-30 and MCA2-55. Both are isolators in the grand tradition of our opto line. They can drive up to 100 mA DC load current. That means you can drive power relays, solenoids, triacs, SCR gates or even power transistors, yet.

So write to Moiz, Sheung-Ming or Dave, they'll send you a fist full of application notes and a free part-if you ask nice, and tell them how you plan to use it. Company letterhead only. And remember, Litronix First!





Litronix, Inc. • 19000 Homestead Road • Cupertino, California 95014 • (408) 257-7910 • TWX: 910-338-0022

INFORMATION RETRIEVAL NUMBER 28

Distributors Arizona: Hamilton, Phoenix (602) 269-1391 Compar, Scottsdale (602) 947-4336 California: Hamilton, Mountain View (415) 967-500 Culver City (213) 870-7717 San Diego (714) 279-2421 Compar, Burlingame (415) 347-5411 Gardena (213) 327-6550 Colorade: Hamilton, Denver (33) 395-8284 Florida: Hamilton, Hollywood (35) 936-8284 Florida: Hamilton, Hollywood (35) 936-8284 Florida: Hamilton, Atlanta (404) 446-000 Hilmois: Allied Electronics, Chicago (312) 421-2400 Hamilton, Schiller Park (Chicago) (312) 678-6310 Kansas: Hamilton, Hanover (Baltimore) (301) 796-5000 Pioneer, Rockville (301) 427-3300 Compar, Baltimore (301) 484-5400 Massachusettis: Electrical Supply, Cambridge (617) 287-2400 Hamilton, Schilge Park (313) 522-740 Michigan: Hamilton, Livonia (313) 522-740 (67) 7969, 5740
 (67) 7969, 5740
 (7) 7969, 5740
 (7) 7969, 5740
 (7) 7969, 5740
 (7) 797, 5740
 (7) 797, 5740
 (7) 797, 5740
 (7) 797, 5740
 (7) 797, 5740
 (7) 797, 5740
 (7) 797, 5740
 (7) 797, 5740
 (7) 797, 5740
 (7) 797, 5740
 (7) 797, 5740
 (7) 797, 5740
 (7) 797, 5740
 (7) 797, 5740
 (7) 797, 5740
 (7) 797, 5740
 (7) 797, 5740
 (7) 797, 5740
 (7) 797, 5740
 (7) 797, 5740
 (7) 797, 5740
 (7) 797, 5740
 (7) 797, 5740
 (7) 797, 5740
 (7) 797, 5740
 (7) 797, 5740
 (7) 797, 5740
 (7) 797, 5740
 (7) 797, 5740
 (7) 797, 5740
 (7) 797, 5740
 (7) 797, 5740
 (7) 797, 5740
 (7) 797, 5740
 (7) 797, 5740
 (7) 797, 5740
 (7) 797, 5740
 (7) 797, 5740
 (7) 797, 5740
 (7) 797, 5740
 (7) 797, 5740
 (7) 797, 5740
 (7) 797, 5740
 (7) 797, 5740
 (7) 797, 5740
 (7) 797, 5740
 (7) 797, 5740
 (7) 797, 5740
 (7) 797, 57421
 (7) 797, 57421
 (7) 797, 5750
 (7) 797, 5750
 (7) 797, 5750
 (7) 797, 5750
 (7) 797, 5750
 (7) 797, 5750
 (7) 797, 5750
 (7) 797, 5750
 (7) 797, 5750
 (7) 797, 5750
 (7) 797, 5750
 (7) 797, 5750
 (7) 797, 57421
 (7) 797, 57421
 (7) 797, 57421
 (7) 797, 597, 592, 5931
 (7) 797, 592, 5931
 (7) 797, 592, 5931
 (7) 797, 592, 5931
 <l

Representatives Alabama: Twentieth, Century Marketing, Huntsville (205) 772-9237 Arizona: Q. T. Wiles & Assoc., Scottsdale (602) 947-5791 California: Celtec, Inc., San Diego (714) 279-7961 Trident Celtec, Inc., San Diego (714) 273-9761 Trident Assoc., Mountain View (415) 967-7031 Q. T. Wiles & Assoc., Los Angeles (213) 649-1232 **Colorado:** Parker-Webster, Denver (303) 770-1972 **Florida:** W. M. & M. Assoc., Altamonte Springs (305) 831-4645 Clearwater (813) 726-8871 Pompano Beach (305) 943-3091 Illinois: Coombs Assoc., Des Plaines 812) 824-9104 **Maryland:** Mechtronic Sales, Inc. Rockville (301) 622-4240 Massachusettis: Contact Sales, Inc., Lexington (617) 861-1550 Incl. Mangata Michigan: Michigan: Greiner Assoc., Grosse Pointe Park (313) 499-0188 Minnesota: Comstrand, Inc. Minnesopii: Comstrand, Inc. Minnesopii: Combts Assoc., St. Louis (314) 567-3309 New Mexico: Electronic Marketing, Albuquerque (505) 265-7837 New York: Win-Cor Electronics, Manhasset: (316) 627-9474 Tritech, DeVitti (315) 446-2881 North Carolina: Candor Co., Inc. Winston-Salem (919) 924-1480 Ohio: EMA, Inc., Centerville (Dayton) (513) 433-2800 Ohio: EMA, Inc., Centerville (Dayton) (513) 433-2800 Ohio: EMA, Inc., Centerville (Dayton) (513) 433-2800 (514) 233-5500 Virginia: Burgin-Kreh Assoc., Lynchburg (703) 485-5600 Washington: Compar, Kirkland (206) 622-4191 Canada: Cantonics, Montreal (514) 733-0749 Ontario (140) 636-8311 (514) 733-0749 Ontario (416) 636-8311

Seven sure ways to pick the best pin and socket connector.

- 4 4 4 4

1. Pick one that's reliable, maintainable and rugged enough to withstand rough handling, hostile environments and hundreds of mating cycles. Like our M Series.

2. Choose from the most complete line of posted or crimp-type contacts so you get the flexibility of many manual and automated terminating techniques, plus the exact size and configuration you need.

Like our M Series.

TTTTTT

3. Be sure you get selective loading so you don't wind up paying for contacts you don't need. And look for convenient extraction so damaged contacts can be replaced.

Like our M Series.

4. Be sure stamped and formed contacts are considered so you aren't forced to pay the unnecessary high cost of machined contacts. Like our M Series.

5. Look for a wide variety of housings including .200-inch grid or denser, staggered grid-pattern housings so you'll be certain to find the one you need.

Like our M Series.

6. Be sure contacts can be machineterminated by high-quality, highspeed stripping, crimping and pointto-point wiring machinery so you can take advantage of the lowest applied cost in the industry.

Like our M Series.

7. Be certain it's made by AMP so you'll get the finest quality at competitive applied cost. Like our M Series.

For more information on M Series pin and socket connectors, write AMP Incorporated, Industrial Division, Harrisburg, Pa. 17105.



Manufacturing and direct sales facilities worldwide: Barcelona, Brussels, Buenos Aires, Frankfurt, London, Mexico City, Paris, Puerto Rico, Sao Paulo, s'Hertogenbosch (Holland), Sydney, Stockholm, Tokyo, Toronto, Turin, Vienna.

161 PLEASE SEND LITERATURE—IMMEDIATE INTEREST. 162 PLEASE SEND LITERATURE—POSSIBLE FUTURE INTEREST.

NATIONAL ENTERS THE NUMBERS RACKET.

We've got a lot of awfully nice numbers for sale. Some 2's. 7's. A bunch of swell 6's. And when you put them together you can get

nice numbers like 276.

Or 672.

Or 897146.19.

Our numbers racket is otherwise known as the LEDs business.

Otherwise known as light emitting diodes.

So now you electronic calculator people have another source. Which is kind of nice to know for something in as short supply as LEDs are today.

We're making a threedigit LED (NSN 33, a pin-for-pin compatible second source for the

Litronix DL 33). Also an eight-digit LED with a minus sign, NSN 199, and a nine-digit LED, NSN 299, both in matched brightness sets of guaranteed light uniformity. In addition, we're now producing a line of lamps. NSL 5020 series, compatible with Monsanto's MV 5020 series. And NSL 100 series, compatible with Fairchild's FLV 100 series. We're into LEDs in a big way. An all-out effort on our part to supply this important market. With a new LEDs plant just completed in Malacca, Malaysia.

Our people have a little motto tacked on their gym lockers: "If you can't make 'em first...make 'em best."

Join the National Library

Ask for your official National Library Card and current selection bibliography. Your passport to a veritable wealth of Digital, Linear, MOS and Transistor/ FET design information from a single source. We'll selflessly throw in a LED Lamp Cross Reference Guide and Data Sheets. Write: National Semiconductor, 2900 Semiconductor Dr., Santa Clara, Ca. 95051.



In the missile category, the Army is seeking \$70.6-million for the Dragon antitank weapon, \$139.3-million for Hawk surface-to-air missiles and \$194.2-million for SAM-D surface-to-air missiles. The Navy is asking \$100.3-million for the Phoenix air-to-air missile, \$98.7-million for the Sparrow air-to-missile and \$85.6 million for the Harpoon anti ship missile. The Air Force missile requests include \$112.2-million for the Maverick air-to-ground missile.

The Navy, which faces some tough questioning on its claims-ridden shipbuilding program, is asking \$1-billion more than last year—a request of \$3.9-billion. Major items include \$657-million for the CVN-70 nuclear aircraft carrier, \$921.6-million for four nuclear-attack submarines and \$590.9-million for the DD-963-destroyer program.

A big rise in R&D funds requested

The research-and-develepoment funds request got a big boost, going from \$6.5-billion in fiscal 1973 to \$7.4-billion in 1974. Major R&D accounts include \$473.5-million for the B-1 bomber, \$170.1 million for the Site Defense ABM, \$72.2-million for the Subsonic Cruise Armed Decoy Missile and \$49.3-million for the Advanced Attack Helicopter to replace the canceled Cheyenne Attack Helicopter Program.

The National Aeronautics and Space Administration put in for a slight increase in its expenditures' budget—\$3,136,000,000 compared with \$3,062,000,000 for fiscal 1973. According to NASA Administrator James G. Fletcher, the agency will launch an unmanned Skylab in May, 1973, and three more thereafter. The Skylab budget request is \$233.8-million. Some \$475-million is earmarked for the Space Shuttle.

Scientific space studies pushed

For space sciences, NASA is requesting \$584-million for such projects as the OSO-1 orbiting solar observatory, the German-American Helios probes toward the sun, and the various Explorer scientific satellites.

NASA is phasing itself out of the communications satellite business and is asking \$22-million to finish out the ATS-F satellite and its cooperative Canadian satellite.

In the aeronautics field, NASA has upped its supersonic research activity from \$11-million to \$28-million "to provide technological options to make a later decision—late this decade or early next decade—to take up the SST.," Administrator Fletcher says.

Transportation projects lean on electronics

The Department of Transportation is asking for \$29.67-million for research and development. The Coast Guard wants \$108-million for aids to navigation and \$17-million for R&D including a helicopter sensor system for search and rescue and initial field-testing of an experimental precision navigation system for rivers and harbors.

The Federal Aviation Administration is asking \$80-million for R&D, a substantial increase over fiscal 1973. In addition the FAA's facilities and equipment request of \$250-million includes funds for new airport surveillance radars, long-range route radars, the computerization of traffic-control centers and navigation aids.

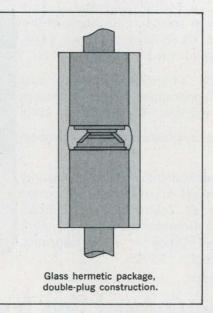
RECTERS

Hard-boiled hermetics... TI's rugged 1-amp glass rectifiers.

TI's 1-amp glass rectifiers are tough, high-performance units you can depend on.

They're proven through extensive high-reliability testing—like 168 hours in a pressure cooker at 15psi, 120°C (no failures). This high reliability is achieved by combining the best processing, construction and packaging technologies.

The silicon mesa oxide-passivated structure has additional nitride and glass passivation over the junction. Double-plug construction provides highest mechanical integrity. Matched coefficients of expansion of the glass case and dumet leads provide hermeticity under widely varying temperatures (-65° to 175° C max operating range).



Designated 1N4001 through 1N4006, the 1-amp devices offer a reverse voltage range of 50 to 800V. Repetitive peak forward current (10 cycles, 75°C or below) is 10 amps. Peak surge current is 30 amps. Static reverse current is 10 microamps at 25°C and 50 microamps at 100°C.

For more information

For price and delivery, call your local TI sales office or authorized TI distributor. For complete data sheet covering the 1N4001-1N4006 1-amp glass series, circle 246 on the reader service card. Or

write Texas Instruments Incorporated, P.O. Box 5012, MS 308, Dallas, Texas 75222.




TEXAS INSTRUMENTS

The Same Technology Instruments Makes Them

Take DVMs for example...

Today you can buy more performance for your dollar with HP's new "Self Test" 3490 and "Snap-On" 3470. Both have the features you've told us you wanted, and both were designed to make them easy on your budget. The key is HP's advanced technology. Look what your dollars will buy with these four quality members of HP's DVM family.

Self-Test 3490 makes double use of its internal ICs to bring you HP's exclusive "Self-Test" capability without extra cost. The basic 5-digit 3490, ready to measure AC, DC and Ohms sells for only \$1,650 (and at low added cost you can have isolated BCD output and isolated remote control, or the highly-useful remote control with ASCII bus). Compare the 3490 with any other multimeter in its class and you'll find an unusual blend of features and performance for the money.



Snap-On 3470 provides you with an economical 4-digit LED display unit that you can equip to meet your exact measurement needs. Get DC only for \$475 total, or AC/DC/Ohms for \$600 total. Or go to 5-digit versions for \$700 and \$825. Add on a battery pack center for \$200, BCD output center for \$175 or an exclusive HP "Self-Test" accessory for only



ELECTRONIC DESIGN 4, February 15, 1973

Boost a/d rates with staggered operation.

But analyze the system carefully. You may find that external timing constraints limit the attainable speeds.

It's no design secret that you can increase the rate of analog-to-digital conversions by linking two or more a/d circuits in a staggered time sequence. But don't forget to look before you leap along this path, or you may end up in a diminishing-returns situation. In extreme cases, you could get so little increase in conversion rate that the scheme is hardly cost-effective or even beneficial. Here's why:

While one of the added converters performs its conversion cycle, a second will have completed a conversion and will be ready to supply output data. But the converted digital data must be duly stored, transmitted or processed. Each of these steps requires some period of time. And the next set of results cannot be accepted until that time has elapsed. As more and more converters are interleaved, the cost of interface circuitry rises almost as rapidly as the speed improvement. More converters also mean more load on the signal input circuitry so that the upper speed limit may be imposed by the use of analog buffers.

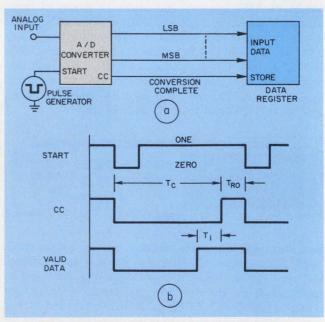
The details of interface circuit requirements versus the number of converters used will become clear as we examine what happens when the operation of two a/d converters is interleaved.

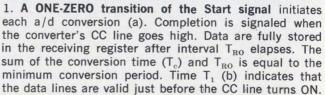
The basic operating sequence

Most a/d converters require a Start signal to initiate the conversion and produce a Conversion Complete (CC) signal when the digital data have stabilized and are available for use. The sequence of operating events for a typical converter, Data Device's HADC-11 is shown in Fig. 1. A ONE-ZERO transition of the Start signal initiates the conversion cycle. A short time (T_c) later, the CC signal changes to a ONE and remains in that state until the next ONE-ZERO transition of the Start signal. The minimum time between conversions (T_T) is the sum of T_c and the readout time (T_{RO}) for performing a parallel transfer of output digital data to the data register.

The conversion speed is doubled by the interconnection of two converters (Fig. 2). Converter ADC_2 receives the start signal delayed by $T_T/2$. Since the conversion (T_c) and readout (T_{RO}) periods for ADC_1 and ADC_2 are both equal, the digital output from each will be available during alternate $T_T/2$ intervals. Both sets of parallel data outputs are fed into a bank of OR gates so updated digital information is available at $T_T/2$ intervals—or at about twice the conversion rate of a single converter.

Random data may appear on the digital output lines of a converter during the conversion cycle. Data from that a/d are prevented from altering the system output by ANDing them with the converter's CC signal prior to combining them. The CC signals of both a/d's are combined through the OR gate and made available as a single output





Henry Baluta, Product Support Engineer, Grumman Aerospace, Box 513, Moriches, N.Y. 11955.

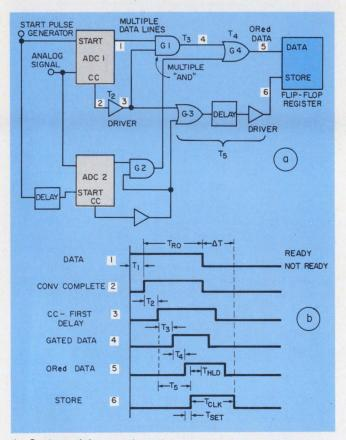
registers involve the clock and data signals:

• T_{CLM}: Minimum duration of a clock pulse to store the data.

• T_{SET} : Period during which the data must remain stable before arrival of the leading edge of the clock pulse.

• T_{HLD} : Minimum time for which the data must remain valid and stable after the leading edge of the clock pulse.

Stable data (Fig. 4b) appear on the converter output lines during interval T_1 before the CC signal becomes a ONE. The data are ANDed with



4. System delays rather than actual hardware are emphasized (a). The CC signal (b) gates the a/d output data and generates the Store signal. Data to the register are delayed by arrival of the CC signal at gates G_1 , while the generation of the Store signal is delayed by the driver and composite delays T_5 . Other circuit requirements include the register setup time ($T_{\rm SET}$), data hold time during clocking ($T_{\rm HLD}$) and a minimum clock signal duration at the store input.

Table. Waveform timetable for receiving register

	ORed DATA	CLOCK PULSE
T RAILING EDGE	$T_{1} + T_{RO} + T_{3} + T_{4}$	$T_{I} + T_{RO} + T_{2} + T_{5}$
LEADING EDGE	$T_1 + T_2 + T_3 + T_4$	$T_1 + T_2 + T_5$
DURATION	T _{RO} - T ₂	TRO

the CC signal and undergo gate propagation delays T_2 , T_3 and T_4 before arriving at the register inputs. Meanwhile the clock pulse arrival is delayed by an interval T_5 to allow a period T_{SET} for the settling of the input data to the register flip-flops. Readout time T_{RO} is measured from the time when the CC signal goes high until another ONE-ZERO transition of the Start signal can be given.

The timing constraints of the register govern the latter event. And these constraints must be reflected back through the circuit delays to find the transition time. One very convenient way to accomplish the task is, first, to express the register timing constraints in terms of the following three leading and trailing-edge conditions on the data and clock inputs:

- 1. The leading edge of the clock pulse follows the leading edge of the ORed data by at least the interval $T_{\rm SET}$.
- 2. The minimum duration of the clock pulse is $T_{\rm CLM}.$
- 3. The trailing edge of the ORed data follows the leading edge of the clock pulse by at least $T_{\rm HLD}$ seconds.

Then a timetable is drawn up (see table) to express leading and trailing edge arrivals at the register in terms of system delays. The time origin coincides with the presence of valid data on the converter output.

Condition 1 provides a relation between delay T_5 and the other system delays:

 $T_1 + T_2 + T_5 \ge T_1 + T_2 + T_3 + T_4 + T_{SET}$. The remaining two storage conditions each impose a minimum value on readout time T_{RO} :

$$T_{\rm ro} \! \geq \! T_{\rm clm}$$

and

 $T_1 + T_{RO} + T_3 + T_4 \ge T_1 + T_2 + T_5 + T_{HLD}.$

For greater convenience, these can be summarized as:

$$T_{\rm E} \geq T_{\rm SET}$$
 (1)

$$T_{\rm RO} \ge T_{\rm CLM} \tag{2}$$

$$T_{\rm RO} \ge T_{\rm HLD} + T_2 + T_{\rm E}, \qquad (3)$$

where T_E is defined to be

$$T_{\rm E} = [T_5 - (T_3 + T_4)].$$
 (4)

Duration T_{RO} is determined to be the larger value computed in Eqs. 2 and 3. And the Start signal can be initiated T_{RO} seconds after the Conversion Complete line goes high. In terms of relative magnitude, T_{SET} is about a tenth the value of T_2 , so that T_{RO} is usually determined by T_{CLM} or T_2 . Also, more often than not T_2 will exceed T_{CLM} . The minimum obtainable readout time is set by the required duration of the clock pulse, as shown in Eq. 2.

In contrast, the same register timing conditions, but with only a single a/d converter (Fig. 5), result in the following:

$$\begin{array}{l} T_{\rm ro} \geq T_{\rm clm} \\ T_{\rm ro} \geq T_{\rm hld} + T_2 \end{array}$$

If the world's best standard hybrid circuits won't help you ...

Solid state signal switching is our specialty, and we've spent nearly 14 years making our analog switches the best you can buy. We offer more than 100 standard hybrid switch circuits ... including the fastest, the most versatile, and (value-forvalue) some of the most economical analog switches in the world. Chances are good that we have what you need on our shelves.

...Greg Kizik




If you have a custom hybrid requirement, Greg and his associates can bring years of applications experience to bear on your needs. These men are backed by a unique facility capable of supplying thick film or thin

film circuits and semiconductors, all to MIL-STD-883 Level A. We supply circuits ranging from simple analog functions to multi-layer MSI assemblies for many MIL and NASA programs.

We will work closely with you to give you best value, whether you're buying custom or standard circuits. For the added convenience of our western customers, Greg has opened our new regional office in Marina Del Rey, California. You can reach him at (213) 821-5069.

Call (617)491·1670



Get wider dynamic range in a log amp. Build the device with only a couple of monolithic operational amplifiers and a few discrete components.

Many nonlinear circuit applications require logarithmic amplifiers with characteristics that can't be found in off-the-shelf components or modules. The designer must build his own to get wide dynamic range with a specific scale factor and input set point. For such occasions, try a log amp with a seven-decade dynamic range. It can be built with only a couple of ICs (op amps) and a few discrete components. In addition to having wide dynamic range, the circuit is very compact and temperature-stable, and it can be adjusted quickly and easily.

Here is how it works

The basic theory of using a silicon transistor to achieve a wide range of logarithmic performance is well known^{1,2}. Thus the design of our seven-decade log amp is based on the theory that the short-circuit collector current, I_c , and the emitter-base junction voltage, $V_{\rm BE}$, have an accurate logarithmic transfer characteristic over a wide range.

Referring to Fig. 1, we see that a bipolar npn silicon transistor in the feedback network of an op amp achieves the desired logarithmic transfer characteristic. The op amp supplies at its output a voltage, V_{BE} , that forward-biases the emitterbase junction of the transistor by exactly the amount required to produce the desired I_c. Since the inverting input of the op amp is effectively at ground potential, the collector-base junction is essentially at zero bias. Thus the relationship between the short-circuit collector current and the emitter-base voltage is

$$I_{c} = I_{s}(e^{(qV_{BE}/kT)} - 1),$$
 (1)

where q is the charge of an electron, k is Boltzmann's constant and T is the absolute temperature in degrees Kelvin. The value I_s is nearly constant for a given transistor type.

If the emitter-base junction voltage is sufficient—that is, larger than 0.1 V—Eq. 1 becomes $I_{\rm C} = I_{\rm s} e^{(q V_{\rm BE}/kT)},$

or

 $\ln I_{c} = (\ln I_{s}) + (qV_{BE}/kT).$ (2)

A plot of (ln I_c) vs V_{BE} should be a straight line with a slope kT/q (59 mV/decade). Collector leakage current can cause problems at very small currents, because V_{BE} becomes small and $e^{qV_{BE}/kT}$ becomes less than unity. At high currents voltage drop in the emitter and base ohmic resistances becomes important and causes the characteristic to deviate from the logarithmic.

From Eq. 2, we note that the difference of the emitter-base junction voltages between two matched transistors ($V_{\rm BE1}$ and $V_{\rm BE2}$) can be written as

 $\Delta V_{\rm BE} = V_{\rm BE1} - V_{\rm B2E} = (kT/q) \ln (I_{\rm C1}/I_{\rm C2}).$ (3) Thus a logarithmic amplifier is designed on the basis of Eq. 3. As is shown in Fig. 2, it uses two well-matched transistors and two high-performance op amps. Its operation is as follows:

The negative feedback of op amp AD503K forces the collector current of Q_{1A} to be equal to the input current into the summing point S1, so that we have

$$\mathbf{I}_{\mathrm{C1}} = \mathbf{E}_{\mathrm{in}} / \mathbf{R}_{\mathrm{i}}. \tag{4}$$

The collector current of Q_{1B} is determined by the voltage at point C and the value of R_3 :

 $I_{c_2} = V_c / R_3.$ (5)

 V_c is fixed by the "zener-function" diode, Q_{2B} , and the value of the variable resistor, R_9 .

Since Q_{1A} and Q_{1B} are well matched, Eqs. 4 and 5 can be substituted into Eq. 3 to get

$$\Delta V_{BE} = (kT/q) \ln [(R_3 E_{in})/(R_1 V_c)].$$
 (6)

Because the base of Q_{1A} is grounded, the negative of ΔV_{BE} is presented to the summing point S2. This voltage is amplified by noninverting voltage amplifier μ A741 with a closed-loop gain,

$$A_{V2} = E_{out} / \Delta V_{BE} = (R_4 + R_5 + R_6) / (R_4 + R_5).$$

Substituting Eq. 7 into Eq. 6, we get

$$E_{out} = A \log(E_{in}/B), \qquad (8)$$

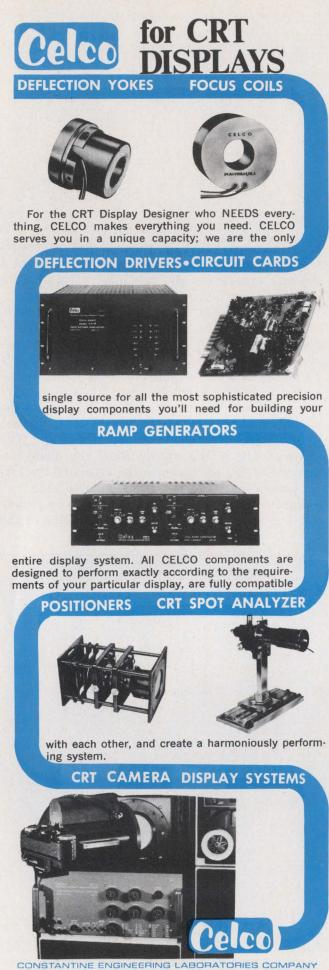
where

$$A = [2.3kT(R_4 + R_5 + R_6)]/[q(R_4 + R_5)], B = R_1 V_C/R_3.$$

From Eq. 8 we can see that the output voltage is proportional to the logarithm of the input volt-

(7)

George Niu, Senior Engineer, Fairchild Systems Technology Div., Palo Alto, Calif. 94304.



UPLAND, CAL. 91786 MAHWAH, N. J. 07430 INFORMATION RETRIEVAL NUMBER 38

IOmA ImA 100 HA CURRENT 10µA a NPUT IHA IOO nA IO nA InA 10 8 6 4 2 0 -2 -4 -6 -8 -10 OUTPUT VOLTAGE b IOnA CURRENT TUANI I nA 5°_0° 150-100 200 100 04 7V 6V OUTPUT VOLTAGE 51 4V 3V

3. Wide-range linear response of the log amp (a) is very temperature-stable (b) except at extremely low currents.


logarithmic amplifier is determined by the value of R_6 , and the zero-crossing point is determined by the value of R_9 .

The excellent performance of the log amp shown in Fig. 2 can be appreciated from its transfer-characteristic curves (Figs. 3a and 3b). It should be noted, however, that the temperature drifts of all resistors will affect the accuracy of the log amp. Therefore the resistors are 1% metal-film units.

References

1. Gibbons, J. F. and Horn, H. S., "A Circuit with Logarithmic Transfer Response over Nine Decades," *IEEE Transactions of Circuit Theory*, Group Vol. CT-11, 1964. 2. Linear Integrated Circuits Applications Handbook, Fairchild Semiconductor.

For built-in reliability, design with "Scotchflex" Flat Cable/Connector Systems.



"Scotchflex" Flat Cable and Connectors can offer you trouble-free packaging for

your next generation equipment.

There's built-in reliability for your circuit inter-connects. Our flat, flexible PVC Cable has up to 50 precisely spaced conductors. The gold plated U-contacts are set into a plastic body to provide positive alignment. They strip through the insulation, capture the conductor, and provide a gas-tight pressure connection.

Assembly cost reductions are built-in, too. "Scotchflex" Connectors make up to 50 simultaneous connections without stripping or soldering. No special training or costly assembly equipment is needed.

Off-the-shelf stock offers you flat cable in a choice of lengths and number of conductors from 14 to 50. Connector models interface with standard DIP sockets, wrap posts on .100 x .100 in. grid, or printed circuit boards. Headers are available to provide a de-pluggable inter-connection between cable jumpers and printed circuit boards (as shown). Custom assemblies are also available on request.

For full information on the "Scotchflex" systems approach to circuitry, write to Dept. EAH-1, 3M Center, St. Paul, Minn. 55101.

INFORMATION RETRIEVAL NUMBER 40

Lift IC op-amp performance at high frequencies by adding a 'fast' amplifier. You'll get a slew rate to 1000 V/sec., without impairing open-loop gain or dc temperature stability.

In today's popular IC operational amplifiers, the input node consists of a differential bipolar transistor or FET amplifier. This permits satisfactory operation for signal frequencies to 20 MHz. But response at higher frequencies is limited by the configurations' summing-point capacitance and high input impedances.

A composite circuit can boost the high-frequency response. Using a fast amplifier to provide the response—but controlled by an IC op amp to preserve dc characteristics—the circuit will yield slew rates of $10^3 \text{ V/}\mu\text{s}$ together with dc stability of $1 \ \mu\text{V/}^\circ\text{C}$ and open-loop gain of 100,000.

Two amplifiers: Fast and slow

In the composite circuit (Fig. 1), the fast amplifier A_2 provides an extremely low impedance (8 Ω) at point E_{FS} for frequencies up to and above 100 MHz. Op amp A_1 controls the dc performance of the fast amplifier by sensing and correcting error voltages at point E_N .

Under dynamic conditions, A_2 drives the "fast" null point, E_{FS} , to within 1% of its final value in about 30 ns. Then the op amp begins to slew, thereby driving the "slow" null point E_N to zero, since the voltage at its inverting terminal is zero.

The ratio of R_{1P} to R_{FP} is chosen to be the same as for R_1 to R_F , so that the final value of the output, E_o , is given by:

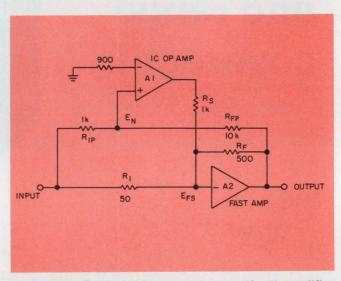
$$\mathbf{E}_{o} = - \frac{\mathbf{R}_{\text{FP}}}{\mathbf{R}_{1\text{P}}} \cdot \mathbf{E}_{\text{in}} = - \frac{\mathbf{R}_{\text{F}}}{\mathbf{R}_{1}} \cdot \mathbf{E}_{\text{in}}$$

When the two ratios are not equal, R_{FP} and R_{1P} adjust the low-frequency gain, while R_F and R_1 adjust the high-frequency gain. The dc equilibrium is determined by R_{FP} and R_{1P} .

Design of the fast amplifier

The fast amplifier, A_2 , in Fig. 1 can be little more than a simple two-transistor inverting amplifier or it can be a high-performance unit, as

Robert L. Young, Engineering Supervisor, Dept. of Physics, Ohio University, Athens, Ohio 45701.



1. Junction $E_{\rm FS}$ is held at zero by the "fast" amplifier for the first 100 to 200 ns. Then the IC op amp begins to make the final corrections with its high open loop gain.

Table. Maximum Sinusoidal Output vs Frequency


Amplifier Output (V _{p-p})	Maximum Frequency (MHz)	Resistors R_1/R_F (ohms)
20	12	50/500
16	14	100/1 k
12	19	100/1 k
10	25	100/1 k
6	36	100/1 k
1	42	100/1 k
1.2	65*	100/1 k
6	80*	50/500

Note: These results are for the circuit of Fig. 2 using a μ A777 for A₁ and with a 1-k Ω load. The input signal level is set so that no visible distortion is seen on the scope.

*3 dB signal frequencies for the given values of R_1 and R_F .

shown in the detailed schematic of Fig. 2.

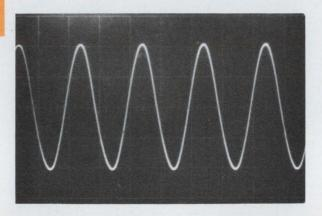
In Fig. 2, the emitter of differential pair Q_1 and Q_2 provides a very low impedance at point E_{FS} . Noninverting stage Q_2 and its load, Q_3 , drive the single inverting stage, which is comprised of

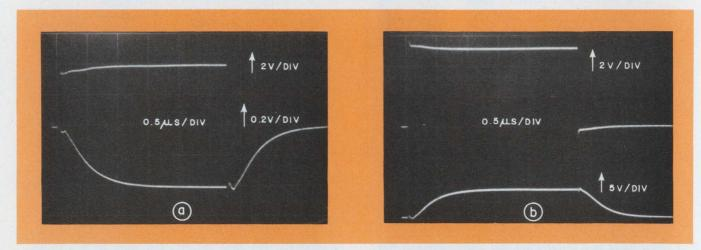


tıν/div IO na/DIV

3. Composite amplifier output measurements show clean leading edges with little overshoot or ringing. Lower level positive (a) and negative (b) transitions, as well as the 10-V full-power transition (c), settle to within 3% of final value in 20 ns. The amplifier was operated at a gain of -10 with a 1-k Ω load. The photos were obtained with an HP 222A pulse generator (T_r = 2.8 ns) and Tektronix 647 scope (T_R = 3.5 ns).

4. Full power is available (20 V_{p-p} into 1 k Ω) with a gain of -10 for frequencies up to and above 10 MHz. The output shape is sinusoidal, not triangular, because of the high slewing rate of the composite amplifier. The vertical scale is 0.5 V/div and the horizontal scale is 10 ns/div.





5. With improper adjustment of R_N , the amplifier output (top trace) shows a slight droop (a) or overshoot (b).

The corrective action of the op amp (lower trace) was taken at the output of the μ A777.

Measure exact frequency in the field

With lab standard digital accuracy

Model 150A Automatic Counter • 5Hz to 32MHz frequency range

- Auto-ranging, including auto-
- matic decimal point positioning
 5 digit display with Hz, KHz and MHz indicators
- Only 3½ lbs. and 2″H x 4½ ″W x 8½ ″D
- \$475

Model 151A 220MHz Counter

- 5Hz to 220MHz frequency range
 Resolution to 10Hz at 220MHz
- and 1Hz up to 20MHz
- 7 digit display
- Only 3½ lbs. and 2"H x 4½"W x 8½ "D
- \$795

Monitor frequency with a Monsanto digital counter faster and more accurately than by analog methods. Crystal controlled clocks and all solid state components insure reliable, long-term stability. These instruments are operable from the AC line, 12V to 32VDC mobile sources and optional battery pack. The Model 155A battery pack allows for completely portable operation at only \$200. For a demonstration contact your local Monsanto representative.

Monsanto

Precision measurements to count on.

United Systems Corp.

918 Woodley Road • Dayton, Ohio 45403 • (513) 254-6251 • a subsidiary of Monsanto All Monsanto instruments are available for rental or lease through Rental Electronics, Inc.

Compute the noise figure of a system with this simple nomogram. All entries to the chart, and the answers, are in convenient dB power ratios.

Because the noise figure of merit is important in many electronic systems, engineers are forced to spend a lot of time calculating it with tables or a slide rule. A nomogram solves this type of problem in seconds and without the need to convert from dB to ratios and back again. Let's see why this is so.

Noise figure defines the degradation in signalto-noise ratio from a system's input terminals to the final output. The noise figure, F, is

$$\mathrm{F} = \frac{\mathrm{S_o}/\mathrm{N_o}}{\mathrm{S_i}/\mathrm{N_i}}$$

where S_i is the available signal power and N_i is noise, usually thermal in origin, at the system input. S_o and N_o , respectively, are the signal power and noise power at the output.

The noise figure of a system, such as a receiver, can be expressed in terms of the individual noise figures and amplification factors of the individual stages that make up the system. If there are N tandem stages and the Nth stage has a noise figure, F_N , and an amplification, G_N , the over-all system noise figure, F, is

$$\mathbf{F} = \mathbf{F}_1 + \frac{\mathbf{F}_2 - 1}{\mathbf{G}_1} + \frac{\mathbf{F}_3 - 1}{\mathbf{G}_1 \mathbf{G}_2} + \cdots + \frac{\mathbf{F}_N - 1}{\mathbf{G}_1 \mathbf{G}_2 \cdots \mathbf{G}_{N-1}}.$$

In this expression, the individual noise figures and amplification factors must be expressed as ordinary power ratios. The resulting over-all noise figure, F, is therefore also an ordinary power ratio.

Although this expression is mathematically simple, using it is difficult, because noise figures and gains of amplifier stages are generally supplied in dB form that is not directly usable in the expression. Thus the selection of individual stages, such as amplifiers, filters and attenuators, to meet a system noise figure requires constant conversion between dB and ordinary power ratios. This is both time-consuming and subject to errors.

The accompanying nomogram simplifies this

process by allowing the system designer to work exclusively in dB. The designer computes incremental changes in the noise figure by working with two stages at a time. The over-all noise figure is determined by finding the noise figure and gain of the first two stages and then using this result to combine with the third stage. By this iterative process, the noise figure of a system's entire chain of stages can be calculated.

Using the nomogram, step by step

As an example, consider a receiver consisting of an rf preamplifier, a down-conversion mixer and an i-f amplifier. The noise figure and gain of each of the stages is expressed in dB, as shown in the figure.



Let's start with the rf preamplifier and mixer. Place a straight edge on the nomogram to intercept the F_b line at 7.5 dB, for the mixer, and the F_a and G_a line at 15 dB, for the rf preamplifier. The intercept with the Δ scale is 0.6 dB. This value is the incremental increase in noise figure for the mixer and preamplifier stages. The combined noise figure of these two stages is then

 $F' = F_1 + \Delta = 5 + 0.6 = 5.6 \text{ dB}.$ The net gain of the first two stages is

 $G' = G_1 + G_2 = 3.5 \text{ dB}.$

The values for F' and G' are now combined with the values for the i-f amplifier to find the noise figure of the entire three-stage chain. Again, enter the chart. However this time, F_3 in the figure becomes F_b on the chart. Therefore the chart is entered at $F_b = 2$ dB. The second intercept is


 $G_a + F_a = G' + F' = 9.1 \text{ dB},$

and the \triangle intercept is 0.3 dB. The over-all noise figure is thus

 $F = F' + \Delta = 5.6 + 0.3 = 5.9 \text{ dB}.$

James L. Christensen, RCA, Building 108-212, Moorestown, N.J. 08057.

If you've flown on a 747, you've enjoyed our work.



Know that nifty entertainment system at your fingertips on the 747 and L1011? Nine channels of music, the movie audio, and stewardess call, etc? In the heart of that system is a sweet little hybrid device built by The Hybrid Professionals at Integrated Microsystems Incorporated. It permits all that information to be multiplexed across one pair of wires. Saves miles of wire, lots of weight, and a significant amount of money. Please think of us on your next flight. There must be something we can hybridize for you.

We also have a line of MOS clock drivers and hybrid building blocks for modems and active filters. Write for data. When you take the most creative engineering and production people you can find ... People who grew up in semiconductor technology ... Develop the best thick-film operation in the industry ... Complete with such refinements as in-house computer-controlled laser resistor trimming ... And construct a large volume production capability ... And offer complete custom services ... and more ... you have

INTEGRATED MICROSYSTEMS INCORPORATED

16845 Hicks Road Los Gatos, California 95030 (408) 268-2410

OFE

INFORMATION RETRIEVAL NUMBER 45

Creativity—every engineer has some,

says this manager. The trick is to use two types of thinking in series, and never look for the 'best' way.

Although engineers don't have to be Tom Edisons to be creative, many must change their thinking. I often ask engineers to define creativity, and their response generally includes these points:

• The ability to come up with something useful.

• The ability to recombine old elements in a new way.

• The ability to come up with something that's totally unique.

While these answers aren't completely wrong, they're not completely right either. One reason the definition for creativity is elusive is because historically we've asked anybody who had a good idea what it means to be creative. That's like asking the guy who's 114 years old how he's so good at getting old, or like asking the golfer who gets a hole-in-one how he did it; neither really knows.

Creativity is the ability to come up with lots of ideas that are new to the guy who's coming up with them. This says that the word "new" is very important to the creator, because for him inventing the wheel is just as creative an act as it was for the guy who invented it the first time. In other words, "new to the world" is not a necessary ingredient in a creative person's makeup. It also says that the word "value" is not part of the definition of creativity, because an invention doesn't have to be useful or valuable or practical to be creative.

The thinking man's approach to thinking

Some engineers may wonder what good it does to define creativity if they don't feel creative. I say that attitude is nonsensical. Everyone has some creativity, and for those who think they don't, there are a couple of tricks they can use to help them along.

Back in the 1930s, Alex Osborn of Batten

Barton Durstine & Osborn, the advertising agency, came up with a technique now commonly known as "brainstorming." At the time it was an extremely innovative approach to thinking up new ideas. Before the 1930s the world viewed creativity as some kind of magical gift, like being a great singer or dancer. The word was being used synonymously with "talent." Edison, for example, was portrayed by the press of his day as "The Wizard of Menlo Park;" the world didn't want to believe that this great inventor had a bunch of PhDs working for him. Then Osborn came along and said in essence that he had these particular tricks that he used to get groups of

R. Donald Gamache

Education: B.S., Saint Peters College, 1958.

Experience: Has conducted new product invention programs for dozens of companies, including U.S. Steel, Tupperware, Union-Carbide, 3M Company, and J. C. Penney; has taught creativity and the use of creative techniques to many R&D and executive groups; was Vice President of a leading new product design and development firm and has held marketing, creative and communications posts in advertising and in the aerospace industry.

Professional Affiliation: American Management Association; Creative Education Foundation; World Future Society.

Employer: Innotech is a company that says it can invent anything for anybody on demand. Don Gamache, the president, is a specialist in the application of creativity, via group techniques, to the generation of sound commercial concepts for new products and processes. The techniques embodied in his planned invention approach have been applied in both the consumer and industrial product areas to generating new products, solving specific technical problems, and identifying new uses for materials.

R. Donald Gamache, President, Innotech, Norwalk, Conn. 06851.

sets, I have a staff that knows a lot about TVs. And in every 100 of these assorted EEs I'm going to find essentially a 99% overlap in A's and B's. If they've been working at a problem for some time without success, the reason for their failure probably lies somewhere outside the realm of their primary expertise. Yet companies obviously can't staff everyone from astronomers to zoologists. What's the answer?

Putting the heat on creativity

One solution is the ad hoc committee—an outside group called in to solve a special problem. The idea is to bring together a bunch of specialists who can relate to a particular problem, solve the problem and when they're finished, break up the committee. That appears to be one of the better ways for a company to marshall creative forces.

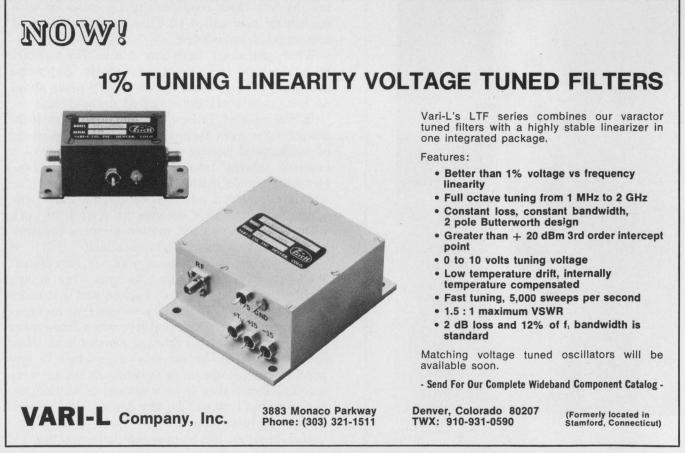
Another way is *planned invention* © within the company—a methodology developed on the firing line. It's selecting company specialists and other outside experts with the necessary A's and B's and putting them together in creative task forces. That way a company can fabricate a collective superintellect. None of the people in the task force may have a history of creativity. However, their thinking processes can be massaged. Based on research at the Creative Foundation, State University of New York at Buffalo, there are a number of proven creative principals and techniques—such as "giantism," in which models of whatever the task force is working on are made very large or very small. In ways like this, the group can be made to think creatively.

Laughing, scratching and creating

Finally, remember this: The best climate in which to generate ideas is one of relaxed laughter. Everyone should be laughing a lot and having a good time, because as long as there's humor present, someone can slip in a "crazy" idea. If it's really wild—well, it's a good joke. Right? But if it's apparent that it has potential, you may be in business. People air their ideas quicker that way than if everyone is sitting around with a long face.

And the creative group should be a peer group. There shouldn't be a company president sitting here, looking down his nose at everybody.

I contend that the single most important characteristic of a creative person is courage. If you keep coming up with a lot of ideas, you're bound to come up with a few bummers and people are going to laugh at you and try to show how stupid you were. If you keep doing that for a long enough time, you're either crazy or courageous.



Two decisive differences!

The aperture-time uncertainty. The feed-thru.

Aperture-Time Uncertainty—the tolerance of the delay between a hold command and the actual opening of the hold switch, i.e., the repeatability of the aperture time. Feed-thru—the effect of input on output when in the hold mode, usually a function of input signal level and frequency.

Our Model 4853 high speed sample-hold amplifier boasts a low aperture-time uncertainty $(\pm 1 \text{ nsec})$

to ensure high accuracy in data acquisition systems even with rapidly changing input signals. And the 4853's exceptionally low feed-thru (1 mV for a 20V step) means you can multiplex during conversion, increasing thru-put.

Other features provided by our proprietary circuit design include an exceptionally fast settling time with minimum sample-to-hold offsets and "glitches", excellent linearity, low acquisition time, and low cost. All in a low profile module.

Ask your local Philbrick representative for the 4853 data sheet. It tells the *whole* story. Or write, Teledyne Philbrick, Allied Drive at Route 128, Dedham, Massachusetts 02026. For toll-free ready data, dial (800) 225-7883. In Massachusetts (617) 329-1600.



See us at IEEE Booth 1607.

ideas for design

Adjustable sinewave audio oscillator employs improved age for wide frequency range

The problem with ordinary Wien bridge opamp oscillators is maintaining operation in the linear region of the amplifier. Otherwise excessive loop gain causes sinewave clipping to occur at the lower frequencies. And at the higher frequencies the circuit fails to oscillate because of inadequate loop gain.

Most single-amplifier designs control loop gain via the nonlinear resistance of an incandescent lamp. The circuit shown follows this approach but it includes additional agc circuitry.

Ignore for the moment the presence of CR_1 , CR_2 and R_2 . Then, the nonlinear resistance of lamp L_1 provides agc action. As the frequency is increased by adjustment of the potentiometer R, the voltage at the noninverting (+) terminal decreases. This in turn causes the output amplitude to decrease. The resulting decrease of power dissipation in the lamp means its resistance will decrease thereby increasing the amplifier gain and restoring the output level to its previous value.

The opposite action occurs as the operating frequency is decreased by the potentiometer. The voltage at the plus terminal increases. But as the output voltage increases, the voltage across the lamp also increases and causes the lamp resistance to increase. The amplifier gain is decreased, thereby preventing clipping at the output.

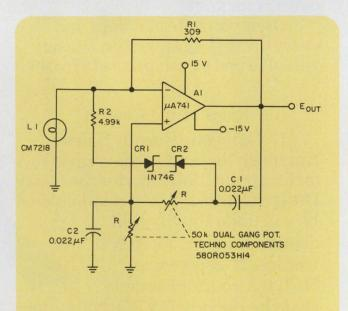
The back-to-back zener diodes in the bridge circuit limit the sinewave amplitude as the frequency decreases. This overcomes two limitations of the lamp agc system: (1) lack of constantamplitude gain adjustment because of nonlinearities in the lamp resistance, and (2) poor low-frequency amplitude stability because of the low thermal time constant. As the amplitude grows, the diodes begin to conduct and shunt the current away from the potentiometer resistance in series with C₁. Consequently the voltage at the plusamplifier terminal will decrease: Since $V_1 \simeq V_2$ the output voltage V_0 will also decrease, thereby preventing saturation and subsequent clipping of the output signal. The value of resistance R₂ is thus prevent undue distortion. The addition of the three components R_2 , CR_1 , and CR_2 increases the frequency adjustment.

range from about 3:1 to greater than 10:1. With the component values shown, the circuit operates from 200 Hz to 2 kHz. The frequency variation can be made less than $\pm 1\%$ over the temperature range of -55 to 125 C by choosing components with sufficiently low temperature coefficients for R, C₁ and C₂. Total harmonic distortion is more than 35 dB below the signal level. And only eight discrete parts are used.

chosen to soften this zener limiting action and

Christopher B. Schwerdt, Design Engineer, Westinghouse Electric Corp., Defense Development Div., Station 482, Box 746, Baltimore, Md. 21203.

CIRCLE NO. 311



Waveform purity at low frequencies for a Wien bridge oscillator is enhanced by diode limiting. Lamp L₁ stabilizes the loop gain at higher frequencies while the limiting action of R_2 , CR_1 and CR_2 prevents clipping at low frequencies.

Dual comparator and R-C filter estimate probability density functions

A surprisingly simple circuit measures probability density functions for random inputs. It produces a dc output voltage proportional to the percentage of time that an ac input voltage lies within an adjustable amplitude window $V_r \pm \Delta$ V. By definition, the output voltage V_o is an analog of the probability density function of the input V_i evaluated at the point V_r .

The circuit (Fig. 1) uses a dual differential comparator. Each section of the comparator delivers a high, or logic ONE, output only when its noninverting (+) input is more positive than its inverting (-) input.

An external dc reference voltage, V_r , is applied to both the inverting input of section 1 and the noninverting input of section 2. Potentiometers R_1 and R_2 can add and subtract, respectively, a small voltage ΔV from the reference.

From the previous description of the comparator operation, we can see that the output will be a logic ONE when

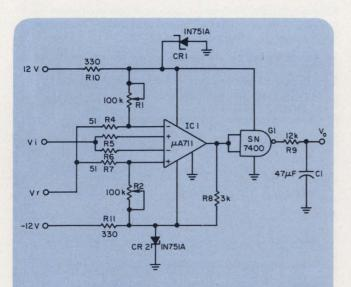
or when

$$V_i > V_r + \Delta V$$

 $V_i < V_r - \Delta V$

In other words, a logic ZERO occurs when the input signal V_i lies inside the window.

To understand the operation of the circuit more clearly, assume a sinusoidal input with V_r initially at zero (Fig. 2 top). Minimum-width pulses result at the NAND-gate output, since the slope of the sine wave is at maximum. As the



1. Window-comparator circuit produces a dc output proportional to the time during which input signal V_i falls within a window whose position is determined by reference voltage V_r . Thus the output is an analog of the input signals probability density function.

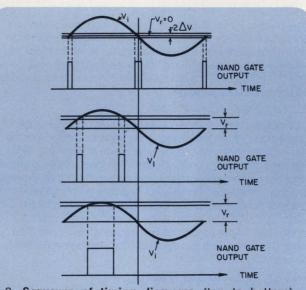
voltage $V_{\rm r}$ is increased, the slope of the sine wave within the window, decreases and the width of the output pulses increases. The maximum pulse width occurs when $V_{\rm r}$ equals the peak value of the sinusoid.

All pulses have the same height and polarity. Hence the output of an R-C filter connected to the NAND gate is a dc voltage that is proportional to the time spent by the input signal inside the voltage window.

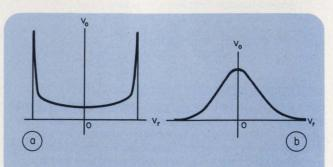
Two experimentally generated probability density functions are shown in Fig. 3: for a sinusoidal input (a) and one for amplified gaussian resistor noise (b).

J. F. Sparacio and R. S. Pierro, United Aircraft Corp., Norden Div., Norwalk, Conn. 06856.

CIRCLE NO. 312



2. Sequence of timing diagrams (top to bottom) shows the NAND gate output voltage as V_r is progressively raised from zero (top frame) to the height V_i of the sine wave input.



3. Sample outputs from a sine wave input (a) and amplified resistors noise (b) as a function of V_r , show excellent agreement with the corrsponding theoretical probability density functions.

Line receiver rejects common-mode spikes but employs only 2 flip-flops

Want a simplified way to reject common-mode input spikes? By cascading only two flip-flops, you can get a differential line receiver that rejects spikes whose peaks exceed 200% of the typical logic level.

Unlike a similar circuit¹ that uses five gates, including one with three inputs, this one requires only 4 two input positive NOR gates (Fig. 1). A single 7402 package is used to configure the two reset/set (RS) flip-flops in series.

The common-mode-rejection (CMR) performance of the receiver can be best understood by considering each flip-flop separately. As shown in the timing diagram (Fig. 2), the cross-coupled gates, G_1 and G_2 , are insensitive to any spurious negative-going signal at either the R or S input. This occurs while one of the inputs is high and the other is low. Any positive-going signal at R while S is high produces a negative-going signal at Q_1 , and vice versa. In short, a single RS flipflop rejects negative-going common-mode signals, and inverts positive going ones. The second RS flip-flop will reject all the inverted spikes.

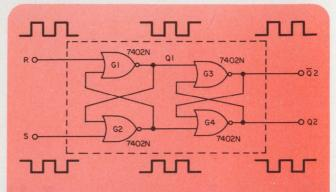
The circuit was tested with common-mode noise spikes of 4 V superimposed on a signal of the same amplitude. The outputs of the receiver were completely free of this noise. As the 7402 gate has a typical logic ONE input level of 2.4 V and a maximum of 5 V, the circuit can easily reject noise at greater than 200% of the typical logic level.

Reference:


1. Crittenden, William B., "Set-Reset Flip-Flop Rejects Input Noise," *Electronic Design 13*, June 24, 1971, p. 80.

F. Mazzaferri, Engineer, Research Laboratories, Postmaster-General's Dept., Melbourne, Australia.

CIRCLE NO. 313



1. Circuit with two cascaded, set/reset flip-flops rejects common-mode spikes of either polarity. Each flip-flop separately rejects negative-going spikes but inverts positive spikes.



IFD Winner of October 12, 1972

Maxwell G. Strange, Senior Engineer, NASA, Experiment Engineering Branch, Goddard Space Flight Center, Greenbelt, Md. 20771. His idea "Variable threshold circuit separates sync pulses from composite video signal" has been voted the Most Valuable of Issue Award.

Vote for the Best Idea in this issue by circling the number for your selection on the Information Retrieval Card at the back of this issue. SEND US YOUR IDEAS FOR DESIGN. You may win a grand total of \$1050 (cash)! Here's how. Submit your IFD describing a new or important circuit or design technique, the clever use of a new component or test equipment, packaging tips, cost-saving ideas to our Ideas for Design editor. Ideas can only be considered for publication if they are submitted exclusively to ELECTRONIC DESIGN. You will receive \$20 for each published idea, \$30 more if it is voted best of issue by our readers. The best-of-issue winners become eligible for the Idea of the Year award of \$1000.

ELECTRONIC DESIGN cannot assume responsibility for circuits shown nor represent freedom from patent infringement.

The 5 fastest ways to make better inverters.

• The new 81RM — fastest 125 Amp inverter SCR around.

It has 20μ S turn-off, through 1000V, with efficiency that cuts filtering, commutating and snubbing costs up to 30% in new designs. Plugged into existing circuits, it can increase overload capability or power rating by 50%. Its 30% lower switching losses let you operate efficiently at 10KHz. And for today's circuits, a guaranteed turn-off time of 25μ S with an antiparallel diode gives unequalled speed. The best "soft recovery" in the business assures the lowest RFI generation, minimizes false triggering and improves reliability. Voltage ratings from 100-1000V. dv/dt is $200V/\mu$ S, and di/dt is $800A/\mu$ S.

O New 35 Amp IR140/141's. None faster. Lowest switching losses.

At 15µS and 10µS turn-off, there are no faster SCRs in their range. But what really sets them apart is the 30% lower switching loss for unequalled efficiency at high frequencies. No derating to 4KHz, and 50% of the rated current at 20KHz. Excellent as commutating SCRs. Conforms to JEDEC 2N3649-58. Reapplied dv/dt is 200V/µS, and di/dt is 400A/µS. Voltage ratings: 50-400V.

> To get our Inverter SCR "Data pack" fast, write Dept.ED International Rectifier 233 Kansas Street El Segundo, CA 90245

New — The fastest Turn-Off (10µS) high-current inverter SCRs available!

These low-frequency inverter SCRs turn off four times faster than others at their power level. You can reduce commutating component size and cost ½ and still increase inverter ratings with greater reliability. Higher surge ratings give you bigger safety margins, easier fuse selection. To top it off, you can choose from three package types in 50-600V ratings to optimize your design.

O New 430 Amp (RMS), 275RF Series. The only stud-mounted 430 Amp (RMS) inverter SCR available. 7000 Amp surge rating. 200,000A²Sec. I²t rating.

O New 710 Amp (RMS), 450PF Series. Rated 710 Amp (RMS), this ceramic "Hockey Puk" has a surge rating of 9000 Amps and I²t of 340,000A²Sec.

O New 710 Amp (RMS), 451PF Series. For maximum economy, the first and only plastic encapsulated 710 Amp (RMS) "Hockey Puk" SCR. Surge rating: 9000 Amps. I²t is 340,000A²Sec.

... the innovative power people

International

Rectifier

IXR

Spring contacts from **Instrument Specialties eliminate extra test** and inspection costs, loss of product in house, and losses due to product field fatigue!

-reports Mr. J. B. Lambert, Exec. V.P. of T-Bar, Inc. in addressing Design Engineering Conference



Precision beryllium copper springs, made and heat-treated after forming by Instrument Specialties, are still making news. Mr. J. B. Lambert, Executive Vice President of T-Bar Inc., Wilton, Conn., referred to them again in his paper delivered before the Design Engineering Conference, terming them "essential" to his product.

T-Bar is a leading manufacturer of highly reliable switching devices for critical low level applications. The heart of each switch is one or more wafers, each consisting of 4 to 12 spring contacts, capable of switching up to 144 circuits. An assembly can consist of as many as 12 wafers.

Spring action is vital and springs must be uniform, because positive switching action must occur in a confined space. And since a completed T-Bar® package cannot be adjusted, spring dimensions and properties must be consistent at the time of assembly.

Instrument Specialties produces T-Bar's spring contacts by forming the springs of beryllium copper, placing them in fixtures, and then heat-treating them. This treatment, for all practical purposes, erases most variables that might be found in the same or different batches of beryllium copper, and produces an "accurate, stable, and highly reliable spring."

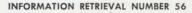
As Mr. Lambert reported to the ASME, "We need good conductivity, strength, stability and accuracy in a relatively small package." Springs furnished by Instrument Specialties "resulted in the best products. And we are not faced with hidden costs from excessive testing, inspection, or variations, or losses that might result from spring fatigue."

Instrument Specialties manufactures a wide variety of beryllium copper compression, flat, and strip springs, heat-treated after forming. They are available with or without precious metal contacts or platings, in stock sizes and shapes, or designed to your specific requirements. Write today for more information. Address: Dept. ED-71.

Specialists in beryllium copper springs since 1938



INSTRUMENT SPECIALTIES CO., INC. Little Falls, New Jersey Phone 201-256-3500



The Elegant Custom Coils



Inductor coils made with a jeweler's touch. At mass-production prices. Elegant answers to applications that demand exacting performance. Like solenoid control valves. And coils for computer disc drives. With custom bobbins, windings and transfer-mold encapsulation executed under a single roof. So turnaround is fast — even when you want sample or pilot quantities.

Coil winding is automatic. From wire size #10 through #50 including ultrafine wire. Thermoplastic and thermosetting materials include nylon, fluorocarbon,



"Delrin" acetal, "Lexan," silicone phenolic. Or glass-reinforced nylon, epoxy, polyester or DAP. Everything is created

with the elegant craftsmanship you expect from USEC as an EAI company.




United States Electronics Corporation 275 Warren Street Lyndhurst, New Jersey 07071 Tel. (201) 438-2400 A Subsidiary of Electronic Associates, Inc.

INFORMATION RETRIEVAL NUMBER 57

ICs & SEMICONDUCTORS

Driver-receiver ICs replace 9614, 9615



Texas Instruments Inc., P.O. Box 5012, M/S 308, Dallas, Tex. 75222. (214) 238-3741. SN75114N: \$3.10; SN75115N: \$3.41 (100 up); stock. A dual differential line driver (SN55/75114) and receiver (SN-55/75115) are second-source products to the 9614 and 9615. The 114 driver has TTL compatible inputs as well as complementary output pairs which give AND and NAND functions of the inputs. Both the 114 and 115 operate from a single 5-V supply. The 115 recovers digital data from differentially transmitted signals. The receiver circuit features a high common-mode input voltage range of up to 15 V.

CIRCLE NO. 255


Dual 4-to-1 data selectors boost speed

Signetics, 811 E. Arques Ave., Sunnyvale, Calif. 94086. (408) 739-7700. Tentatively about \$5 (100 up).

The S54S153 and N74S153 dual 4-line-to-1-line data selectors/multiplexers-monolithic Schottky-TTL circuits—are significantly faster than their standard TTL counterparts. The guaranteed delay times for the new data selectors represent approximately a 100% improvement in speed with only a 12% increase in maximum dc power consumption, according to Signetics. The data selectors/ multiplexers are fully compatible for use with most standard, highspeed, and low-power TTL and DTL circuits. Full fanout to 10 normalized 54S/74S loads is available from each of the outputs at low logic levels; a fanout to 20, at high logic levels.

INQUIRE DIRECT

Multiplier boosts accuracy of line



Analog Devices, Route 1 Industrial Park, Norwood, Mass. 02062. (617) 935-5565. AD530J: \$15 (100 up); stock.

A higher accuracy version of the company's AD530 multiplier, the AD530L, features a maximum multiplying error of 0.5% at 25 C, and 1.5% from 0 to 70 C, thus making it the highest accuracy IC multiplier currently available, according to the company. The manufacturer also guarantees the device's accuracy at the temperature extremes. The AD530 multiplies in four quadrants with a transfer function of XY/10, divides in two quadrants with 10Z/X transfer function and square roots in one quadrant with a transfer function of $-\sqrt{10Z}$.

CIRCLE NO. 257

Uncommitted logic array uses CDI

Ferranti Electric Inc., E. Bethpage Rd., Plainview, N.Y. 11803. (516) 293-8383.

An uncommitted logic array (ULA) fabricated with the company's CDI process, includes sufficient components to fabricate a total of 200 gates, or a mixture of gates, flip-flops and other logic elements. Thus, a single ULA package could replace 50 quad two-input standard TTL devices. Since the individual components can also be connected to form linear circuit functions, an LSI combination of digital and linear functions is also practical. The ULA requires only a single 5-V supply. The basic gate, a three-input RTL configuration, has a 35 ns propagation delay and a 2.5 mW dissipation.



POWER

PULSE

SERIES

HR-1000

MOTOR

START

TIMER

WINDING

Power Pulse Latches are designed

for main power switching control of

machine tools, assembly line systems, display sign flasher/control

systems, and other power switching applications requiring long life,

highly reliable, heavy current switching. With rated positive "gate"

voltage applied to the all solid state

input circuit, successive control

pulses will alternately switch the load contacts "on" and "off". Out-

put is DPST (N.O. or N.C.) high current mercury displacement switch contacts which will switch

up to 100 amps per pole at 120 VAC.

Dependable silent delay timing of start winding contactor. Same unit

operates on voltage input from 120

to 460 V.A.C. Output capable of controlling up to 220 V.A.C. contactor coil. All solid state output

insensitive to shock, dirt and most

other environmental influences.

LATCHES.

Don't "throw-in" a potentially winning circuit design just because you need a special timing or current switching component. Adlake offers mercury wetted contact relays, dry reed relays, and load relays . . . custom motor start-winding timers, fault grounding switches, pulse start dual time delays, and bistable AC/ DC switches as standard catalog items . . . or how about a full line of hybrid timers, transfer timers, pulse latches, and power pulse latches for special applications.

You need **RELIABLE**, **PRACTICAL**, and **ECONOMICAL** special components. And Adlake's design engineers, with decades of experience, can tell you if a special current or timer device can be built reliably, practically, and at reasonable cost — 24 to 48 hour turn-around time is not unusual.

Before you decide to "reshuffle" your circuit design ... CONTACT ADLAKE...

our innovative engineers can design

and build the special component you need.

PULSE START

DUAL TIME

DELAY

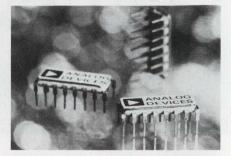
Provides two preset time delay functions to a common load. A momentary "switch-closure (or pulse)" to the selected timing terminal starts the output circuit (120 VAC, 5A). At the pre-selected time, the circuit switches off.

ADLAKE CAN GIVE YOU AN UNBEATABLE HAND!



ICs & SEMICONDUCTORS

Five-bit switch for 10-bit converters




Analog Devices, Route 1 Industrial Park, Norwood, Mass. 02062. (617) 329-4700. AD552J: \$2.20 (100 up); stock.

A monolithic five-bit current switch, the Model AD552, replaces discrete and matched triplet of four-bit switches for precision five and 10-bit a/d and d/a converters. The AD552 requires complementary binary input coding and features an MSB output current rating of 2.0 mA. It settles to 0.05% $(\pm 1/2 \text{ LSB})$ in 120 ns. Logic inputs are TTL compatible with full noise immunity guaranteed over the specified operating temperature range, independent of the base-line reference voltage.

CIRCLE NO. 259

Dual sense amps have open-collector outputs



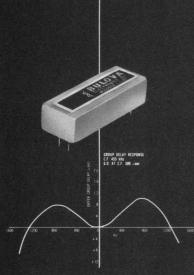
Texas Instruments Inc., P.O. Box 5012, Dallas, Tex. 75222. (214) 238-3741. SN75232N: \$1.80; SN-75233N: \$1.45 (100 up); stock.

Two dual sense amplifier ICs feature an open-collector output at each of the output gates. This permits two or more outputs to be connected in a wire-AND configuration. The new circuits, designated the SN75232 and SN75233, are said to be improved pin-for-pin replacements for the LM7534 and LM7535, respectively. The SN75232 has a threshold sensitivity of ± 4 mV, while the SN75233 has one of ± 7 mV.

CIRCLE NO. 260

INFORMATION RETRIEVAL NUMBER 59

Look at the shape our filters are in!



Designed for data transmission, Bulova has a line of group delay crystal filters that offer perfect phase linearity for optimum transmission conditions. Overshoot capable of being kept to 40 db (1%) below the steady state value designs are so configured as to provide distortion-free selectivity at maximum speed, with a reduced error rate.

Bits or Bytes, Bulova has a complete capability to meet your data transmission specifications from 4KHz to 150MHz. For the latest information on our line of Crystal Filters, call (212) 335-6000, see EEM Section 2300, or write



INFORMATION RETRIEVAL NUMBER 61

ICs & SEMICONDUCTORS

Priority encoder boasts 7 ns delay



Motorola Semiconductor Products Inc., P.O. Box 20912, Phoenix, Ariz. 85036. (602) 273-3466. MC-10165L: \$9.20 (100 up).

The MC10165, a MECL 10,000 eight-input priority encoder, operates with a typical propagation delay of only 7 ns from data-input to coded-output. Priorities are assigned to each of the eight inputs by the logic circuit. In operation, an output code (three-bit binary) is produced corresponding to the highest-priority input that is at a logic HIGH state. Simultaneous inputs of lower priority are ignored. A fourth output is HIGH whenever one or more inputs are HIGH.

CIRCLE NO. 261

High voltage rectifier for color TV rcvrs



Electronic Devices, Inc., 21 Gray Oaks Ave., Yonkers, N. Y. 10710. (914) 965-4400. \$9.95.

The R-12C high voltage rectifier can be used as a direct replacement for "stick" rectifiers in color TV receivers. Ratings for the R-12C include a peak inverse voltage of 45 kV, peak repetitive forward current of 200 mA, average forward current of 5 mA and voltage drop of 75 V at 50 mA.

CIRCLE NO. 262

Npn/pnp Darlington transistors offered



Texas Instruments Inc., P.O. Box 5012, M/S 308, Dallas, Tex. 75222. TIP620: \$2.50; TIP621: \$2.80; TIP622: \$3.30 (100 up); stock.

Three npn/pnp Darlington power transistor complementary pairs are now available from the manufacturer. The npn units are the TIP620, TIP621 and TIP622; the pnp devices, the TIP625, TIP626 and TIP627. Collector-e mitter breakdown voltages range from 60 to 100 V. Collector current for each unit is 5 A and gain is 1000 at a collector-emitter voltage of 3 V and a collector current of 3 A. Power dissipation is 100 W at a 25 C case temperature.

CIRCLE NO. 263

Hybrid voltage reg lists 5 V, 3 A



European Electronic Products Corp., 10180 W. Jefferson Blvd., Culver, Calif. 90230. (213) 838-1912.

A high-power hybrid voltage regulator, called the LM5000 and consisting of monolithic circuitry and a power transistor chip, has ratings of 5 V typical and 3 A maximum. For TTL and DTL ICs in control and measuring equipment, the regulator has built-in circuit protection against continuous overload and short circuits. The company states that few external components are required and no further adjustment is necessary. The LM5000 comes hermetically sealed in a TO-3 package.

people sensing problem solvers

The most flexible, reliable switches in the world don't have to look complicated — because they're not! In fact, you may find it difficult to believe that Magic Dot's clean, low-profile switch can be the best solution to many of your major switching problems — but it can!

Magic Dot solid-state lifetime switches operate on a capacitance principle, *have no moving parts*, last a lifetime and feature bounceless output and low profile. The switches talk directly to logic and even more unique – logic can talk to the switches.

We currently offer Magic Dot switches in Momentary, Latching and Toggle (touch-on/touch-off) versions with and without LED visual indication. Standard and custom packages are available to meet and solve your toughest application problems.

Write or call Magic Dot today for comprehensive technical and applications information.



40 Washington Ave. S., Minneapolis, Minn. 55401 • (612) 333-8161

INFORMATION RETRIEVAL NUMBER 63



The unique design concept of the Printact magnetic *latching* and *non-latching* relays provides $< 5.0 \mu v$ thermal EMF, 45-65 db cross talk isolation, < 0.5 ms contact bounce and other custom features as standard at *no extra* cost. The single moving part is the pivoting armature with series break contacts held by a permanent magnet eliminating return springs, mechanical linkage and pigtail connections thus assuring reliable performance for many millions of cycles. Available with 6, 12 or 24 VDC coils (0.5 watt G series, 1.0 watt LD series) in 2, 3 and 4 pole configuration. Series break swingers permit each pair of fixed contacts to be etched with common (Form C) or isolated (Form A plus Form B) switching between make and break circuits.

nent magnet eliminating chanical linkage and pigbus assuring reliable permillions of cycles. For a sample and/or data, write or call 212-EX 2-4800

Printact Relay Division, Executone, Inc., Box 1430ED Long Island City, N.Y. 11101

ICs & SEMICONDUCTORS

Power transistors use emitter balancing

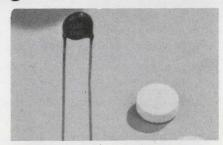


Power Physics Corp., Industrial Way West, Eatontown, N. J. 07724. (201) 542-1393. 2N5038: \$5.60; 2N5039: \$3.60 (100-999); stock.

The company's 2N5038 and 2N-5039 npn planar power transistors are fabricated with a special technique called emitter balancing for a reported significant improvement in forward and reverse bias energy conditions. The transistors are passivated devices offering fast switching speeds of 0.5 μ s, power dissipation of 140 W and excellent thermal characteristics, according to the company. Complements of the new devices are also offered in pnp form as the PP7535 and PP-7536.

CIRCLE NO. 265

MOV varistor geared for PC boards



General Electric Co., Semiconductor Products Dept., Bldg. 7, Mail Drop No. 49, Electronics Park, Syracuse, N.Y. 13201. (315) 456-2021. 48¢ (10,000).

A series of six lead-mounted GE-MOV metal oxide varistor models are now available for PC board use. Labeled MINI-MOVs, the new aspirin-size models range in energy handling capability from one to four joules. The six models are rated for ac and dc operation. Ac rms input voltage ratings include 130, 150 and 250 V; dc input voltages are 184, 212 and 354 V, respectively.

MONOLITHIC CRYSTAL FILTERS



Thank you, Ma Bell ...

For years, mobile radios operating in urban areas have been plagued with interference problems. One of the biggest is intermodulation. This is where Ma Bell comes in. Mobile telephone channels assigned to her can generate IM products at nearby frequencies allocated to local cab companies.

The solution — a monolithic frontend filter in each cab radio to protect the first stage. We started making these filters five years ago as custom jobs. Now we're making them in lowcost OEM quantities for paging, medical telemetry and other singlechannel receivers.

Speaking of intermodulation ...

It should be noted that crystal filters—even ours—can generate IM products. Happily, this non-linear proclivity can be controlled. If your application involves IM requirements for either out-of-band or in-band signals, we may be able to help where others have failed.

Drop us a line about your project or, if you're really in a hurry, give us a call via Ma Bell at (305) 425-1574.



Piezo Technology Inc. 2400 Diversified Way Orlando, Fla. 32804 (305) 425-1574

> The standard in monolithic crystal filters.

Skinny 3 1/2-digit DPM offers fat performance, low cost



Analog Devices, Route 1 Industrial Park, P.O. Box 280, Norwood, Mass. 02062. (617) 329-4700. \$79 (100s); \$120 (1-9); March (production qty).

The 3/4-inch thickness of Analog Devices' new 3-1/2-digit DPM —the AD2010—doesn't make it the smallest on the market. California Instruments' Series 8330 holds that distinction with an 11/32-inchthick case. And the \$79, 100-unit price doesn't make the AD2010 the least expensive either. Tekelec, Inc., a new vendor in the DPM market, sells its TA 305-02—a 3-1/2 digit, liquid-crystal unit—for \$59.50 in 100-unit quantities.

But when the small size and relatively low price of the LED-readout AD2010 are considered together with its specifications and performance features, and then compared with those of its competitors, the scales tilt in favor of the Analog Devices unit.

Included in the price of the AD-2010 are such features as automatic zero correction, which compensates for offset and offset drift errors; automatic polarity; flashing zeros when the reading exceeds the full-scale range of ± 199.9 mV; suppressed leading zeroes; selectable decimal points; and, finally, latched BCD outputs.

The 5-V powered AD2010 doesn't have true differential or isolated inputs though—it is intended for single-ended inputs only. However, the inputs can be floated in what a company spokesman terms a quasi-differential mode—provided the common-mode voltage doesn't exceed 200 mV. Within the common-mode voltage range, the CMRR is 60 dB.

Specifications of the new Analog Devices unit include a maximum accuracy error of 0.05% of reading ± 1 digit, a resolution of 0.1 mV, input bias current of only 3 nA, a dc input impedance of 100 M Ω and a tempco of ± 50 ppm/°C over the operating temperature range of 0 to 60 C.

The AD2010 is tuned for a normal-mode rejection of 40 dB minimum at 60 Hz and 60-Hz harmonics. An optional model, the AD2010/R, offers an adjustable normal-mode rejection to 60 dB, as well as ratiometric operation.

Conversion rate of the AD2010 is four readings per second with the internal trigger. This can be increased to 24 readings per second with an external trigger. Normal conversion time is a maximum of 42 ms for full-scale input. In addition, the unit has an automatic mode, in which a new conversion begins automatically upon completion of each conversion.

Power consumption of the unit is 5 V at 600 mA, and the 3×1.8 \times 3/4-inch package fits the same panel cutout as other Analog Devices DPMs. The unit is protected against overvoltage up to 20 V sustained, and 50 V momentary. Outputs of the AD2010 include a 3digit latched BCD (8421 positive true), and overrange, overload, polarity and status-indication signals.

What's your your magnetic field?

RFL covers them all...

- Magnetization
- Stabilization
- Measurement

When it comes to magnetic instrumentation, come to RFL. You'll profit from our more than three decades of experience . . . and the most complete line of quality engineered equipment available anywhere.

RFL magnetic measuring instruments provide precise determination of flux densities from as low as a few gamma to as high as 50,000 gauss. Our magnet chargers provide energy capacities ranging from 18 to 10,000 joules . . . enough for almost any permanent magnet including the rare earths. And the RFL Magnetreater® provides precision adjustment and stabilization of magnets and magnetic assemblies.

Equipment is just a part of our service. We also provide application engineering assistance ... free fixture design for processing magnets and magnetic assemblies ... and, where needed, complete systems for semi-automatic or automatic processing of permanent magnets or assemblies.

Call or write today for full information.



RFL Industries, Inc. Instrumentation Division • Boonton, N. J. 07005 Tel: 201 • 334-3100/TWX: 710-987-8352/CABLE: RADAIRCO, N. J.

INSTRUMENTATION

Scope offers 60-MHz bw, 5 mV/cm sensitivity



Dumont Oscilloscope Laboratories, Inc., 40 Fairfield Pl., W. Caldwell, N.J. 07006. (201) 575-8666. \$1625; 30 days.

Dumont's new dual-trace 1064 has dc to 60-MHz bandwidth, sensitivity of 5 mV/cm, maximum sweep speed of 10 ns/cm, an 8 \times 10-cm display and calibrated, delayed sweep. Integrated circuit dual modulators eliminate the triggering problems of conventional designs. Price includes instruction manual, two X10 passive attenuator probes, power cord and 3-2 adaptor.

CIRCLE NO. 271

Meter displays nonlinear amplitude distortion

Hekimian Laboratories Inc., 322 N. Stonestreet Ave., Rockville, Md. 20850. (301) 424-3160. \$2295; 30 days.

Model 65 is said to be the first nonlinear distortion meter. This unique instrument displays amplitude nonlinearity by measuring intermodulation distortion. It detects and logarithmically displays second and third order intermodulation distortion products generated by a dual frequency, narrowband pseudo-noise test signal. Operating over an input range of 0 to -40dBm, it provides direct distortion readings to better than 50-dB below the input signal level. No adjustments or level difference calculations are required. The Model 65 also indicates invalid measurement conditions.

INFORMATION RETRIEVAL NUMBER 68

INSTRUMENTATION

3-1/2-digit DMM weighs just 2-1/2 pounds



Weston Instruments Div., 614 Frelinghuysen Ave., Newark, N.J. 07114. (201) 243-4700. \$325; stock.

The Model 4442, a battery-operated, 3-1/2-digit DMM, is small enough to be carried in a standard attache case. Weight is less than 2-1/2 pounds. The self-contained rechargeable battery pack provides up to 12 hours of continuous operation. Twenty ranges cover 200 mV (100- μ V resolution) to 1000-V ac/dc, 200 Ω (0.1- Ω resolution) to 20 M Ω , plus ac and dc current. The Model 4442 features LED readouts. Three models offered in freq counter line



Heath/Schlumberger Scientific Instruments, Benton Harbor, Mich. 49022. (616) 983-3961. SM-110A: \$495; SM-110B: \$625; SM-100C: \$795.

The SM-110 series is a new line of frequency counters. The SM-110A features 1 Hz to 200-MHz range, separate 1 M Ω and 50 Ω inputs, 10-mV input sensitivity and a 1-MHz crystal time base stable to 7.5 ppm/year. The SM-110B is identical to the SM-110A, and also includes a 1 ppm/year TCXO time base, complete remote programming capability and other features. The SM-110C has all the features of the A and B models and also includes a 600-MHz prescaler. All counters in the new SM-110 series feature seven-digit, seven-segment LED readout.

CIRCLE NO. 274

Dual-beam scope yields 2-mV sens., 10-MHz bw



Test & Measuring Instruments Inc., Subsidiary of North American Philips, 224 Duffy Ave., Hicksville, N.Y. 11802. (516) 433-8800. \$900.

Sensitivity of 2 mV/cm across the full 10-MHz bw, plus true dualbeam operation are the major features of the PM3232, a new general purpose scope by N. V. Philips of Holland. The PM3232 also offers universal triggering facilities including automatic level, dc coupling and automatic TV line/frame selection. The CRT has an 8×10 cm screen and light output derived from the post-deflection acceleration system, so that even low-dutycycle, fast-sweep signals are displayed clearly.

CIRCLE NO. 275

Yuasa introduces powerful, rechargeable baby batteries.

Power-packed nickel-cadmium batteries from Yuasa. Made to last longer than most similar cells. And re-charge faster, too.

Yuasa is Japan's leading battery manufacturer. In 50 years of activity, Yuasa has built a reputation for advanced techniques and innovation in storage battery manufacture.

CIRCLE NO. 273

The very same expertise went to work to make Yuasa's new baby batteries.



INFORMATION RETRIEVAL NUMBER 70

INSTRUMENTATION

80-MHz, 5-digit counter is priced at \$325

80.697

Ballantine Laboratories Inc., P.O. Box 97, Boonton, N.J. 07005. (201) 335-0900. \$325; stock.

The first in a special line of products to be marketed by Ballantine Laboratories, Inc. through its newly-established Distributor Division is an 80-MHz frequency counter. Called the Model 5725A, the direct-reading five-digit (kHz and MHz) instrument offers input sensitivity of 75-mV rms to 40 MHz and 120-mV to over 80 MHz. In addition, the unit features totalizing; 1-Hz resolution for signals in the megahertz ranges; a crystal-controlled 1-MHz reference source with an aging rate of less than 2 ppm per month; and selfcheck by use of the clock output. The instrument can also be used to measure the ratio of two frequencies.

CIRCLE NO. 276

Probability analyzer samples at 2 MHz

Signal Analysis Operation, TID Honeywell Inc., 595 Old Willets Path, Hauppauge, N.Y. 11787. (516) 234-5700. \$6500; 30 days.

A new 100-point, real-time digital correlation and probability analyzer is available from the new Signal Analysis Operation (formerly SAICOR), of Honeywell's Test Instruments Div. Known as Model SAI-42A, the all-digital unit operates in three modes-auto and cross correlation, probability density and distribution and signal enhancement. Features included as standard equipment are-minimum Δt of 0.5 µs or 2 MHz sampling rate, 1500 points of precomputation delay, selectable in blocks of 50, and 50 µs real-time processing rate.

CIRCLE NO. 277


Our solid-state relays take tough load switching problems off your hands.

Wherever you have to switch tough, high-power AC loads (like motors, solenoids, resistance heaters, lamps or transformers) turn to Crydom's proven solid-state relays and solve lots of problems. Their rugged all-solid-state design assures long term reliability, even under high surge conditions, and gives you complete silent operation. Overall costs are less too, because you save on both down-time and maintenance.


Their photo-isolated design and zero-voltage turn-on provide complete signal-to-load de-coupling and eliminate RFI. They operate from either AC signals, or directly from low-level DC logic signals. All this, plus the broadest range of ratings in the industry — now from 2.5 through 40 Amps, and for 120 or 240 VAC line operation. Send for the details.

UL APPROVED

All solid-state. No contacts or reeds



Status display module shows 6 messages



Dialight Corp., 60 Stewart Ave., Brooklyn, N.Y. 11237. (212) 497-7600. Six LEDs: \$6.81 ea. (1000s); Four LEDs: \$5.11 ea. (1000s); stock.

Dialight's new series 556 are multilegend LED status indicators. These units can be snap-in bezelmounted individually or side-byside. The status indicator is offered with four or six LEDs and with adjustable light-cell barriers. A maximum of six individually illuminated messages are possible. The housing to the display can be quickly disassembled to provide convenient access to the legend and the light barriers. Terminations for the indicator are 0.025-in. square pins that interface directly with DIP IC sockets and can be wire-wrapped or hand wired. Internal resistors limit current to 15 mA per lamp at 5 V. Both the base assembly and the legend cap are available in a range of colors. The LEDs operate with standard IC power supply levels.

CIRCLE NO. 278

Low-drift op amps have 100-MHz bw's

Intronics, 57 Chapel St., Newton, Mass. 02158. (617) 332-7350. A521: \$59; A522: \$69; stock.

Two new op amps, Models A521 and A522, offer low drift of input offset voltage. The A521 provides 5 μ V/°C and the A522 offers 1 μ V/°C. Both models achieve an open-loop bw of 100 MHz. Settling time, in unity-gain inverting mode, is 1 μ s to 0.01%, and 200 ns to 0.1% for a 20-V step input. Case sizes are 1.8 \times 1.2 \times 0.6-in. for the A521, and 1.8 \times 1.2 \times 0.4-in. for the A522. Models A521/M and A522/M are available for operation from -55 to +125 C.

CIRCLE NO. 279

CIRCLE NO. 280

Power-line filter has 45-dB insertion loss

Corcom, Inc., 2857 N. Halsted St., Chicago, Ill. 60657. (312) 327-6566. \$4.65 to \$12.10; stock.

R series rfi power-line filters are suited for low-impedance loads where rugged rfi environments are present. At frequencies as low as 150 kHz, they have an insertion loss as high as 45 dB. They are ideal replacements for Pi-type filters, at a fraction of the size and at lower cost. The R series is available in four case/termination styles and in current ratings from 1 to 20 A. They are designed for operation from 115 to 250 V ac. 50-60 Hz, have a 0.5-mA maximum leakage current each line to ground, a 10,000 pF capacitance line to ground and will withstand a 2100 V dc high-pot test.

4-quadrant multiplier has 30-MHz bandwidth

Optical Electronics Inc., P.O. Box 11140, Tucson, Ariz. 85706. (602) 624-8358. \$46; stock.

Model 5050 is a four-quadrant analog multiplier having both a small-signal and large-signal bandwidth of 30 MHz minimum. The $1.8 \times 1.2 \times 0.6$ -in. module features a settling time of 60 ns maximum to 0.1%, standard signal levels of ± 10 V fs, temperature range of -55 C to ± 100 C and dissipation of 540 mW maximum. CIRCLE NO. 281


Modular power supplies mount on PC board

Burr-Brown Research Corp., International Airport, Industrial Park, Tucson, Ariz. 85706. (602) 294-1431. Start at \$23 (1-9); one week ARO.

Burr-Brown is introducing a new family of low-cost power supplies aimed at OEM instrumentation markets. These epoxy-encapsulated modular power supplies are designed to be soldered onto the user's PC board along with the ICs and modules for which they provide dc power. They offer such features as current-limited outputs. output overvoltage protection, dual regulation and identical pin configuration. Dual supplies for op amps and functional modules are available at ± 12 V dc, ± 15 V dc, ± 18 V dc and ± 26 V dc with current ratings available in discrete steps from ± 25 to ± 200 mA. 5-V logic power supplies are available from 250 mA to 1.0 A.

CIRCLE NO. 282





INFORMATION RETRIEVAL NUMBER 74


ANALOGU: IF YUR, TRANSDUCERS ARE DADED DOWN BY LOW Z INPUT AMPLIFIERS, STOP DREAMING AND TRY AN A-126 OR, A-127 J-FET INPUT AMPLIFIER. ZIN IS GREATER. THAN 10 ¹³Z INPUT BIAS CURRENT GUARANTEED 100 FA (O.1PA MAX.) AS LOW AS 25 JU/OC DRIFT IN A SMALL, LOW COST, PLVG-IN PACKAGE.





MODULES & SUBASSEMBLIES

7-segment displays are clustered



Hewlett-Packard, 1501 Page Mill Rd., Palo Alto, Calif. 94304. (415) 493-1501. 3 digits: \$12.75; 4 digits: \$17; 5 digits: \$21.25; stock.

A series of small, end-stackable solid-state displays is available in three, four and five-digit clusters. Model 5082-7400 series are sevensegment monolithic displays, 0.11in. high. Built-in magnification increases apparent luminous intensity, thus reducing power requirements. Packages are standard 12 or 14-pin DIPs designed to be plugged into sockets or soldered into PC boards. The display can be tilt mounted up to 20° from the PC board. These displays are designed for strobed operation and are IC compatible. Decimal point is standard right-hand, or central.

CIRCLE NO. 283

Ribbon indicator is readable to 100 feet

Westinghouse Electric Corp., Westinghouse Building, Gateway Center, Pittsburgh, Pa. 15222. (412) 255-3800. \$160.

The SERVOCHROME Ribbon Indicator is a servo-powered indicator display that is highly readable, from close up or at a distance of up to 100 feet. The vivid red and white ribbon gives precise readings for temperature, pressure. flow-or any other variable operating on transmitted dc signals. A selection of 10 colored frames is available for coded identification of the indicated variable. The fourinch scale is flat and close to the ribbon to eliminate parallax and expose the total scale length for easy reading. Scales snap in and out from the front of the unit.

CIRCLE NO. 284

INFORMATION RETRIEVAL NUMBER 76

Another in the Airpax full line of "active" and "passive" magnetic pickups.

110

MODULES & SUBASSEMBLIES

3-D display modules produce stereo images

Optical Electronics Inc., P.O. Box 11140, Tucson, Ariz. 85706. (602) 624-8358. Basic System: \$297; Full System: \$4332; stock.

OEI has added new units to its line of 3-D display modules. The new modules produce stereo images (righthanded and lefthanded views) on a CRT, generate a set of three orthogonal axes and allow alphanumerics to be superimposed on a graphic image. A modular system provides three deflections: a CRT beam movement vertically, another movement horizontally and a third, called longitudinal axis input, causes apparent movement toward and away from the observer. The image contains geometric perspective (the farther away an object is, the smaller it is) and aerial perspective (the farther away an object is, the dimmer it is).

CIRCLE NO. 285


Edge-reading meters provide 3/4-in. face



Airpax Electronics Controls Div., 6801 W. Sunrise Blvd., Fort Lauderdale, Fla. 33313. (305) 587-1100. \$80; 8 wks.

Series E-25 and E1-25 "parkermeters" are designed for applications that require a wider scale face for reading ease. Series E-25 edge-reading meters provide a meter face of $3/4 \times 2-1/2$ in. (The actual scale length is 1.80 in.) Meter case extends 4-in. behind the mounting surface. The housing and lens are molded of polycarbonate, self-extinguishing SE-1 Lexan. Total weight of meter is less than 2 ounces. This lightweight meter is also available as Series E1-25 with scale illumination provided by two subminiature lamps.

Op amp has fast settling, low drift



Intronics, 57 Chapel St., Newton, Mass. 02158. (617) 332-7350. \$46 (1-9); stock.

The Model FA531, a FET op amp, features fast settling (0.5 μ s in either inverting or noninverting modes), high common-mode rejection ratio (20,000:1) and lowinput voltage drift (15 μ V/°C). The Model FA531 also achieves a gain bandwidth product of 10 MHz and a slew rate of 60 V/ μ s. In addition, the short-circuit protected output stage can deliver ± 20 mA load current, with fast slew rates and a 1 MHz full-power frequency.

CIRCLE NO. 287

CIRCLE NO. 286



Analog Devices' A-D Conversion Handbook.



ANALOG

DEVICES

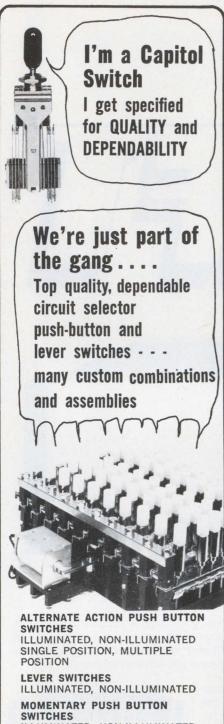
Everything you need to know to know everything about converters. \$3.95

It's all here in one big book. Over 400 pages of practical information that'll help you understand, specify, and apply A/D and D/A converter products. A complete explanation of how to use converters and other analog components to acquire and distribute data in a wide variety of instrumentation and control systems, automatic testing, communications and signal analysis, CRT displays, lots of other applications.

From the people who make more kinds of A/D and D/A converters than anyone else. Us. Just send us this coupon and a check for \$3.95, and we'll send you the handbook.

	py of the Analog-Digital C neck for 3.95 . \Box Please	
Name		
Company	Dept./MS	
Street		
City	State	Zip

INFORMATION RETRIEVAL NUMBER 78



SWITCHES ILLUMINATED, NON-ILLUMINATED SINGLE POSITION

INTERLOCKING PUSH BUTTON SWITCHES ILLUMINATED, NON-ILLUMINATED

INDICATOR LITES

SINGLE POSITION, MULTIPLE POSITION

Write for our 24 page catalogue Representatives in principal cities.



DATA PROCESSING

Desk-top calculator rivals minicomputer



Hewlett Packard, 1501 Page Mill Rd., Palo Alto, Calif. 94304. (416) 493-1501. \$8940 (with printer).

BASIC programming language directs the Model 9830 calculator. Instructions and programs are entered from the standard typewriter keyboard and shown on the 32character alphanumeric display. Numbers may be entered from the typewriter keyboard or from a set of duplicate numerical keys to the right of the keyboard. Editing keys permit the user to delete, modify or correct program lines or individual characters. The separate Model 9866A thermal printer operates at 250 lines/min. Other features include cassette memory for storage of programs and data, plug-in ROMs for memory expansion and a basic 4 k memory capacity. The calculator without printer sells for \$5975, the printer costs \$2975. A number of additional peripherals such as X-Y plotters are also available.

CIRCLE NO. 288


Computer-based lab system aids scientists

Digital Equipment Corp., 146 Main St., Maynard, Mass. 01754. (617) 897-5111. \$17,000.

Designated the DECgraphic-11 Laboratory System, this combination of medium scale minicomputer, a/d converter system and graphics display is designed for data collection and reduction, monitoring, data logging and industrial testing. The system has the ability to provide feedback of experimental data while the scientist plots his solutions graphically. Focal-GT, a conversational type language is used to direct the laboratory system.

CIRCLE NO. 289

Erasable pROM can be programmed in two min




Intel Corp., 3065 Bowers Ave., Santa Clara, Calif. 95051. (408) 246-7501. \$95 (100-piece).

Two minutes are all that are required to program Intel's Model 1702A 2048-bit erasable static MOS pROM. Programming in the field can be accomplished with Intel's Model 7600C tape-actuated programmer. Erasure is accomplished by shining ultraviolet light through a transparent quartz cap on the package. Access time of the Model 1702A is 1 μ sec. And repeated reprogramming and erasure will not impair its performance.

CIRCLE NO. 290

Multiplexer is designed for time sharing



Educational Data Systems, 435 Windward Lane, Newport Beach, Calif. 92660. (714) 642-9054. \$3500.

Model EDS-8 is an eight-channel multiplexer for use with any Novaline minicomputer. The data rate for each part is individually selectable under program control to any speed from 110 to 9600 baud. Thus, the unit can accommodate any combination of peripherals including CRT terminals, TTYs, electric typewriters and any other RS-232-C compatible devices. Software drivers are available to integrate the multiplexer with the company's time-sharing operating systems. Low software overhead is said to be obtained through hardware buffering of whole character strings to and from the direct memory access channel of the computer. The system is expandable to a total of 128 ports.

AEL'S engineering know-ho IN HV Microcircui heins va

"think small"

more efficient

Others can reduce printed cir- brid Microelectronic Circuits cuits to a hybrid state, but only (HMC®) providing all the things AEL can step in to make the suggestions you need for better from your present circuits. See for circuitry, economies and efficiency. Only AEL produces Hy-

you may not be aware are missing yourself by letting AEL work with you on your next project.



A MERICAN ELECTRONIC LABORATORIES, INC. P. O. Box 552, Lansdale, Pa. 19446 • (215) 822-2929 • TWX: 510-661-4976, Cable: AMERLAB **INFORMATION RETRIEVAL NUMBER 83**

DATA PROCESSING

Line printer claimed lowest cost in its class



Data Products Corp., 6219 De Soto Ave., Woodland Hills, Calif. 91364. (213) 887-8000.

At 300 lines/min. with 132column format, Model 2230 line printer is said to cost 50% less than line printers of similar size and throughput. The printer is a drum impact type and can print up to six carbons. The character set is modified ASCII, open gothic. A 64 character set standard; 86 and 96 character sets are optional. Standard fanfold paper is used. The format controls are top-ofform, single-line-advance and perforation-skip. Electronics for the standard unit include a full line buffer, TTL/DTL I/O circuitry and control logic with test print.

CIRCLE NO. 292

Modem operates at 4800 bit/s or multiplexes

American Data Systems, 8851 Mason Ave., Canoga Park, Calif. 91306. (213) 882-0020. \$2950.

Model 440/48 data modem is designed to operate over both conditioned or unconditioned voice grade telephone lines. A switching option permits operation at 2400 bit/s where line conditions preclude the 4800 bit/s transmission rate. If desired, two independent 2400 bit/s data channels can be multiplexed with a single unit. Test features include local data and line loopback plus remote data loopback for single-point system testing. OEM discounts are available; for example, the unit price for 500 card-only units is \$1450.



any of these securities. The offer is made only by the Prospectus.

January 10, 1973

420,000 Shares

General Automation, Inc.

Common Stock


Price \$47 per Share

Copies of the Prospectus may be obtained from such of the undersigned as may lawfully offer these securities in this State.

Reynolds Securities Inc. Bateman Eichler, Hill Richards Incorporated Blyth Eastman Dillon & Co. The First Boston Corporation Incorporated duPont Glore Forgan Goldman, Sachs & Co. Kidder, Peabody & Co. Incorporated Incorporated Loeb, Rhoades & Co. Paine, Webber, Jackson & Curtis Lehman Brothers Incorporated Incorporated Smith, Barney & Co. White, Weld & Co. E. F. Hutton & Company Inc. Incorporated Incorporated

DATA PROCESSING

Test panel simplifies data network testing




Vadic Corp., 505 E. Middlefield Rd., Mountain View, Calif. 94040. (415) 965-1620. \$500; 60 days.

Designed to simplify fault diagnosis on leased or dial-up data networks, the Model VA 232 test panel can be patched into any channel of a data communications system using RS 232 interfaces. Line signal and noise levels measurements from 5 to -55 dBm are provided by the built-in panel meter. LEDs provide visual activity displays. Panel switches provide a convenient means to exercise the various modem conditions. Auxiliary interface monitors such as oscilloscopes and recorders can be connected to allow more detailed analyses.

CIRCLE NO. 294

Adaptor joins computer with ASCII peripherals



Bendix Industrial Controls Div., 12843 Greenfield Rd., Detroit, Mich. 48227. (313) 272-3710. \$5700.


Designated the Bendix Communications Adaptor, the unit provides interfacing of ASCII peripherals to IBM 1800 and 1130 computers via the I/O channel. The unit supports ASCII rates from 110 to 4800 baud allowing the user to connect television monitors, medium speed line printers and teleprinters. Conversion and control electronics are supplied for driving up to eight data channels. The unit operates in conjunction with MPX or TSX software systems.

CIRCLE NO. 295

INFORMATION RETRIEVAL NUMBER 86

COMPONENTS


Relay's 15 A contacts withstands 350 A surges



Deutsch Relays, Inc., 65 Daly Rd., E. Northport, N.Y. 11731. (516) 864-6000. Series E415: \$25.97, Series E215: \$18.47 (500 up).

Contacts on most relays that are used in series with circuit breakers often weld together when surges of unusually high currents pass through them. The contacts of the E415 and E215 Series relays are rated at 15 A and can withstand a surge current of 350 A, even if repeated several times, when operated with a series circuit breaker. The contacts will not weld closed. Special alloy contacts and a new design account for this unusual capability.

Motor control features no-slow-speed cogging



Contronics, Inc., 2629 Johnstown Rd., Columbus, Ohio 43219. (614) 471-6466. \$21 (1000 up).

Model 4001 is a new solid-state motor control for use with fractional-horsepower electric motors to 1/8 hp. The control is available in both ac and dc models. Contronics claims to have eliminated slowspeed cogging. It measures $3 \cdot 3/8 \times 3 \cdot 3/4 \times 1 \cdot 1/4$ in. and weighs 7 oz. The control is compatible with either shunt-wound or permanentmagnet motors. Models for dc operate on 105 or 210 V for both the armature and field. Models for ac operate on 115 or 230 V at 50 or 60 Hz.

CIRCLE NO. 297

Gear-motor line offered in wide range of types



Bodine Electric Co., 2500 W. Bradley Pl., Chicago, Ill. 60618. (312) 664-8355. (Min. 100 lot).

Bodine's N-1S fractional-horsepower, in-line shaft gear motors have output speeds from approximately 20 to over 180 rpm with standard design torques to 20 lb-in. Many types, such as single-phase, synchronous and nonsynchronous units, for 115 and 230 V ac at 50/60 Hz and shunt-wound dc units for 115 V, are standard. Frame lengths start at 4.58 in. The motors are mounted on a 3.75-in. bolt circle at the face of the motor.

CIRCLE NO. 298

CIRCLE NO. 296

THE MINIATURE PC ROTARY SWITCH. Very big in communications circuits.


The screwdriver operated PC mount rotary is 0.6 inches in length. It's half that in diameter. (A shaft-actuated bushing-mounted version also available.)

Both provide a 36° angle of throw with one or two pole circuitry. Rated make or break 200 milliamps at 115 VAC resistive load for 5,000 cycles. (Or 50 milliamps at 25,000 cycles.)

For more information on all Grayhill products, write today for our newest Engineering Catalog. Grayhill, Inc., 565 Hillgrove Avenue, La Grange, Illinois 60525. (312) 354-1040.

Grayhill





international electronic components exhibition

PARIS

Porte de Versailles April 2 to 7 inclusive, 1973 Open daily from 9 a.m. to 7 p.m.

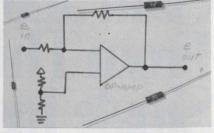
The world's most important event in electronics

Organized by : S.D.S.A. 14, rue de Presles 75740 Paris, France

~~~~~~~~~~~~~~~~~~~~~~~~~~~~~~~~~~~~~~~	Please send me information entrance card for the Electro Yes, I am interested in	onic Components Exhibition	
	Name	Title	
	Company	Phone	PUBLI-SERVICE
	Address		
	CityS	tateZip	PUB
B	Please return this coupon to 1350 Avenue ot the America		

#### COMPONENTS

## Film resistors claim wirewound precision



IRC Fixed Resistors, Operation of TRW Electronic Components, P.O. Box 887, Burlington, Iowa 52601. (319) 754-8491. 4-6 wks.

MAR resistors are claimed to have the reactance characteristics of thin-film devices and temperature coefficients, long-term stability and tolerances comparable to precision wirewound units. Yet these film resistors are smaller and cheaper than precision wirewounds. The units are encapsulated in solid epoxy.


CIRCLE NO. 299

#### Low-cost inertia switch beats resonance problem



Inertia Switch, Inc., 311 W. 43rd St., New York, N.Y. 10036. (212) 586-5880. \$1.80 (OEM qty).

Though originally developed for use on aircraft emergency locator transmitters, the Model 6UO-600 impact switch is low enough in cost for general applications. Its patented magnetic-restraint system is claimed to provide an accurate switching point and to eliminate the usual resonant-frequency problems inherent in conventional spring-mass systems. The unit has unidirectional sensitivity in the range of 1 to 25 g. The operating temperature range is -65 to +165F. The switch output is a spst, NO momentary contact.



## **NOW!** A REAR-PROJECTION DISPLAY FOR UNDER \$6

IEE introduces the Series 1100 Readout, the first Rear-Projection display under \$6. Series 1100 costs far less than equivalent Rear-Projection models, yet packs all the similar features. We're talking of a .6" character displaying bright, crisp messages, numerals, symbols or colors, easily read from 20 feet. The

total plug-in package (12 positions per readout) offers quick front panel removal for lamp and film servicing. Series 1100 accepts 5, 14 or 28 volt lamps compatible with DTL/TTL input



with a light output of 100 ft-L. Equally inexpensive is the mating Driver Decoder, the long life Series 7800.

The Series 1100, low cost . . . high reliability . . . from the world leader in Rear-Projection displays. Give us a call. Industrial Electronic Engineers, Inc., 7740 Lemona Ave., Van Nuys, Ca. 91405,

Telephone: (213) 787-0311. TWX 910-495-1707. Our European Office: 6707 Schifferstadt, Eichendorff-Allee 19, Germany, Phone: 06235-662.

#### *In quantities of 1000

#### The DPS 1000 Miniature Encapsulated Modular Line to D.C.Output POWER SUPPLY for DIGITAL PANEL METERS Low Cost DPM's require reliable and Low Cost Power Supplies. SCI's DPS 1000 Module meets the necessary requirements and costs only s 95 (1-9) SPECIFICATIONS Ulated Power Supp INPUT VOLTAGE 105-125 VAC @ 50-440 Hz **OUTPUT VOLTAGE** (±1%) 5 VDC **OUTPUT CURRENT** 1000 mA **REGULATION 0.5% OPERATING TEMP.** -25°C to +71°C SHORT CIRCUIT PROTECTION


Eight other models are available, including multiple outputs, to meet your DPM/OP AMP power requirements.



SEMICONDUCTOR CIRCUITS, INC. 306 RIVER STREET HAVERHILL, MASSACHUSETTS 01830 (617) 373-9104

#### COMPONENTS

#### DIP networks can hold up to 23 components



Corning Glass Works, Electronic Products Div., Corning, N.Y. 14830. (607) 962-4444. Stock.

Fourteen or 16-pin CORDIP resistor networks for pull-up or inout functions combine up to 15 resistors in a DIP. Standard resistance values range from 50  $\Omega$  to 22  $k\Omega$ , with tolerances of  $\pm 2\%$  and temperature coefficients of 100 ppm/°C. Custom CORDIP networks can be made with combinations of resistors, capacitors, and diodes totaling a maximum of 23 components.

CIRCLE NO. 301

#### Blower unit leads a double life



McLean Engineering Laboratories, P.O. Box 127, Princeton Junction, N.J. 08550. (609) 799-0100.


Need a blower that can heat or cool an electronic enclosure? When the temperature is above a set point, an internal damper automatically adjusts the unit for cooling. At the set point, neither heating nor cooling is provided. The enclosed air is recirculated. When heating is required, supplementary heaters maintain the set temperature. Pilot lights indicate which activity is taking place.

#### **Copper** laminate has positive photo resist

Vector Electronic Co., Inc., 12460 Gladstone Ave., Sylmar, Calif. 91342. (213) 365-9661. \$0.50 to \$2.50/board; stock.

A copper laminate comes with a factory-applied positive photo resist which allows engineers to use positive art work-eliminating costly negatives and time consuming process steps. The R Series uses flame-retardant, copper-clad phenolic and epoxy-glass material, which comes either plain or predrilled for DIP packages. The advantage of the direct positive resist coating is that the user can use positive art work, eliminating the art work reversing step normally used with negative techniques. Since most pre-printed circuit drafting aids are available in positive form these may be used directly on the master for reproduction on the circuit board. Resist development is accomplished using positive resist developer.


#### IC test sockets used for burn-in applications



Jermyn, 712 Montgomery St., San Francisco, Calif. 94111. (415) 362-7431. \$2.45 (1-24); stock.

A range of DIP sockets designed for test, burn-in and breadboarding applications includes 14, 16, 24, 28, 36 and 40 contact sockets. The bodies are molded of glassfilled polysulfone and are suitable for continuous operations up to 150 C. The contacts are gold-plated beryllium copper to provide contact resistances of less than 10  $M\Omega$  and are arranged so that the IC lead tapers between rows are maintained during test.

#### Jack panel assemblies come in 50 styles



ADC Products, Inc., 4900 W. 78th St., Minneapolis, Minn. 55435. (612) 929-7881.

Up to 50 different jack panel assemblies can be selected from 14 basic long-frame panel configurations which have different panel widths, type of jacks and various kinds of designation strips. The panels are molded of black phenolic plastic and then reinforced with steel to be exceptionally strong and rigid. Panels are available with single, double or triple rows both for 19-inch and 23-inch rack mounting. Units are supplied with jacks configured for two-wire, four-wire or six-wire applications.

CIRCLE NO. 305

CIRCLE NO. 306



### **Power module for Nixie* displays**

\$35.00

This rugged module, designed specifically for use with high voltage display devices, provides a nominal output of 185 VDC at 25 ma . . . drives up to seven Nixies. Only 3.5" x 2.3" x 1". May be mounted directly on a p-c board. Order Model NX-25. Price: \$35.00. Shipment: Three days.



Acopian Corp., Easton, Pa. 18042 Telephone (215) 258-5441

*Registered trademark, Burroughs Corporation

**INFORMATION RETRIEVAL NUMBER 98** ELECTRONIC DESIGN 4, February 15, 1973




in Computers and Peripheral Equipment, Industrial or Medical Instrumentation, Communications, and Controls. Silicon Photo-Detecting Diodes
 Silicon Blue Cells • Silicon Readout Cells • NPN-Type Silicon Photo Transistors • Photo-Coupling Diodes-GaAs Electro-Luminescent 
• Full Range of LED's including GaAs Infrared, GaAsP Visible & GaAs Negative Resistance Types

Write or call. Technical Literature available. MARKETED EXCLUSIVELY IN THE U.S.A. BY SHIGOTO... one of the world's largest Manufacturing Importers.

**INFORMATION RETRIEVAL NUMBER 97** 

### Reduce Car Maintenance Increase Engine Performance.

Put a Mark Ten Capacitive Discharge Ignition (CDI) System On Your Car.



Even Detroit finally recognizes that electronic ignition systems dramatically increase engine performance. Chrysler is now putting them on their new models. The Mark Ten CDI, the original electronic ignition system, has been giving increased performance with lower maintenance to hundreds of thousands of satisfied customers for over eight years. Install a Mark Ten CDI on your car, boat or truck and eliminate 3 out of 4 tune-ups. Increase gasoline mileage up tp 20%. Enjoy improved engine performance. Or put a Mark Ten B on your car. It was especially designed for engines with smog control devices. By reducing combustion contaminants, the Mark Ten B restores power losses caused by these devices. Equipped with a convenient switch for instant return to standard ignition, the Mark Ten B is applicable to ANY 12 volt negative ground engine. Both systems install in 10 minutes with no rewiring. Order a Mark Ten or Mark Ten B CDI today. Mark Ten (Assembled) \$44.95 ppd. Mark Ten (DeltaKit) \$2 (Kit available in 12 volt only positive or negative ground. \$29.95 ppd.

Mark Ten B \$59.95 ppd. (12 volt negative ground only) Superior Products at Sensible Prices Mfg. in U.S.A.



#### PACKAGING & MATERIALS

Cooling-air amplifier measures 1-3/4-in. high



Astro Dynamics, Inc., Second Ave., Northwest Industrial Park, Burlington, Mass. 01803. (617) 935-4944.

A cabinet cooling air amplifier features a 1-3/4-inch profile and one to six fan configuration for operation in ambient temperatures between 0 F and 110 F. The Thermiac Aire-Amplifier Series 5000 come in two basic models. The Model 5103 is  $19 \times 9 \times 1$ -3/4inches and offers 300 cfm while Model 5106 offers 600 cfm and is  $19 \times 16 \times 1$ -3/4 inches. Eight types are available with from one to six fans.

CIRCLE NO. 320

# Film adhesive seals IC package lids

Ablestik Laboratories, 833 W. 182nd St., Gardena, Calif. 90248. (213) 321-6252.

Ablefilm 535, a glass-supported film adhesive, is designed specifically for lid sealing of microelectronic packages. Furnished as preforms sized to fit the package configuration, Ablefilm 535 adheres to a variety of surfaces including gold aluminum, alumina and epoxy. Typical shear strength to gold surfaces is 4700 psi. The adhesive is recommended for sealing alumina, gold or epoxy packages, or any combination. Unlike previous lid sealing preforms, Ablefilm 535 does not require refrigerated storage. Anticipated storage life at room temperature is six months. Ablefilm 535 preforms are cured at 250 F. Recommended cure time is two hours.

CIRCLE NO. 321

# DIP socket measures only $0.4 \times 0.7 \times 0.2$ in.

Robinson-Nugent, Inc., 800 E. Eighth St., New Albany, Ind. 47150. (812) 945-0211.

A low-profile Skinny DIP production mounting socket has dimensions measuring only 0.4-inch wide by either 0.7 or 0.8 inch in length by 0.2-inch over-all height, and provides a 15-mil standoff for cleaning after soldering. The one piece glass-nylon body is fitted with gold-plated beryllium-copper, closed-entry contacts.

CIRCLE NO. 322

# Electrically conductive elastomers use pure AG

*Technical Wire Products, Inc., 129 Dermody St., Cranford, N.J. 07016.* (201) 272-5500; stock.

Three electrically conductive elastomers, called Consil, Consil-F and Consil-G contain only pure silver to provide high electrical conductivity. Consil is a fine network structure of continuously-contacting pure silver particles with all openings in the silver lattice filled with resilient silicone rubber. Consil-F and Consil-G are homogeneous elastomers containing pure silver-coated inert particles uniformly dispersed. Consil-F is fluorosilicone, Consil-G is silicone.

CIRCLE NO. 323

#### LED encapsulants maintain optical clarity

Hysol Div., Dexter Corp., 211 Franklin St., Olean, N.Y. 14760. (716) 372-6300.


A line of clear, light-stable liquid epoxy compounds for encapsulating LEDs includes C74 and C75 encapsulants and maintains optical clarity at continuous exposure to 125 C. Handling properties range from low viscosity compounds for straight casting applications to higher viscosities for casting and the self-crowning approach to lens forming. The products are also formulated in various hardnesses. Semiflexible materials are chosen for larger devices such as digital displays or where thermal shock requirements are more severe.

CIRCLE NO. 324

INFORMATION RETRIEVAL NUMBER 101

#### **MICROWAVES & LASERS**

## Hybrid power splitter handles 10-W




Spectrum Microwave Corp., 328 Maple Ave., Horsham, Pa. 19044. (215) 672-9191. \$275 (small qty.); stock to 4 wks.

The Model SMC-1500-3SP power splitter—a stripline 3-dB hybrid device that can also be used as a power combiner—comes complete with a load termination for 10 W CW power. Specs include center frequency of 1.5 GHz, bandwidth of 100 MHz min, coupling of 3 dB  $\pm 0.5$  dB, VSWR of 1.25:1 max, insertion loss of 0.2 dB max and isolation of 18 dB min.

CIRCLE NO. 325

# Gunn source provides 2 W at X-band



Litton Industries Electron Tube Div., 960 Industrial Rd., San Carlos, Calif. 94070. (415) 591-8411.

A solid-state source using Gunn diodes, termed the LS-1431, provides 2 W CW power output at 10.7 to 11.5 GHz and is mechanically tunable with a single knob across more than 850 MHz at X-band. Frequency modulation and AFC are provided by a varactor that is linear for at least 30 MHz. Over a  $\pm 10$  MHz peak deviation, the incidental AM has been measured at less than 0.1 dB and the linearity is better than 1%.

#### Op amp boosts accuracy of series

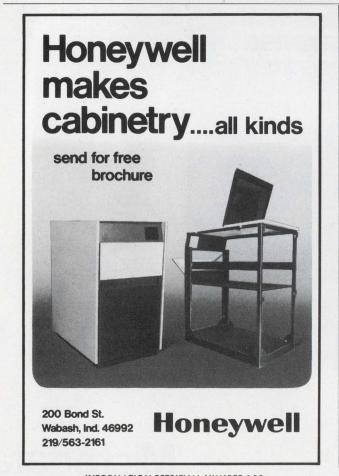


Analog Devices, Route 1 Industrial Park, Norwood, Mass. 02062. (617) 329-4700. \$6 (1-24).

A high accuracy version of the company's popular 101A op amp series provides a new high in overall accuracy, according to the company. Designated the AD301AL, the op amp offers guaranteed offset voltage below 0.5 mV, offset voltage drift less than 5.0  $\mu$ V/°C, bias and offset currents below 30 mA and 5 mA, respectively, and common mode rejection above 90 dB.

CIRCLE NO. 326

CIRCLE NO. 327



#### A CAMBION® Double "QQ" Product Line

When your design calls for handles, standoffs, solder terminals, spacers, insulated terminals, battery holders, and basic hardware, it's nice to know there's a source that believes in quality – CAMBION. And it's also nice to know that you can get CAMBION quality **in quantity.** That's the CAMBION Double "Q" approach.

CAMBION puts the extra finish on handles, precise plating on significant surfaces of terminals, and long-life in plugs and jacks for almost infinite cycling. The quality stands up as the quantity goes on. All CAMBION hardware items are available "off-the-shelf."

Try the CAMBION Double "Q" approach. Tell us of your needs and we'll supply a jumbo catalog, No. 747, full of answers. Cambridge Thermionic Corporation, 445 Concord Avenue, Cambridge, Mass. 02138. In Los Angeles, 8703 La Tijera Blvd.

# There's plenty more where these come from.



INFORMATION RETRIEVAL NUMBER 104 ELECTRONIC DESIGN 4. February 15, 1973



INFORMATION RETRIEVAL NUMBER 108

INFORMATION RETRIEVAL NUMBER 109 ELECTRONIC DESIGN 4, February 15, 1973

### A complete line of CUSTOMIZED ROTARY CERAMIC SWITCHES ... For RF and POWER APPLICATIONS

RSC switches are available in a variety of switching models. RSC high precision, quality built units are designed for applications requiring long life maintenance-free service. Types include shorting and non-shorting, single and multi-deck, up to 18 pole positions. Features include, 10 to 100 amp current carrying capacity, 20° to 90° detents, 2000 to 24000 volts flashover and corrosion-proof construction.






The MF Model 5406 oscillator module is designed for direct insertion into DIP sockets, or can be soldered into PC boards if desired. Only 0.3" in height when seated, it offers the advantage of allowing standard 0.5" board spacing. Any frequency from 4 MHz to 45 MHz may be specified with a stability of  $\pm$  50 ppm or  $\pm$  25 ppm from 0° to 65° C. Temperature range from  $-55^{\circ}$  to  $+125^{\circ}$  C is also available. Input voltage is 5v and the TTL output sinks 16 ma up to 10 MHz, and 20 ma above 10 MHz (10 TTL loads). Typical price, in quantities of 1 through 4 is \$35.00. Delivery is within four weeks, and many frequencies are available for immediate shipment. For information regarding these and other MF crystal oscillators, contact:

118 East 25th Street, New York, NY 10010 • (212) 674-5360

#### MICROWAVES & LASERS

# Type N terminations handle 10 W




Solitron Devices, Inc., Microwave Connector Div., Cove Rd., Port Salerno, Fla. 33492. (305) 287-5000. \$23 (250); 6-8 wks.

A Type N termination connector for high-power applications, the 5090-0001, has a 10 W capacity at 25 C and meets or exceeds MIL-C-39012. The nominal impedance is 50  $\Omega$  with typical VSWRs of 1.15 max, from dc to 5.5 GHz, and 1.25 max, from 5.5 GHz to 10 GHz.

CIRCLE NO. 331

## Electron-beam system improves EB welders



Electron Research, Inc., 17282 Eastman St., Santa Ana, Calif. 92705. (714) 546-7341.

A lightweight miniature electron-beam gun system, complete with electronics and power supply, expands the usefulness of present EB welders. The system is rated at 7.5 kW. When installed in an existing chamber having a fixed gun, the new system permits welding in all positions, and can double the linear weld capability, according to the company. Moving gun EB welders similarly can be improved by retrofitting them with the new system.

CIRCLE NO. 332

MODEL 65

MODEL 78

MODEL

80

### BALANCED MIXERS

### NOW OFF THE SHELF ! PIN FOR PIN EQUIVALENTS FOR MOST POPULAR MODELS

# higher performance faster delivery lower cost

call now for replacement assistance or circle reader service number for short form catalog



### equivalents

M6D M6E M6A M6K	769E 775
M 6 F	
	1301
COMPLETE SIGNAL PR Compo	OCESSING
	MIT
BOX 9 BOZEMAN · I telephone (406 twx (910) 9	MONTANA () 587-0636

INFORMATION RETRIEVAL NUMBER 116

application notes

#### Semi fuse handbook

The "Semiconductor Fuse Applications Handbook" aids circuit designers in the use of semiconductor fuses. It contains over 100 pages, with numerous graphs, ratings, tables and circuit diagrams. The handbook is divided into four chapters: fast-acting fuses, fuse characteristics, coordinating fuses with semiconductors and applications. An appendix contains definitions and examples of fuse protection for both external and internal faults. International Rectifier Corp., Semiconductor Div., El Segundo, Calif. 90245.

#### Sequential control systems

"Designing Sequential Control Systems Using Tenor Stepping Drum Programmers" d e s c r i b e s three basic steps involved in designing control systems for sequential operations—listing each operation to be performed, preparing the program chart and preparing the ladder diagram. Applications, schematics and diagrams are included. Tenor Co., New Berlin, Wis.

CIRCLE NO. 335

#### Precious metal recycling

"In-Plant Sampling Procedures for Profitable Precious Metal Recycling," follows step-by-step procedures in estimating precious metal scrap at the customer's facilities. The brochure explains fully the procedures to be followed in the analysis of gold in gold-plating solutions and in (ion-exchange) PM-79 resin. Resin sampling procedures are also described. The Sel-Rex Co., Precious Metal Recovery Div., Nutley, N.J.

CIRCLE NO. 336

#### **Diodes in hybrid ICs**

Various diode package styles for integrated circuits are described in an eight-page application note. The booklet details advantages and disadvantages of using chips, beamlead devices, ministrip, leadless inverted devices, E-series and microstrip post configurations. Hewlett-Packard Co., Palo Alto, Calif.

CIRCLE NO. 337

#### Analyzing cure behavior


Practical ways of using differential scanning calorimetry (DSC) to help analyze curing behavior problems in electronic parts molded of diallyl phthalate-type materials are described in an illustrated report. The pocket-sized report discusses the use of DSC as a tool to determine the degree of cure of both compounds and molded parts. DSC can measure a compound's exothermic values under static conditions and also the amount of heat still available in partially cured parts. Typical molding applications are cited and illustrated. FMC Corp., Organic Chemicals Div., New York, N.Y.

CIRCLE NO. 338

#### Phase measurements

An application-oriented monograph explains the importance of proper signal conditioning to accurate phase measurements in dynamic studies of mechanical and electrical phenomena. Applications of the technique include structural behavior and integrity studies, modal studies, torque measurements and noise and vibration analvsis of rotating machinery. Included is an explanation of the theory behind the "zero i-f" tracking filter and operating characteristics. Spectral Dynamics Corp., San Diego, Calif.

#### NEW LITERATURE



#### **Digital microvoltmeter**

Digital microvoltmeters are described in a bulletin. The bulletin outlines the design philosophies and a section is devoted to Auto-Zero and dual slope true integration. Doric Scientific Corp., San Diego, Calif.

CIRCLE NO. 342

#### Instrument buyers guide

The Metermaster Line Guide contains cross-indexed listings of leading manufacturers of panel meters, test equipment, digital panel meters, recorders, frequency meters, meggers, ammeters, timers, counters, shunts and many others by make. Availability of meter and test equipment modification, repair and calibration is also listed. Metermaster Div., Kierulff Electronics, Inc., Los Angeles, Calif.

CIRCLE NO. 343

#### **Disc drive**

An eight-page brochure provides a description of D-3000 series disc memory drives available in single or dual disc versions, on both top and front loading configurations, 2315 or 5440 cartridges. Contained in the brochure are interface descriptions and specific input/output lines in addition to configuration features and detailed specifications. Pertec Corp., Chatsworth, Calif.

CIRCLE NO. 344

#### **Portable potentiometers**

A line of portable potentiometers, including the Versapot which takes the place of five different measuring instruments, is illustrated and described in an eightpage, two-color bulletin. The bulletin lists applications, ranges and gives specifications for each model, and illustrates and describes a number of accessories. James G. Biddle Co., Plymouth Meeting, Pa. **CIRCLE NO. 345** 

#### **Polyester resins**

"Celanex: The Balance of Power" describes "electrical/electronic applications of thermoplastic polyester resins. The six-page, fourcolor pamphlet contains electrical, mechanical and thermal data on five of the company's formulations, including glass-reinforced, unreinforced and self-extinguishing grades. Color photos of several electrical applications are included, as well as information on solvent resistance and economics. Celanese Plastics, Newark, N.J.

CIRCLE NO. 346

#### Microelectronic packages

Microelectronic packages are described in a 20-page catalog. Dimensional drawings and materials specifications for over 85 standard packages in flat pack and DIP configurations are included. Minimum die attach areas, lid and preform part number are cross-indexed with data on number of leads and package size. Metal, glass, alumina and Berlox base types are included. National Beryllia Corp., Haskell, N.J.

CIRCLE NO. 347

#### **Keyboard switches**

"Switches and Keyboards" covers precision snap-action switches, electronic data-entry keyboards, thumbwheel and leverwheel switches and matrix selector switches. Specifications, ordering information and drawings are included in the 72-page catalog. Cherry Electrical Products Corp., Waukegan, Ill.

CIRCLE NO. 348

#### Semiconductor heat sinks

Distributor Products Catalog No. 103 describes semiconductor heat sinks and thermal products. The 52-page catalog includes an index and technical descriptions. Thermal retainers for mounting devices on coolers or chassis are described as are insulating wafers, mounting hardware, standard extrusion shapes and liquid-cooled plates. Wakefield Engineering, Inc., Wakefield. Mass.

CIRCLE NO. 349

#### **Card** guides

A 12-page catalog describes a line for packaging PC boards. Included are metal and plastic Unitrack card guides, Versa-Cage card racks, Versamount brackets and Pak-Rak storage or shipping containers. Dimensional data, prices and test results are given. Unitrack Div. of Calabro Plastics, Inc., Upper Darby, Pa.

CIRCLE NO. 350

#### Semiconductors


A 44-page condensed catalog lists detailed specifications on more than 6000 semiconductor devices. Included in the catalog are temperature compensated reference diodes, zener diodes, high-speed, high-power switching transistors and silicon transient voltage suppressors. The catalog also has complete JEDEC cross-reference listings for zener diodes. General Semiconductor Industries, Inc., Tempe, Ariz,

CIRCLE NO. 351

#### Data modems

Features, benefits and capabilities of Series 103, 201 and 202 Bell-compatible data modems designed specifically for the end user of data communication systems are described in three 4-page brochures. Table-top and rack-mounted versions are illustrated with photos and are described in terms of operating speeds, line requirements, modes of operation, options and provisions for performing remote and self-test op erations. Summary tables are provided. Intertel, Inc., Burlington, Mass.

#### NEW LITERATURE



#### **Polypropylene** capacitors

A line of 100-V flat-pack, axial and radial-lead metalized polypropylene capacitors, offering nearly 100 capacitance values, is described in a six-page, two-color brochure. Engineered Components Co., Gardena, Calif.

CIRCLE NO. 353

#### ICs and discretes

A 16-page catalog describes a line of p-channel MOS and JFET multiple channel switches, MOS-FET analog drivers and FET switches and amplifiers. Also described are linear, digital and CMOS ICs plus custom LSI capabilities. Siliconix, Inc., Santa Clara, Calif.

#### CIRCLE NO. 375

#### Cathode-ray tube phosphors

A brochure describes many different phosphors which can be supplied in cathode-ray tubes. The 32-page publication helps buyers select a CRT with the optimum phosphor to meet any of a wide variety of application requirements. Spectral and persistence characteristics and typical applications are given for over 50 standard and special phosphors. A brief explanation of the use of phosphors in CRT screens and glossaries of terms and symbols are included. Westinghouse Electric Corp., Pittsburgh, Pa.

CIRCLE NO. 355

#### **Proximity switches**

An eight-page booklet lists the prime features of the Bulletin 870 switch, explains the theory of operation and range of applications. Also included is a description of the unit and its optional configurations. Drawings show approximate dimensions and shipping weight. Allen-Bradley Co., Milwaukee, Wis.

CIRCLE NO. 356

#### Counters and controls

Precision counters and counter systems are described in a 36-page catalog. A comprehensive section of technical information and application tips is included. Product sections are presented in three major categories: totalizers, counters for various control functions and customized counter assemblies. Hecon Corp., Eatontown, N.J.

CIRCLE NO. 357

#### Permanent magnets

Complete mechanical specifications and holding forces on its standard permanent magnets are contained in a catalog. The 16-page publication includes 31 sizes, many in cast Alnico 8 and 9 and sintered Alnico 8, as well as information on all types of Alnico, Indox and Cunife magnets. Dimensions, shapes and weights are presented for all magnets, plus application descriptions. General information on magnetic properties magnetization and tolerances is included. Indiana General, Magnet Products, Valparaiso, Ind.

CIRCLE NO. 358

#### Environmental maps

An illustrated pamphlet describes the techniques used in generating maps from remote sensor data from spacecraft (Apollo, etc.,). The booklet describes how the Model 55C reflecting projector simplifies and speeds up the job of reducing data to usable form in required scale. Described also is an analysis of the application for mapping coastal zones of the U.S. for environmental studies. Map-O-Graph Div., Art-O-Graph, Inc., Minneapolis, Minn,

CIRCLE NO. 359

#### **RCA ICs**

The SSD-200A six-volume, 3400page set of 1973 Databooks include quick selection guides and charts; cross-reference indexes and subject indexes to data and application notes in all volumes. The entire set may be ordered for \$12 or volumes may be ordered individually at the following prices: SSD-201A-Linear Integrated Circuits and MOS Devices (Technical Data): \$2.50; SSD-202A-Linear Integrated Circuits and MOS Devices (Application Notes): \$1.50; SSD-203A-COS/MOS Digital Integrated Circuits: \$2: SSD-204A-Power Transistors and Power Hybrid Circuits: \$2; SSD-205A-RF Power Devices: \$2; SSD-206A-Thyristors, Rectifiers and Diacs: \$2. RCA Solid State Div., P.O. Box 3200, Somerville, N.J. 08876.

#### **Tool handbook**

Catalog 572, "Tools for Electronic Assembly and Precision Mechanics," includes a glossary of terms and sections on engineering drafting supplies and electronic chemicals. A tool kit section features kits for field engineers, service engineers, technicians and hobbyists. Jensen Tools and Alloys, Phoenix, Ariz.


CIRCLE NO. 360

#### **EIA standards**


"Minimum Standards for Land Mobile Communication FM or PM Receivers, 25 to 470 MHz," details definitions and measurement of characteristics of mobile receivers in fixed or vehicular installations and costs \$5.25. "Racks, Panels and Associated Equipment (Revision of RS-310)" covers critical dimensions ensuring compatibility between racks, panels and the equipment. It is priced at \$2.50. "Liquid Rosin Fluxes" characterizes rosin fluxes and provides test methods. It is available at \$1.30. "Reel Packaging of Components with Axial Leads" covers body and lead-tape reel packaging requirements for components and is priced at \$1.20. Electronic Industries Association, 2001 Eye St., N.W., Washington, D.C. 20006.

ELECTRONIC DESIGN 4, February 15, 1973


# A/D Converters for many needs



HIGHEST SPEED IN THEIR CLASS. ADC:900 Series. 2 Microseconds for 12 bits, 1 Microsecond for 10 bits, 800 Nanoseconds for 8 bits. Accuracy within ±0.025% of full range. (ADC912). All units utilize the technique of voltage-switching successive-approximation to provide fast, accurate conversion with excellent repeatability, linearity, and monotonicity. All units are systemready, plug-in, repairable modules incorporating all of the functions necessary to perform conversions except for power supplies. No external voltage sources, amplifiers, or trimming potentiometers are required. Many options, modifications for special applications.



**EXCEPTIONAL SPEED/PERFORMANCE RATIO. ADC800** Series. 10 Microseconds for 14 bits, 4 Microseconds for 12 bits, 3 Microseconds for 10 bits, 2 Microseconds for 8 bits. Accuracy within  $\pm 0.01\%$  of full range. (ADC814). All units are system-ready, plug-in, repairable modules incorporating all functions necessary to perform conversions except for power supplies. Accuracy and temperature coefficient specifications include errors due to analog switches, internal reference voltage generator, comparator offset, gain error, non-linearity, calibration resolution, resistor network tracking, quantizing error, and power supply variations within  $\pm 5\%$  tolerance. Accuracy – including all error sources – is within  $\pm 0.01\%$  of full range in the ADC814. Many options, modifications for special applications.



GOOD SPEED AND STABILITY. ADC700 Series. 6.5 Microseconds for 12 bits, 3.5 Microseconds for 8 bits. Up to 0.025% full range accuracy and ±10 ppm/°C stability. Voltage switching attains high conversion speed without sacrificing accuracy. Series includes six repairable models. Many options, modifications for special applications. If it's stability, accuracy, speed, or all-around quality performance you need in Data Conversion, contact Phoenix Data *now*!



3384 W Osborn Rd Phoenix, Arizona 85017 Ph. (602) 278-8528. TWX 910-951-1364

#### NEW LITERATURE

#### **Customized panel meters**

Standard panel meters and accessories plus a customized panelmeter service are featured in a 28, page catalog. User net prices are provided. Complete electrical specifications and dimensional drawings of the panel instruments and their mountings are given along with basic characteristics and tolerances. Sales representative organizations and service centers are listed. Triplett Corp., Bluffton, Ohio.

CIRCLE NO. 361

#### Solid-state contactors

What is claimed to be the industry's first standard line of highpower solid-state contactors (SSCs) is described in a bulletin. The devices, available in ratings from 20 to 200 A for 120, 240 and 480 V operation, are provided in single-pole and two-pole configurations. The literature contains three circuit diagrams for typical applications, outline drawings and selection tables, as well as performance curves. General specifications and a photograph are provided. International Rectifier Corp., Crydom Controls Div., El Segundo, Calif.

CIRCLE NO. 362

#### Debugging

"Debugging Microprogrammed Systems," a four-page leaflet, tells how flaws can be removed from computer memories. The leaflet describes how to check out a complex microprogrammed system with 1024 words of microcode in less than one week. Signetics Memory Systems, Sunnyvale, Calif.

CIRCLE NO. 363

#### Backplane test system

A 12-page illustrated brochure describes the N151 computer-operated backplane test system. The N151 is a self-programming system that requires only a two-cable connection to the backplane under test, even with backplanes containing many thousands of points. The brochure includes a system description plus sections on fixturing, error diagnostics and applications. Teradyne, Inc., Boston, Mass.

CIRCLE NO. 364

#### Solid-state switches

The design and application of a series of solid-state switches are described in a two-color, six-page brochure. The brochure details theory of operation, the standard and custom designs available and switch configurations. It is illustrated with photos and diagrams and includes typical circuits and specifications. Magic Dot, Inc., Minneapolis, Minn.

CIRCLE NO. 365

#### Relays

Dimensioned drawings, specifications and ordering data on hundreds of the company's products are shown in a 20-page catalog. The catalog is divided into four easy-to-use sections: relays, steppers, solenoids and solid-state controls. Guardian Electric Manufacturing Co., Chicago, Ill.

CIRCLE NO. 366

#### **Pushbutton switches**

Illuminated pushbutton switches, indicators and annunciators are described in a 58-page catalog. Detailed information on all of the firm's products, plus helpful sections on problems of over-specification, line switching, low-level (dry) circuits, U.L. recognition and lens color are provided. Marco-Oak, Anaheim, Calif.

CIRCLE NO. 367

#### Variable transformers

A variable transformer guide is complete with specifications on 70 different models. This eight-page brochure illustrates voltage-control devices designed for inputs of 40 V, 120 V and 240 V, 50/60 Hz, with corresponding output voltages, and ratings from 0.8 A to 50 A. Staco, Inc., Dayton, Ohio.

CIRCLE NO. 368

#### Relays

Over 740 stock relays for custom applications are described in a 32page, two-color catalog. Included are photos, dimensional drawings, specifications, prices and ordering information. Magnecraft Electric Co., Chicago, Ill.



National Semiconductor Corp., 2900 Semiconductor Drive, Santa Clara, Calif., has expanded its CMOS line with the release of ten 54C/74C logic devices. The devices are functionally equivalent to and pin-and-power supply compatible with standard and low-power 54/74 series TTL. All 54C/74C types operate from 3 to 15-V power supplies, have a power dissipation of 10 nW typical and typical noise immunity of 0.45 Vcc. The CMOS devices have a guaranteed noise margin specification of 1 V over the complete power-supply range.

INQUIRE DIRECT

Signetics, 811 E. Arques Ave., Sunnyvale, Calif. 94086, has developed a program called SUPR DIP, which it claims substantially upgrades the quality and reliability of ICs encapsulated in silicone plastic.

INQUIRE DIRECT

The problem-solving computer language—BASIC—is now available from Datacraft Corp. Because it is re-entrant, BASIC is particularly suited for real-time and time-sharing applications and is supported by the company's disc monitor system. BASIC requires one or more terminal devices, such as a CRT or keyboard printers. The price is \$500.

CIRCLE NO. 370

The Digital Products Div. of Fairchild Camera & Instrument Corp. has added 12 devices to its line of Schottky TTL ICs. The units include five gates, four J-K flip-flops and three MSI functions. The MSI devices include the 93S05 variable modulo counter, the 93S41 arithmetic logic unit and the 93S42 carry-lookahead device for use with the ALU.

CIRCLE NO. 371

Motorola's Semiconductor Products Div. has announced two advances in its CMOS line-the introduction of plastic-packaged devices and the addition of nine CMOS devices; three available in ceramic packages and six available in both ceramic and plastic. The plastic-packaged devices have the same electrical specifications as the standard ceramic series and are specified to operate over the extended commercial temperature range of -40 to +85 C. The plastic devices are priced 10% or more lower than the ceramics.

CIRCLE NO. 372

#### **Price reductions**

An across-the-board reduction of 5% on D-116 mainframes and memories has been announced by Digital Computer Controls, Inc. A D-116 central processor with 4-k of core memory, DMA, programmer console, power supply, external I/O connector and slots for five additional subassemblies has been reduced to \$3800 from \$4000. CIRCLE NO. 373

Dialight Corp. has announced the addition of gallium arsenide phosphide LED readouts to its 730 series. The readouts are available in a character height of 0.625 inch which the company claims is the largest seven-segmented LED character in the industry. The new models are priced 20% lower than the previous devices—the GaAsP Model 730-1003 readout; \$4.95 each (1000-up) vs GaP Model 730-0003; \$5.80 each (1000up).

CIRCLE NO. 374

Zeltex, Inc., has announced lowcost modular power supplies which offer direct electrical replacement for the ZM and ZP series. Model Z15AT100DP, a dual-output supply offering precision regulation of  $\pm 15$  V at 100 mA, is priced at \$37, substantially less than the price of the ZM-15100 which is listed at \$49.

CIRCLE NO. 376



Annual and interim reports can provide much more than financial-position information. They often include the first public disclosure of new products, new techniques and new directions of our vendors and customers. Further, they often contain superb analyses of segments of industry that a company serves.

Selected companies with recent reports are listed here with their main electronic products or services. For a copy, circle the indicated number.

Thermo Electron Corp. Air monitoring instruments, pollution control systems, medical electronics and organic Rankine engine.

CIRCLE NO. 377

The Aerospace Corp. Nonprofit aerospace consultants.

CIRCLE NO. 378

**Pertec Corp.** Digital magnetic tape transports, key-to-tape dataentry systems, COM systems, disc drives and impact printers.

CIRCLE NO. 379

**Odec, Inc.** Impact line printers, sonar performance monitoring systems and digital phasemeter.

CIRCLE NO. 380

Analogic Corp. Instruments, function modules and subsystems.

CIRCLE NO. 381

**Polarad Electronics Corp.** Microwave instruments, spectrum analyzers, avionics, pocket calculators, Loran receivers and components.


CIRCLE NO. 382

Adams-Russell. CATV and TV, components, avionics, communications, microwave assemblies, packaging, signal processing and analysis.

# Design Data from Manufacturers | Electronic Design

Advertisements of booklets, brochures, catalogs and data sheets. To order use Reader-Service Card. (Advertisement)

### Free Monograph on Real-Time Data Processing Techniques



A new publication by Federal Scientific, originators of the Ubiquitous® Spectrum Analyzer, covers general and specific signal processing techniques and theoretical constraints.

- · Random data processing and statistical certainty of Power Spectral Density Estimates
- · Constraints in frequency analysis due to bandwidth, sampling and signal length
- Time domain weighting, with charts of theoretical performance using different weighting functions
- Theory of operation of time-compression analyzers
- Cross-property analysis and application in determing . transmission and transfer functions by correlation and cross-power spectral density .

Processing of Transient data

CIRCLE NO. 171

### Federal Scientific Corporation 615 West 131st Street, New York, N. Y. 10027

(212) 286-4400

### EXTRUDED HEAT SINKS WALL CHART



Now available is a short form catalog that opens into a convenient wall chart featuring 107 popular standard models of TORtm aluminum heat sink extrusions. Accompanying a drawing of each model is the size of the dissipating surface, thermal resistance and weight. Also included are the various standard hole patterns, stud clearance hole options and extrusion tolerances. The introduction of Models 1722A and 1722B Forced Convection Heat Sinks is featured in the catalog. Incorporating new ideas in heat sink design, units are half the size and weight of conventional units at a 20% to 40% cost reduction. CIRCLE NO. 172

#### **Heat Sink Division** PRECISION DIPBRAZE TOR, INC. 14715 Arminta Street Van Nuys, California 91402 (213) 786-6524

### Practical Instrumentation Transducers



A thorough, authoritative information source on transducer selection and use. This well-planned guide by Frank J. Oliver covers virtually every known device for industrial or aerospace application. Stressing topics neglected elsewhere, it clarifies such areas as interference problems in hard-wire telemetry systems, and transducers as feedback devices in servo systems. Hundreds of diagrams, charts, and tables included. 352 pp., 7-1/8 x 9-3/4, illus., cloth, \$20.00. Circle the reader-service number for 15-day examination copies.

Hayden Book Company, Inc. **50 Essex Street** Rochelle Park, N.J. 07662

CIRCLE NO. 173

ELECTRONIC DESIGN'S function is:

To aid progress in the electronics manufacturing industry by promoting good design.

To give the electronic design engineer concepts and ideas that make his job easier and more productive.

To provide a central source of timely electronics information.

To promote communication among members of the electronics engineering community.

Want a subscription? ELECTRONIC DE-SIGN is sent free to qualified engineers and engineering managers doing design work, supervising design or setting standards in the United States and Western Europe. For a free subscription, use the application form bound in the magazine. If none is included, write to us direct for an application form.

If you do not qualify, you may take out a paid subscription for \$30 a year in the U.S.A., \$40 a year elsewhere. Single copies are \$1.50 each.

If you change your address, send us an old mailing label and your new address; there is generally a postcard for this bound in the magazine. You will have to requalify to continue receiving ELECTRONIC DESIGN free.

The accuracy policy of ELECTRONIC DESIGN is:

To make diligent efforts to ensure the accuracy of editorial matter.

To publish prompt corrections whenever inaccuracies are brought to our attention. Corrections appear in "Across the Desk."

To encourage our readers as responsible members of our business community to report to us misleading or fraudulent advertising.

 To refuse any advertisement deemed to be misleading or fraudulent.

Microfilm copies are available of complete volumes of ELECTRONIC DE-SIGN at \$19.00 per volume, beginning with Volume 9, 1961. Work is now in process to complete the microfilm edition of Volumes 1-8. Reprints of individual articles may be obtained for \$2.00 each, prepaid (\$.50 for each additional copy of the same article) no matter how long the article. For further details and to place orders, contact the Customer Services Department, University Microfilms, 300 North Zeeb Road, Ann Arbor, Michigan 48106 telephone (313) 761-4700.

Want to contact us? If you have any comments or wish to submit a manuscript or article outline, address your correspondence to:

> Editor ELECTRONIC DESIGN 50 Essex Street Rochelle Park, N.J. 07662

### advertiser's index

Advertiser	Page
AMP, Incorporated Acopian Corporation Adams & Westlake Company, The. Airpax Electronics, Controls	44, 45 126 94
Division Alco Electronic Products, Inc Allen-Bradley Co. American Electronic Laboratories,	145
American Lava Corporation	71
Division Analog Devices, Inc. Ansley Electronics Corp.	
Arnold Magnetics Corp Astro-Med, A Division of	149
Atlan-Tol Industries Inc	137
Beckman Instruments, Inc., Helipot Division Bendix Corporation, The,	8, 9
Computer Graphics Bird Electronic Corporation	95
Bulova Frequency Control Product Burndy Corporation	s 96 81
Cambridge Thermionic Corporation	n130

Capitol Machine & Switch Co., The114
CELCO (Constantine Engineering
Laboratories Co.)
Centralab, the Electronics Division
of Globe-Union, Inc
Chicago Dynamics Industries, Inc132
Clare & Co., C. P109
Computer Automation, Inc 23
Constantine Engineering Labs. Co.
(CELCO)
Coto Coil Company, Inc
Crydom Controls, Division of
International Rectifier106
Cutler-Hammer 41

Delco Electronics	, Division of
General Motor	Corporation

General Motors	Corporation 4, 5
Delta Products, Ir	ic
<b>Dialight</b> Corporat	ion
Duncan Electroni	cs

ECC Corporation
EECO 125
Elco Corporation 11
Electrodata Concepts
Electronics & Control Engineers
Book Club
Electronic Design 8
Electronic Measurements
Electronic Processors Incorporated131
Elmwood Sensors, Inc
Engineered Components Co
Exar Integrated Systems 1

Federa	al Scie	entific	Cor	ooration	146
Fluke	Mfg.	Co.,	Inc.,	John	17

GTE Automatic Electric
Hansen Mfg. Co., Inc.127Harris Semiconductor, A Divisionof Harris Intertype Corporation 79Hayden Book Company,12, 13, 146, 149Heath Schlumberger Scientific119Hewlett-Packard2, 16, 38, 39, 52,53, 97, 121130Houston Instrument22
ILC Data Devices Inc.       10         Iomec, Inc.       123         ITT Semiconductors, A Division of       1         International Telephone and       1         Telegraph Corporation       85         Industrial Electronic Engineers, Inc124       1         Information Handling Services20, 21       99         Instrument Specialties Company, Inc. 90       90         Intech, Incorporated       108         Integrated Controls, Inc.       147         Integrated Microsystems, Inc.       74         International Rectifier       88
Johanson Manufacturing Corp149
Lambda Electronics CorpCover II Litronix, Inc. 42 Litton Industries, Advanced Circuitry 115 Litton Industries, Triad

Advertiser

3M Company ..... 64 MF Electronics Corp. 134 Magic Dot, Inc. 98 Magnecraft Electric Company. 152 Dept. .. ......111 Motorola Semiconductor Products, 

Distributor Division ......101

Corp. North Atlantic Industries, Inc...... 89

#### Advertiser

Page

# Page Paktron Division, Illinois Tool Paktron Division, Illinois Tool Works, Inc. 31 Phoenix Data, Inc. 142 Piezo Technology, Inc. 100 Potter & Brumfield Division of 100 AMF Incorporated 59 Power/Mate Corp. 6, 149 Precision Dipbraze Tor, Inc. 146 Printact Relay Division 98

RCA Solid State DivisionCover IV
RFL Industries, Inc
Radio Switch Corporation
Reynolds Securities, Inc
Rogan Brothers, Inc
Rogers Corporation145

S. D. S. A
SEG Electronics Corporation
Semiconductor Circuits, Inc
Semi-Films Technology Corp149
Servo-Tek Products Company118
Shigoto Industries, Inc
Signetics Corporation
Siliconix Incorporated32 A-1, 32 A-16
Simpson Electric Company
Sprague Electric Company 15
Stackpole Carbon Company141
Summit Engineering Corporation136

TRW Semiconductors, an Electronic
Component Division of TRW, Inc
TRW, Inc105
TRW UTC Transformers an
Operation of TRW Electronic Components
Components
1 ektronix, Inc 49
Teledyne Crystalonics
Teledvne Philbrick 80
Teletype Corporation
Tempil Division of Big Three
Industrial Gas and Equipment
Co
Co. 145 Tenney Engineering, Inc. 112
Texas Instruments Incorporated
Tohoku Metal Industries Ltd147
Triplett Corporation 75
TL C C II C II
U. S. Capacitor Corporation
Unimax Switch Corporation125, 127
USEC, A Subsidiary of Electronic Associates Inc
Electronic Associates Inc
United Systems Corporation
Unitrode Corporation 83
Vari-L Company, Inc
van-L Company, Inc
Watking Johnson 120
Watkins-Johnson
Windiamman Omiaas
Windjammer Cruises
woven Electronics
Yuasa Battery Co. Ltd

148

# product index

**Information Retrieval Service.** New Products, Evaluation Samples (ES), Design Aids (DA), Application Notes (AN), and New Literature (NL) in this issue are listed here with page and Information Retrieval numbers. Reader requests will be promptly processed by computer and mailed to the manufacturer within three days.

Category	Page	IRN
Components blower, heat and cool capacitors, polypropy-	124	302
lene (NL) contactors (NL) display inertia switch motor control motors, gear motors, synchronous phase measurements	140 142 110 122 120 120 125	353 362 283 300 297 298 303
(AN) proximity switches (NL) relays (NL) relays (NL) relays, high surge resistors, DIP networks resistors, film sensors, card/tape (NL) solid-state switches (NL) switches, keyboard (NL) switches, pushbutton	136 140 142 142 120 124 122 140 142 138	339 356 369 296 301 299 354 365 348
(NL) tools, assembly (NL) transducer, position transformers (NL)	142 140 125 142	367 360 304 368
Data Processing adaptor, ASCII calculator, BASIC cathode-ray tube phos-	118 114	295 288
data modems (NL) debugging (NL) disc drive (NL) graphic display system	140 138 142 138	355 352 363 344
(NL) graphics, computer maps, environmental	137 114	340 289
(NL) modem, digital data multiplexer, 1/O printer, line pROM, erasable RAM sequential control (AN) time-share terminal	140 116 114 116 114 91 136	357 293 291 292 290 254 335
(NL) test panel, data	137 118	341 294
ICs & Semiconductors chip set Darlington transistors decade counter driver/receiver ICs encoder Gunn source ICs and discretes logic array MOV varistor multiplier power transistors	91 96 91 92 96 130 140 92 98 92 91	253 263 250 255 261 326 375 258 266 257 251

Category	Page	IRN
power transistors RAM receiver/transmitter rectifier	98 91 91 96	265 254 252 262
semiconductors (NL) sense amps switch, current live-bit voltage regulator	138 94 94 92	351 260 259 264
Instrumentation analyzer backplane test system	106	277
(NL) DMM DPM digital voltmeter (NL) distortion meter frequency counters frequency counters function generator IC tester instrument buyers guide	142 104 100 138 102 104 106 101 101	364 273 267 342 272 274 276 269 270
(NL) op amp oscilloscope oscilloscope panel meters (NL) phase measurements	138 120 102 104 142	343 327 271 275 361
(AN) potentiometers, portable	136	339
(NL) recorder	138 101	345 268
Microwaves & Lasers amplifier gun system Gunn oscillator Gunn source laser line phase shifter power splitter termination connector VCO	133 134 133 130 133 135 130 134 135	330 332 328 326 329 334 325 331 333
Modules & Subassembli amplifier, operational	ies 108	279
counters and controls (NL) display display DPM filter meter multiplier op amp op amp panel meters (NL) power splitter power supplies pROM, erasable ribbon indicator solid-state switches	140 108 110 100 108 112 108 112 120 142 130 108 114 110	357 278 283 267 280 286 281 287 327 361 325 282 290 284
(NL)	142	365

Category	Page	IRN
VCO 3-D display	135 112	333 285
Packaging & Materials		
adhesive	128	321
card guides (NL)	138	350
cooling-air amplifier	128	320
cure behavior elastomers	136 128	338 323
encapsulants, LED	128	323
jack panels	126	307
laminate	126	305
magnets, permanent		
(NL)	.140	358
packages, microelectron (NL)		347
polyester resins (NL)	138 138	345
semiconductor heat	150	343
sinks (NL)	138	349
silicone rubber	127	309
sockets, DIP	128	322
sockets, IC test	126	306
thick film conductor wire, instrument	127 127	310 308
wire, instrument	12/	300


#### new literature

non monoron o		
backplane test system capacitors, polypropy-	142	364
lene	140	353
card guides	138	350
cathode-ray tube phos-		
phors	140	355
contactors	142	362
data modems	138	352
debugging	142	363
digital voltmeter	138	342
disc drive	138	344
graphic display system	137	340
maps, environmental	140	357
proximity switches	140	356
relays	142	366
relays	142	369
semiconductors	138	351
sensors, card/tape	140	354
solid-state switches	142	365
switches, keyboard	138	348
switches, pushbutton	142	367
time-share terminal	137	341
tools, assembly	140	360
transformers	142	368

### application notes

C	ure behavior	136	338
C	liodes	136	337
p	phase measurements	136	339
S	crap recycling	136	336
S	equential control	136	335

#### THE MOST COMPLETE LINE OF



**DUAL-INLINE-PACKAGED REED RELAYS** 




Magnecraft is proud to announce its new DIP (dualinline-package) line of 8 and 14-pin reed relays. These new relays are designed not only to be compatible with the standard packaging developed for integrated circuits, but to offer Magnecraft quality at a low cost. This unique design gives further savings by offering the user the optimum in automated insertion and other economical installation techniques associated with printed circuit applications.

These fantastic new epoxy molded reed relays are ideal for use in circuits where high density packaging is essential. The 5VDC IC compatible versions of these relays will operate directly from TTL or DTL circuits.

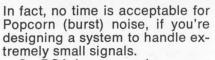
Other standard coil voltages are available from stock in 6, 12, and 24VDC as well as contact configurations in 1 form A, 2 form A, 1 form B, and 1 form C. Most versions are also offered with a choice of an internal clamping diode.

5575 NORTH LYNCH AVENUE + CHICAGO, ILLINOIS 60630 + 312 + 282-5500 + TWX 910 221 5221



This 12-page catalog offers the most complete listing of DIP reed relays in the entire industry. Including four all new position-free mercury wetted types; plus eighteen others. Specifications, dimensions, prices, and all other pertinent data necessary to specify is given.

# This is no time for popcorn noise...



So RCA is announcing a new micropower, low noise operational amplifier. It's a designer's dream.

Our unique process gives you a monolithic silicon op amp that not only exhibits low burst noise but operates from a single 1.5-volt cell with a power consumption of 1.5 microwatts.

How low is the noise? Every CA6078AT op amp that leaves RCA must operate with equivalent

input burst noise less than 20uV (peak) at  $R_s=200,000$  ohms.

That's not all, the CA6078AT features output short-circuit protection through built-in output resistors, input voltage range  $(\pm 15V \text{ max. for } \pm 15V \text{ supply})$ wide dif-mode range  $(\pm 6V)$ , and low offset-voltage nulling capability.

So go ahead! Design the CA6078AT into your system...and relax. Because you can be certain that with the new RCA micropower op amp, no time is acceptable for popcorn (burst) noise.

Want more data on the

CA6078AT or CA3078AT (the low cost version of the CA6078AT for less critical applications) or the CA6741T, RCA's low-burstnoise 741? See your RCA Representative or Distributor and ask for Technical Bulletins, File No. 530 and 592 and Application Note ICAN-6732. Or write RCA Solid State, Box 3200, Somerville, N.J. 08876. Phone (201) 722-3200.

